

ADOPTED CAPITAL IMPROVEMENT BUDGET

FY 2017-2018

ADOPTED CAPITAL IMPROVEMENT PROGRAM

FY 2018-2023

City of Salinas 200 Lincoln Ave Salinas CA 93901





DATE: June 20, 2017

TO: Mayor and City Council

FROM: Ray E. Corpuz, Jr., City Manager

SUBJECT: CAPITAL IMPROVEMENT BUDGET (FISCAL YEAR 2017-18) AND PROGRAM (FISCAL YEARS 2018-23)

The Capital Improvement Budget (FY 2017-18) and Program (FY 2018-23) for the City of Salinas details the capital investments required by the community to maintain and enhance our residents' quality of life. Given the significant costs associated with capital investments, the CIP is a multi-year document. The CIP is updated annually with comprehensive revisions occurring every two years. Comprehensive revisions to the CIP that included the identification of several new projects were made this year for FY 2017-18 through FY 2022-2023.

Guided by the City of Salinas' strategic plan and General Plan, this CIP continues targeted investments to maintain, rehabilitate, and rejuvenate a wide array of public infrastructure to improve system reliability, enhance recreational experiences, advance public safety, and in general ensure that Salinas remains well positioned for further economic growth and opportunity. This is complemented with the vision of new police and library facilities that will contribute to enhance life for Salinas' residents.

During FY 16-17, the total Capital improvement Project budget was over \$80.6 million. Of this amount, an estimated \$24 million will be actually spent while the difference will carry over to the following fiscal year.

After the passage of Measure G proposition and following the city's taxpayer priorities, the Council approved an additional \$10.8 million in FY 2016-17 to the already approved \$18.4 during the first year, in different capital improvement projects that included improvements to current buildings, planning and construction of a new police facility and equipment acquisition and replacement. The Council has therefore committed a total of \$29.2 million in just two fiscal years since the Measure G approval by Salinas' residents.

Among the completed list of projects in FY 2016-17, we find the City Web Page redesigned; Rotunda and City Hall Improvements; Network Equipment Upgrades; New Telephone System Upgrade; Airport electrical Upgrades; Equipment Replacement at the Harden Ranch Playground; Natividad Creek Park Skate/BMX Track. Staff continued with those projects that require annual investments like the Street Tree Planting, the Annual Street Repair and Rehabilitation, Storm Water (NPDES), Economic Development efforts like the FORBES Initiative, and Police and Fire Vehicle Replacement. This level of investment was accomplished because of residents' self-imposed sales and transaction taxes (Measure V and Measure G), coupled with aggressive grant writing efforts, federal assistance and well-planned distribution of restricted funds. These accomplishments are important to note, because they provided the City with the opportunity to

create a more beautiful place to live, work and play, as well as, an attractive environment that is conducive to retaining and attracting new businesses. A sense of pride continues to develop in the city as we begin to place more of an emphasis on the esthetic, as well as the internal infrastructure of the city.

The City of Salinas defines a CIP as having; 1) a capital asset with a desired minimum dollar amount of \$5,000; and 2) an estimated useful life of three years or more. Capital assets include land, building, land and building improvements, equipment and infrastructure assets (e.g. streets, sidewalks, traffic signals, and similar items). The proposed CIP includes equipment leases, building leases, and costs associated with maintenance of capital assets that extends the useful life of those assets. Although staff has made every attempt to adhere to the definition of a CIP, there are some items included that do not meet the definition, due to their uniqueness, such as special funding, timing and multi-year nature.

The proposed CIP budget is addressing many of its immediate needs by using over \$10.1 million during FY 2017-18 of the newly approved Measure G funds and over \$41.9 million for the remaining planned five years. In order to meet the City's needs, it is imperative that the City continues to plan and strategize how it will allocate limited financial resources for capital project. The Capital Improvement Program should not be confused with the Capital Improvement Budget. The capital improvement budget represents the first year of the CIP and is adopted by the City Council. The capital improvement budget authorizes specific projects and appropriates specific funding for those projects. Projects and financing sources listed in the CIP for years other than year one (commonly called "out years") are not authorized until the annual budget for those years is adopted by the City Council. The "out years" serve only as a guide for future planning and are subject to further review and modification in subsequent years by the City Council.

Annually, the City council adopts a six-year CIP to provide a standard by which to:

- Prioritize the increased needs of the City;
- Match as appropriate, available funding to the various needs;
- Plan to meet the City's capital needs over an extended period of time, as funding becomes available; and
- Establish a strategy to secure funding for priority projects.

The CIP is organized by departments/operating divisions inclusive of the following:

- Letter of Transmittal;
- CIP Summary by Department, including a capital projects index;
- CIP Summary by Fund; and
- CIP Sections by Department, including a detailed budget for each capital project.

Potential investments of \$320,872,340 are identified for the six (6) year period from July 1, 2017 to June 30, 2023. The required investments range from deferred maintenance needs of existing facilities (Sherwood Tennis Center and fire stations renovations and repairs) to the construction of long overdue new and expanded facilities (new police facility and El Gabilan Library) necessary to continue providing basic services to the residents of Salinas. Each of the six (6) years in the CIP lists critical investments. The FY 2017-18 proposed CIP Budget is balanced to forecasted revenues and therefore the funding for the projects is guaranteed.

City Council Goals and Objectives

On January 24, 2017, the City Council reviewed and updated the Strategic Plan with Goals and Objectives for the 2016-2019 time period. These goals and objectives were the result of a strategic planning session held and approved in 2016. Each department has aligned the specific tasks they plan to accomplish during the period to support and accomplish the City Council goals and objectives. These tasks are listed in each department's summary section of the budget. The City Council's strategic goals and objectives are listed below:

Economic Diversity and Prosperity

- Complete the Economic Development Element and Coordinate with major economic development initiatives
- Alisal Vibrancy Plan
- AgTech Ecosystem Development
- Alisal Marketplace
- Revitalize Chinatown
- Entitle and Develop the Future Growth Area (FGA)
- Enhance Permit Center Operations

Safe, Livable Community

- Recruit, hire and retain Public Safety Officers
- Re-establish State and Federal Partnerships to fight crime in the City of Salinas
- Update Technology in Public Safety
- Prepare and present to the public a Community Policing Plan that includes support and involvement of neighborhoods
- Improve Code Enforcement in the City

Effective, Sustainable Government

- Review the format, structure, purpose and processes of existing Boards, Commissions and the City Council
- Review, Update, and Support Human Resources Excellence
- Inventory and determine cost effectiveness of outside consultants
- Enhance Community input and participation

Well-planned City and excellent infrastructure

- Increase the rate of planned infrastructure improvements (sidewalks, including Laurel Extension sidewalk)
- Design and Seek Funding for the Laurel Extension Sidewalk
- Improve Fire Department Facilities and Equipment
- Design/Build Police Department Building
- Housing Element
- Engage Deep Water Desalination
- Begin Installation of Dark Fiber

• General Plan Update

Quality of Life

- Explore Carr Lake opportunities
- El Gabilan Library Expansion
- Conduct Needs Assessment and develop an Open Space Master Plan
- Upgrade community and recreational centers
- Continue collaboration with the County and social service providers to address the needs of the homeless

All of the projects in the CIP fulfill one or more of the five strategic goals. Included in the CIP are projects that specifically address certain objectives include funding and planning for the General Plan Update, Economic Development Element, Alisal Market Place, Chinatown Revitalization, new public safety center, technology upgrades, and the El Gabilan Library Expansion.

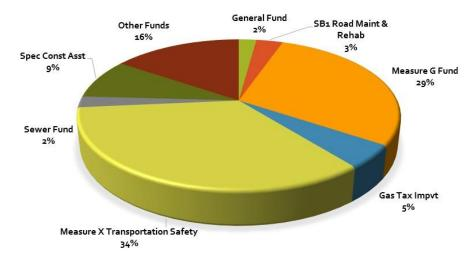
Fiscal Year 2017-18

Funding Sources	FY 17-18	FY 18-19		FY 19-20		FY 20-21		FY 21-22		FY 22-23		Total	
General Fund	\$ 739,337	\$	525,000	\$	400,000	\$	370,000	\$	570,000	\$	570,000	\$	3,174,337
Measure V	140,000		1,180,000										1,320,000
Measure G	10,145,493		9,159,990		8,499,190		7,006,490		7,348,990		9,953,990		52,114,143
Other Funds	23,881,300		141,183,910		42,238,220		24,349,610		13,780,910		18,829,910		264,263,860
Total	\$ 34,906,130	\$	152,048,900	\$	51,137,410	\$	31,726,100	\$	21,699,900	\$	29,353,900	\$	320,872,340

The FY 2017-18 Capital Improvement Budget is \$34,906,130 (an increase of 43.8% over the previous year's Budget due mostly to the higher investment in Road and Street maintenance resulting of the passing of Measure X (TAMC) and the approval of SB1 coupled with steady investing funded by Measure G funds). The General Fund portion of the budget total is \$739,337, including required payments for building leases, Chinatown rebound update study, fire hydrants repairs, fire safety gear replacement, public safety radio communication system replacement, copier rental program, Salinas Valley Sector based Intermediary Partnerships and Alisal Vibrancy Plan study. The City must comply with two federal mandates that require annual investment from the General Fund. One of this mandates requires an upgrade of the public safety radio system funded in FY 2017-18 for \$105,200 per year. This mandate will fulfilled in 2017-18. The other mandate requires the monitoring of storm water discharge (NPDES) with an annual cost of \$135,000 that is in addition to the \$1.1 million included in the operating budget. This mandate is met this fiscal year with funding from Measure G. The City will need to spend the same about every year in the future. The only projects funded by Measure V are \$90,000 for computer upgrades at the Libraries and a \$50,000 investment in a City Urbanization History project. Continuing with previous practice, in October of this year a list of proposed projects will be presented to be funded with the one-time Measure V carryover funding from the current fiscal year.

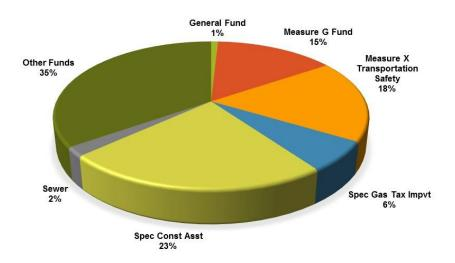
Measure G (transaction tax revenue) continues the practice of making considerable investments in capital improvement projects in this year's proposed budget. This year the total proposed projects

add up to \$10,145,493. Among the 30 proposed projects for FY 2017-18, the financing cost of a new public safety center, fire apparatus and police vehicle replacement, a third installment (\$880 thousand last fiscal year) of a new Record Management System for the Police Department, Sherwood Tennis Center Improvements, General Plan and NPDES permit and public education and a Homeless Warming Shelter program stand out as the ones requiring larger investments. The balance of the budget (\$26,047,200) is funded by development fees, gas tax, Measure X Transportation Safety and Investment, SB1 Road Maintenance and Rehabilitation, approved state and federal grants, and City enterprise funds, all of which require those revenues to be used for the specific purposes listed in the recommended CIP. For instance, the \$11,957,000 in the Measure X Transportation Safety and Investment projects may only be used for maintaining local roads and streets purposes, or the \$330,000 in TFO (Traffic Fee Ordinance) project may only be used for traffic related projects. TFO fees are paid by developers for specific projects required to mitigate the impacts of development.



Future Investments Needs

The second through sixth years of the CIP list are best described as a list of community needs without any guaranteed source of funding. For instance, FY 2018-19 through FY 2022-23 General Fund projects totals \$2,435,000, Measure V projects total \$1,180,000 and Measure G projects total \$41,968,650 Prior year's policy mandating the use of General Fund and Measure V savings for capital projects provided approximately \$2,000,000 annually. Given the current economic and fiscal condition, it will be necessary to limit any General Fund and Measure V budget savings (carry over) for capital projects that cannot be deferred. Measure G funding is now available to address many of the community needs and will be reviewed by the Measure G Committee. Furthermore, unfunded general government projects total over \$45,583,650 and will remain unfunded until a source can be confirmed or identified.



Restricted Funds

A combination of various resources are included in the recommended FY 2017-18 capital projects budget for the rehabilitation and development of infrastructure and street systems repair and improvements. Restricted funds include Enterprise Funds, Maintenance Districts Assessment, Community Development Block Grant Funds, Development Impact Fees, Local Gasoline Excise Tax, Measure X Transportation Safety and Investment, SB1 Road Maintenance and Rehabilitation and Federal Aviation Administration Grants. Examples of programs and projects funded, in whole or in part, from restricted funds include: Industrial Waste Treatment Facility Repairs, Airport Hangar/Buildings Electrical Upgrades, Sanitary Sewer Equipment and Pipes Repair/Rehab, Priority 1 Sanitary Sewer Line, Natividad Creek Slit Removal, NPDES Mapping and Monitoring, Street Sweeper acquisition, and citywide Annual Street and Sidewalk Repairs.

In November 2016, County-wide taxpayers approved Measure X representing an increase in the retail transactions and use tax of three-eighths of one percent (3/8%) over a period of thirty years for the purposes of improving safety on local roads and highways, repairing potholes, maintaining streets and roads, reducing traffic congestion, improving transportation for seniors, young people, and people with disabilities, and making walking and biking safer. Tax revenues will be allocated with 60% of funds dedicated to local road maintenance, pothole repairs and safety projects and 40% of funds dedicated to regional safety and mobility projects. The Transportation Agency for Monterey County (TAMC) and a Citizen Oversight Committee will be established in addition to requiring annual independent audits. The City's FY 2017-18 Capital Improvement Project Budget includes over \$11.9 million in qualified projects which include among others, the East Boronda Road Widening Improvements, Traffic Signal at East Laurel and Saint Edwards, Constitution Boulevard Roadway Repair, Circle Drive Pavement and several Sidewalk and Drainage Repairs. The budget shows \$63.6 of Measure X projects over the 6-year budget plan.

On March 29, 2017, Governor Brown announced a transportation funding agreement, known as SB1 Road Maintenance and Rehabilitation. This ambitious plan will provide \$5.2 billion annually to California's transportation infrastructure. The plan will be funded by several tax increases that include a 12-cent per gallon increase to the gasoline excise tax in addition; a 20-cent per gallon

increase to the diesel excise tax; An additional vehicle registration tax called "Transportation Improvement Fee" with rates based on the value of the motor vehicle effective January 1, 2018 and \$100 dollar vehicle registration fee on zero emission vehicles model 2020 and later. The City will get about \$1.1 million during fiscal year 2017-18 from this tax increases with future revenues estimated at \$3.6 million annually. The proposed CIP budget includes project #9981 Constitution Boulevard Roadway Repair as a qualifying project funded by SB1 Road Maintenance Fund.

User's Tax (Gas Tax) that represent a major funding source of capital improvement projects are modestly higher than in previous years. The Streets and Highways Code Section 2104-2107 allocations are based on the base of 18 cent per gallon rate that does not change. As a result, those allocations are more stable, although they are now declining with fuel efficiency and increasing use of alternative transportation fuels. Statewide fuel consumption (gallons) has been relatively flat in recent years. FY 2017-18 allocations from the Gas Tax Sections 2104-2107 base are estimated to increase less than one-half of one percent. Projects funded by Gas Tax funds in the proposed CIP budget add up to \$1.7 million.

Investments being proposed in FY 2017-18 under the Special Construction Assistance Fund include City bridges Rehabilitation (\$350,000), Bardin Road Safe Route to School (\$696,000), Contamination Mitigation (\$20,000), Airport Runway and Heliport Rehabilitation (\$66,875). All these projects are funded by a variety of federal and state grants.


Conclusion

The six (6) year Capital Improvement Program provides a snapshot of community needs. The CIP does not provide a guarantee that all projects will be accomplished. Funding for capital projects are subject to economic conditions effecting General Fund, Measure V and Measure G resources, developer resources, grant availability and State budget actions. The CIP should be reviewed with prioritization in mind in order to establish a strategy to secure funding for the priority projects.

The long-term service and economic development needs of the Salinas community must also be assessed from the perspective of required capital investments. The multi-year CIP provides an opportunity to do so and will continue to be a priority.


Sincerely.

Ray F. Corpuz, Jr. City Manager



Capital Improvements Projects Summary By Department

Department / Division	PrevYrs.	17-18	18-19	19-20	20-21	21-22	22-23	Total Years
General Government								
Administration Department	3,709,778	526,517	360,000	280,000	230,000	230,000	230,000	5,566,295
Community Development	4,052,000	1,017,620	1,330,700	1,422,400	1,199,200	951,700	1,261,700	11,235,320
Engineering and Transportation	33,285,813	12,455,000	58,951,100	18,896,610	15,888,300	7,928,300	2,793,300	150,198,423
Facilities Maintenance Divisio	26,646,000		8,180,000	60,000	289,200	289,200	289,200	35,753,600
Fire Department	5,001,766	1,374,000	1,287,000	955,500	327,000	337,000	11,512,000	20,794,266
Fleet Replacement & Maint	7,517,240	1,831,100	2,077,200	1,827,500	1,540,000	1,545,300	1,611,200	17,949,540
Library	1,426,473	1,540,000	4,180,000	5,140,000				12,286,473
Parks and Community Services	10,181,760	396,000	702,500	547,500	547,500	347,500	2,047,500	14,770,260
Police Department	17,180,800	5,754,093	55,536,900	5,072,000	5,082,000	5,082,000	5,082,000	98,789,793
Street Maintenance Division	12,628,800	4,009,900	7,920,000	11,121,000	3,130,000	3,130,000	3,130,000	45,069,700
Traffic Signals Division	1,668,500	530,000	3,309,300	1,267,000	380,000	380,000	380,000	7,914,800
Total	123,298,930	29,434,230	143,834,700	46,589,510	28,613,200	20,221,000	28,336,900	420,328,470
Enterprise Operations								
Airport Division	639,000	1,492,500						2,131,500
Downtown Parking Division	173,700	, - ,	245,600	76,900	152,900	78,900	77,000	805,000
Industrial Waste Division	8,004,800	754,400	1,395,600	1,500,000	•	•	•	11,654,800
NPDES Storm Drain Sewer Div	6,852,100	800,000	4,103,000	1,246,000	735,000	835,000	715,000	15,286,100
Sanitary Sewer Division	5,594,300	2,425,000	2,470,000	1,725,000	2,225,000	565,000	225,000	15,229,300
Total	21,263,900	5,471,900	8,214,200	4,547,900	3,112,900	1,478,900	1,017,000	45,106,700
Grand Total	144,562,830	34,906,130	152,048,900	51,137,410	31,726,100	21,699,900	29,353,900	465,435,170



Fund / CIP - Project Name	Department
9027 - Natividad Creek Detention Basin/Slit	
9041 - Inclusionary Housing Ordinance Update	Community Development
9042 - Farmworker Housing Study	Community Development
9045 - CEDD Vehicle Replacement	Fleet/Equipment Maintenance
9051 - Street Lights Master Plan	Engineering and Transportation
9052 - Women's Club Upgrade	Engineering and Transportation
9053 - North/East Maint Improvement District	Engineering and Transportation
9056 - Vista Nueva Subdivision Improvements	Engineering and Transportation
9058 - NPDES Permit Professional Services	NPDES Storm Drain Sewer
9060 - Playground Improvements at Parks	Engineering and Transportation
9063 - Downtown Parking Mgmt Plan	Downtown Parking
9064 - Monterey St Garage Improvements	Downtown Parking
9065 - 10/12 Soledad Street	Engineering and Transportation
9066 - Salinas St Security Camera	Downtown Parking
9068 - City Cleanup Program	Engineering and Transportation
9069 - Contamination Mitigation	Engineering and Transportation
9070 - 2010-Chinatown Rebound Update	Community Development
9071 - Williams Rd U.D./Street/Streetscape	Engineering and Transportation
9075 - S Salinas Dry Weather Storm Run Off	NPDES Storm Drain Sewer
9077 - Regional Groundwater Sustainability	Engineering and Transportation
9083 - Airport Electrical Upgrades	Airport
9084 - Traffic Impvts Skyway/Airport Blvd	Engineering and Transportation
9086 - Natividad Creek Slit Removal	NPDES Storm Drain Sewer
9088 - Mortensen, Mercer & Skyway Blvd Imp.	Engineering and Transportation
9089 - N Sanborn Rd Impvts	Engineering and Transportation
9090 - W Alisal Complete Streets	Engineering and Transportation
9091 - Main Street Railroad Crossing	Engineering and Transportation
9092 - Park Nexus Study	Parks and Community Services
9093 - Permit Ctr Technology Upgrades	Community Development
9101 - Airport ALP Update & Narrative Report	Airport
9102 - PCs & Networking	Administration

Engineering and Transportation

9103 - Geographic Information Systems

Fund / CIP - Project Name	Department
9105 - Street Trees Planting	Street Maintenance
9106 - Parking Lot Resurfacing	Downtown Parking
9108 - Fiber Connectivity & Virtual Desktop	Administration
9117 - Sanborn Rd/US 101 Impvts	Engineering and Transportation
9120 - Monte Bella Subdivsion Improvements	Engineering and Transportation
9124 - Lift Stations Backup Generator	Sanitary Sewer
9127 - Silt Removal Gabilan Creek	Engineering and Transportation
9128 - Williams Road Median Island Impvts	Street Maintenance
9131 - City Web Page	Administration
9133 - Sun / Market Intersection	Street Maintenance
9135 - Fremont/El Sausal Safe Routes	Engineering and Transportation
9136 - ED Element Adoption & Impl	Community Development
9138 - Corp Yd Storm Drain NPDES	NPDES Storm Drain Sewer
9139 - Storm Sewer Drainage Repairs	NPDES Storm Drain Sewer
9140 - Kern / 101 Ramps - Mobray	Street Maintenance
9141 - Front St/ East Alisal St Intersection	Street Maintenance
9145 - W Laurel Dr Improvements	Street Maintenance
9146 - Financial & HR Magmt ERP System	Administration
9149 - West Alvin Dr Crossing	Engineering and Transportation
9153 - Vibrancy-Downtown Traffic/Parking Study	Engineering and Transportation
9156 - Housing Land Acquisition Fund	Community Development
9159 - Network Equipment Upgrades	Administration
9160 - Wireless Network Coverage	Administration
9161 - Geographic Information Systems	Engineering and Transportation
9162 - City Street Sign Retro Reflectivity	Engineering and Transportation
9163 - Traffic Calming Improvements	Engineering and Transportation
9165 - Hebbron & Breadbox Needs Assess.	Parks and Community Services
9166 - New El Gabilan Library	Library
9170 - Boronda & N Main Intersection Impvt	Engineering and Transportation
9171 - E Bernal Drive Improvements	Street Maintenance
9172 - Reconstruct Parking Lot #16	Engineering and Transportation

Fund / CIP - Project Name	Department
9173 - Davis Rd Imp East Laurel Dr to Rossi St	Street Maintenance
9175 - Santa Rita Storm Channel	NPDES Storm Drain Sewer
9177 - Gabilan Creek Fish Ladder	Engineering and Transportation
9178 - FGA W Area-Plan Application	Engineering and Transportation
9184 - Energy-Related Impvts City Facilities	Facilities Maintenance
9195 - Computers Upgrade LCSD	Library
9205 - Chinatown Homeless Center Impvts	Engineering and Transportation
9206 - Homeless Warming Shelter	Engineering and Transportation
9210 - Fire Command/Staff Vehicles	Fleet/Equipment Maintenance
9213 - Fire Radio Comm/Mobile Data Comp	Fire
9214 - PD Records Management System	Police
9215 - HUD Consolidated Plan	Community Development
9216 - ADA Pdestrian Ramp Installation	Engineering and Transportation
9217 - Facilities ADA Transition Plan	Engineering and Transportation
9218 - Bardin Rd Safe Route to School	Engineering and Transportation
9219 - E Alvin/Linwood/Maryal Routes	Engineering and Transportation
9220 - E Laurel Dr Sidewalk & Lights	Engineering and Transportation
9221 - Sanitary Sewer Lines Evaluation	Sanitary Sewer
9222 - E Lake St Pump Station Upgrade	Engineering and Transportation
9224 - Chinatown Renewal Street	Engineering and Transportation
9226 - Fleet Consolidation & Replacement	Fleet/Equipment Maintenance
9229 - Downtown Vibrancy Zone Changes	Community Development
9230 - Vibrancy Plan Infrastructure	Engineering and Transportation
9231 - Vibrancy Plan State Highways	Engineering and Transportation
9232 - Vibrancy Plan Parking	Engineering and Transportation
9235 - Fire Station Renovations	Fire
9236 - Division Street Plan	Engineering and Transportation
9237 - Street Tree Trimming	Street Maintenance
9242 - Harden Ranch Playground	Engineering and Transportation
9243 - Sewer Maintenance Equipment	Engineering and Transportation
9244 - New Police Facility Financing	Police

Fund / CIP - Project Name	Department
9245 - ED Element GPA/EIR	Community Development
9246 - Alisal Vibrancy Plan (EDE Implem)	Community Development
9247 - ED Element - Proj Mgmt EDE Impl	Community Development
9249 - Parking Enforcement	Engineering and Transportation
9250 - Police Body Worn Cameras	Police
9252 - Digital NEST	Administration
9253 - ADA Traffic Signal Upgrades	Engineering and Transportation
9254 - Culvert Rehab Gavilan/Natividad	Engineering and Transportation
9255 - City Bridges Rehab	Engineering and Transportation
9258 - City Urbanization History	Library
9260 - Reimbursable Disaster Events	Administration
9261 - City Hall Sanitary Sewer Pumps	Facilities Maintenance
9262 - North Main Street Intersection	Engineering and Transportation
9263 - Alisal Corridor Complete Sts Plan	Engineering and Transportation
9264 - Salinas Valley Sector-Based Interm	Administration
9265 - Freight Building Renovation	Engineering and Transportation
9266 - Bridge Maintenance Program	Engineering and Transportation
9267 - Streetlight Installation	Engineering and Transportation
9268 - T/S E Laurel and St Edwards	Engineering and Transportation
9269 - Facilities Vehicles Repl.	Fleet/Equipment Maintenance
9270 - Parks Vehicles Replacement	Fleet/Equipment Maintenance
9271 - Urban Forestry Equip Replacement	Fleet/Equipment Maintenance
9273 - Fleet Vehicles Replacement	Fleet/Equipment Maintenance
9274 - Wastewater Equipment	Fleet/Equipment Maintenance
9275 - Runway 08/26 Rehab & Const	Airport
9276 - Runway 8/26, 13/31 & Heliport Rehab	Airport
9277 - Bardin Road & Sanitary Sewer Impvts	Engineering and Transportation
9278 - N Main St/Boronda Rd Impvts	Engineering and Transportation
9279 - Homelessness Service Coordination	Community Development
9280 - T/S Buckhorn and Sanborn	Traffic Signals
9281 - T/S Boronda and Falcon	Traffic Signals

Fund / CIP - Project Name	Department
9283 - Sanitary Sewer Mgmt System	Sanitary Sewer
9304 - Abbott St Safety Building	Police
9344 - Safety Radio-2007 COPS (NGEN)	Police
9346 - Natividad Creek Community Park	Parks and Community Services
9347 - Natividad Creek Pk Maint Bldg	Engineering and Transportation
9348 - WDR-Grease Traps	Sanitary Sewer
9356 - Asbestos/Mold Remediation	Facilities Maintenance
9357 - Building Permit System	Community Development
9358 - T/S Williams Rd & Garner Av	Traffic Signals
9370 - Development Impact Fee Study	Engineering and Transportation
9377 - Fire EMS & Safety Equipment	Fire
9379 - Sherwood Tennis Center Imp	Parks and Community Services
9380 - Park & Open Space Master Plan	Parks and Community Services
9383 - City Facilities Doors & Exits	Facilities Maintenance
9384 - Fire Hose & Nozzle Replacement	Fire
9391 - School Safety Enhancements	Engineering and Transportation
9395 - Monterey Garage Improvements	Downtown Parking
9404 - Airport Tree Removal	Airport
9411 - Fire Hydrant Repairs	Fire
9431 - Traffic Signal Coordination	Engineering and Transportation
9436 - Storm Water Monitoring NPDES	NPDES Storm Drain Sewer
9438 - Annual City Sts Rehab Program	Engineering and Transportation
9454 - Lower Natividad Creek Park	Parks and Community Services
9461 - Congestion Mgmt Agency City %	Engineering and Transportation
9508 - Rossi Alley Improvements	Street Maintenance
9510 - E Boronda Rd Widening Impvts	Engineering and Transportation
9512 - NPDES Public Education	NPDES Storm Drain Sewer
9513 - NPDES Storm System Mapping	NPDES Storm Drain Sewer
9525 - Fleet Replacement	Fleet/Equipment Maintenance
9527 - Fire Safety Gear & Equipment	Fire
9533 - Electric Locking System	Facilities Maintenance

Fund / CIP - Project Name	Department
9535 - Rec Facility @ Muni Pool	Parks and Community Services
9540 - Fire Apparatus Repl Leases	Fleet/Equipment Maintenance
9541 - Fire Stations Repairs	Fire
9579 - Police Vehicle Replacement	Fleet/Equipment Maintenance
9588 - Fire Vehicles	Fleet/Equipment Maintenance
9598 - Street Maint Equipment	Street Maintenance
9607 - Bicycle Lane Installations	Street Maintenance
9612 - City Hall Improvements	Facilities Maintenance
9618 - ADA Plans-Sidewalks & Ramps	Engineering and Transportation
9626 - Fire Station 7	Fire
9631 - Airport Blvd Widening	Street Maintenance
9654 - Traffic Signal Installation	Traffic Signals
9662 - Traffic Fee Ordinance Update	Engineering and Transportation
9670 - El Dorado Park Improvements	Parks and Community Services
9672 - Pavement Management System	Engineering and Transportation
9684 - Copier Rental Program	Administration
9701 - General Plan	Community Development
9709 - Water Re-Use Feasibility Study	Engineering and Transportation
9712 - Sherwood Hall Repairs-Carpet	Facilities Maintenance
9716 - Steinbeck Lib Upgrades	Library
9718 - Reroof Public Buildings	Facilities Maintenance
9720 - Sidewalk & Drainage Repairs	Street Maintenance
9723 - E Romie Lane Widening	Street Maintenance
9725 - Sanitary Sewer Equipment	Sanitary Sewer
9735 - Priority 1 Storm Sewer Lines	NPDES Storm Drain Sewer
9737 - Athletic Field Repairs	Parks and Community Services
9742 - Sewer Pipe & Manhole Repairs	Sanitary Sewer
9743 - Repairs to Lift Stations	Sanitary Sewer
9769 - Rec Courts Resurface	Parks and Community Services
9775 - Street Median Landscaping	Street Maintenance
9793 - Park Drinking Fountain Repl.	Parks and Community Services

Fund / CIP - Project Name	Department
9794 - IW Treatment Facility Repairs	Industrial Waste
9840 - Irrigation Contrl.Sys.Retrofit	Parks and Community Services
9853 - Priority 1 Sanitary Sewer Line	Sanitary Sewer
9854 - Prevention Initiative	Parks and Community Services
9867 - Martella St/Preston St Assessment Dist.	Street Maintenance
9875 - City Facilities Repainting	Facilities Maintenance
9878 - Davis Rd Widen (Mkt to Blanco)	Street Maintenance
9893 - US 101 Imp thru Salinas	Engineering and Transportation
9904 - New Police Facility	Police
9922 - Transit Improvements	Engineering and Transportation
9923 - Davis(Blanco-Reservation)	Engineering and Transportation
9924 - E Laurel Dr Improvements	Engineering and Transportation
9933 - Del Mar Drive Improvements	Street Maintenance
9934 - Vale St, Happ PI, Palmetto & New St	Engineering and Transportation
9935 - Misc. Storm Drain Improvements	NPDES Storm Drain Sewer
9941 - IW Conveyance Sys/Treat Fac Impvt	Industrial Waste
9951 - T/S Main St. & John St.	Traffic Signals
9952 - T/S Abbott St. & John St.	Traffic Signals
9953 - T/S Front St. & John St.	Traffic Signals
9954 - T/S Front St. & Alisal St.	Traffic Signals
9955 - T/S US 101 SB Ramp at Market	Traffic Signals
9956 - T/S US 101 NB Ramp at Kern St.	Traffic Signals
9957 - T/S US 101 SB Ramp at John St.	Traffic Signals
9958 - T/S US 101 NB Ramp@John & Wood	Traffic Signals
9959 - NPDES Compliance Inspections	NPDES Storm Drain Sewer
9961 - Energy Miser Appliances/Lights	Facilities Maintenance
9962 - Sanitary Sewer GIS Mapping	Sanitary Sewer
9966 - Double Pane Windows	Facilities Maintenance
9967 - Weatherization City Facilities	Facilities Maintenance
9970 - El Gabilan Expansion	Library
9976 - Circle Drive	Street Maintenance

Fund / CIP - Project Name	Department
9981 - Constitution Blvd Roadway Repair	Engineering and Transportation
9984 - Fire Training Tower	Fire
9985 - Mobile Command Veh Recur Cost	Fire
9987 - Fire Sta. Alerting Sys Update	Fire
9989 - Self-Contained Breathing Apparatus	Fire
9992 - Commercial Washer & Dryer	Fire
9993 - Sherwood Park Tennis Court Imp	Engineering and Transportation

CIP	Department	PrevYrs.	17-18	18-19	19-20	20-21	21-22	22-23	Total Years
General Fund									
9041 - Inclusionary Housing Ordinance Update	Community Development	120,000							120,000
9068 - City Cleanup Program	Engineering and Transportation	100,000							100,000
9070 - 2010-Chinatown Rebound Update	Community Development		31,920						31,920
9077 - Regional Groundwater Sustainability	Engineering and Transportation	175,000							175,000
9102 - PCs & Networking	Administration	30,000							30,000
9108 - Fiber Connectivity & Virtual Desktop	Administration	634,000							634,000
9136 - ED Element Adoption & Impl	Community Development	150,000							150,000
9138 - Corp Yd Storm Drain NPDES	NPDES Storm Drain Sewer	50,000							50,000
9146 - Financial & HR Magmt ERP System	Administration	1,245,895							1,245,895
9153 - Vibrancy-Downtown Traffic/Parking Study	Engineering and Transportation	120,000							120,000
9156 - Housing Land Acquisition Fund	Community Development	250,000							250,000
9159 - Network Equipment Upgrades	Administration	5,000							5,000
9160 - Wireless Network Coverage	Administration	41,500							41,500
9161 - Geographic Information Systems	Engineering and Transportation	127,400							127,400
9206 - Homeless Warming Shelter	Engineering and Transportation	100,000							100,000
9246 - Alisal Vibrancy Plan (EDE Implem)	Community Development		25,700						25,700
9261 - City Hall Sanitary Sewer Pumps	Facilities Maintenance	20,000							20,000
9264 - Salinas Valley Sector-Based Interm	Administration		116,517	120,000					236,517
9304 - Abbott St Safety Building	Police	1,675,400	215,000	215,000	215,000	215,000	215,000	215,000	2,965,400
9344 - Safety Radio-2007 COPS (NGEN)	Police	2,172,400	105,200						2,277,600
9356 - Asbestos/Mold Remediation	Facilities Maintenance	25,000							25,000
9377 - Fire EMS & Safety Equipment	Fire	10,400							10,400
9383 - City Facilities Doors & Exits	Facilities Maintenance	60,000							60,000
9384 - Fire Hose & Nozzle Replacement	Fire	96,900							96,900
9411 - Fire Hydrant Repairs	Fire	88,000	45,000	45,000	30,000	30,000	30,000	30,000	298,000
9436 - Storm Water Monitoring NPDES	NPDES Storm Drain Sewer	950,000		25,000	25,000	25,000	225,000	225,000	1,475,000
9461 - Congestion Mgmt Agency City %	Engineering and Transportation	56,000							56,000
9525 - Fleet Replacement	Fleet/Equipment Maintenance	60,000							60,000
9527 - Fire Safety Gear & Equipment	Fire	245,000	120,000	20,000	20,000	20,000	20,000	20,000	465,000
9533 - Electric Locking System	Facilities Maintenance			20,000					20,000

CIP	Department	PrevYrs.	17-18	18-19	19-20	20-21	21-22	22-23	Total Years
9540 - Fire Apparatus Repl Leases	Fleet/Equipment Maintenance	689,300		•	•				689,300
9541 - Fire Stations Repairs	Fire	440,900							440,900
9612 - City Hall Improvements	Facilities Maintenance	100,000							100,000
9618 - ADA Plans-Sidewalks & Ramps	Engineering and Transportation	85,000							85,000
9670 - El Dorado Park Improvements	Parks and Community Services	110,200							110,200
9684 - Copier Rental Program	Administration	801,683	80,000	80,000	80,000	80,000	80,000	80,000	1,281,683
9701 - General Plan	Community Development	195,000			30,000				225,000
9709 - Water Re-Use Feasibility Study	Engineering and Transportation	81,000							81,000
9718 - Reroof Public Buildings	Facilities Maintenance	45,000							45,000
9720 - Sidewalk & Drainage Repairs	Street Maintenance	20,000							20,000
9875 - City Facilities Repainting	Facilities Maintenance	50,000							50,000
9992 - Commercial Washer & Dryer	Fire	59,000							59,000
General Fund Total		11,284,978	739,337	525,000	400,000	370,000	570,000	570,000	14,459,315
Measure V Fund 9131 - City Web Page	Administration	71,200							71,200
	A duniciatoration	74 000							74 000
9166 - New El Gabilan Library	Library	995,000		1,080,000					2,075,000
9195 - Computers Upgrade LCSD	Library	67,118	90,000	50,000					207,118
9205 - Chinatown Homeless Center Impyts	Engineering and Transportation	140,000	,	,					140,000
9258 - City Urbanization History	Library	50,000	50,000	50,000					150,000
9377 - Fire EMS & Safety Equipment	Fire	80,000	,	,					80,000
9379 - Sherwood Tennis Center Imp	Parks and Community Services	10,000							10,000
9411 - Fire Hydrant Repairs	Fire	30,000							30,000
9527 - Fire Safety Gear & Equipment	Fire	80,000							80,000
9579 - Police Vehicle Replacement	Fleet/Equipment Maintenance	120,000							120,000
9712 - Sherwood Hall Repairs-Carpet	Facilities Maintenance	57,500							57,500
9716 - Steinbeck Lib Upgrades	Library	164,355							164,355
9718 - Reroof Public Buildings	Facilities Maintenance	60,000							60,000
9720 - Sidewalk & Drainage Repairs	Street Maintenance	30,400							30,400
9875 - City Facilities Repainting	Facilities Maintenance	5,000							5,000
9970 - El Gabilan Expansion	Library	100,000							100,000
P	· ·· •	,							,0

CIP	Department	PrevYrs.	17-18	18-19	19-20	20-21	21-22	22-23	Total Years
Measure V Fund Total		2,060,573	140,000	1,180,000					3,380,573
Measure G Fund									
9042 - Farmworker Housing Study	Community Development	120,000	25,000						145,000
9045 - CEDD Vehicle Replacement	Fleet/Equipment Maintenance	120,000							120,000
9052 - Women`s Club Upgrade	Engineering and Transportation	80,000					500,000	745,000	1,325,000
9058 - NPDES Permit Professional Services	NPDES Storm Drain Sewer	200,000							200,000
9060 - Playground Improvements at Parks	Engineering and Transportation	226,000		100,000	100,000	100,000	100,000	100,000	726,000
9065 - 10/12 Soledad Street	Engineering and Transportation	85,000							85,000
9068 - City Cleanup Program	Engineering and Transportation	280,000	100,000	100,000					480,000
9084 - Traffic Impvts Skyway/Airport Blvd	Engineering and Transportation	30,000							30,000
9102 - PCs & Networking	Administration	580,500	150,000	100,000	100,000	100,000	100,000	100,000	1,230,500
9103 - Geographic Information Systems	Engineering and Transportation	20,000	100,000	125,000					245,000
9117 - Sanborn Rd/US 101 Impvts	Engineering and Transportation	1,750,000							1,750,000
9131 - City Web Page	Administration	80,000							80,000
9136 - ED Element Adoption & Impl	Community Development	289,500			181,700	193,500	201,700	201,700	1,068,100
9138 - Corp Yd Storm Drain NPDES	NPDES Storm Drain Sewer	100,000	50,000						150,000
9153 - Vibrancy-Downtown Traffic/Parking Study	Engineering and Transportation		120,000						120,000
9159 - Network Equipment Upgrades	Administration	120,000	70,000	50,000	50,000	50,000	50,000	50,000	440,000
9160 - Wireless Network Coverage	Administration	50,000	10,000	10,000	50,000				120,000
9163 - Traffic Calming Improvements	Engineering and Transportation	100,000							100,000
9165 - Hebbron & Breadbox Needs Assess.	Parks and Community Services	200,000						1,900,000	2,100,000
9205 - Chinatown Homeless Center Impvts	Engineering and Transportation	144,600	25,000						169,600
9206 - Homeless Warming Shelter	Engineering and Transportation	6,000	125,000						131,000
9210 - Fire Command/Staff Vehicles	Fleet/Equipment Maintenance	181,000	155,000						336,000
9213 - Fire Radio Comm/Mobile Data Comp	Fire	58,000	8,000	30,000	30,000	30,000	30,000	30,000	216,000
9214 - PD Records Management System	Police	1,880,000	756,893	150,000	160,000	170,000	170,000	170,000	3,456,893
9215 - HUD Consolidated Plan	Community Development							310,000	310,000
9217 - Facilities ADA Transition Plan	Engineering and Transportation		50,000	50,000	50,000	50,000	50,000	50,000	300,000
9220 - E Laurel Dr Sidewalk & Lights	Engineering and Transportation	220,000							220,000
9226 - Fleet Consolidation & Replacement	Fleet/Equipment Maintenance	250,000	70,000	250,000		100,000	100,000	250,000	1,020,000

CIP	Department	PrevYrs.	17-18	18-19	19-20	20-21	21-22	22-23	Total Years
9229 - Downtown Vibrancy Zone Changes	Community Development	275,000							275,000
9230 - Vibrancy Plan Infrastructure	Engineering and Transportation	229,000							229,000
9231 - Vibrancy Plan State Highways	Engineering and Transportation	50,000							50,000
9232 - Vibrancy Plan Parking	Engineering and Transportation	150,000							150,000
9235 - Fire Station Renovations	Fire	891,000	900,000	935,000	628,500				3,354,500
9237 - Street Tree Trimming	Street Maintenance	600,000	150,000	150,000	150,000	150,000	150,000	150,000	1,500,000
9244 - New Police Facility Financing	Police	4,877,000	4,677,000	4,677,000	4,677,000	4,677,000	4,677,000	4,677,000	32,939,000
9245 - ED Element GPA/EIR	Community Development	350,000							350,000
9246 - Alisal Vibrancy Plan (EDE Implem)	Community Development	285,000		50,700	25,700	25,700			387,100
9247 - ED Element - Proj Mgmt EDE Impl	Community Development	185,500							185,500
9249 - Parking Enforcement	Engineering and Transportation	200,000							200,000
9250 - Police Body Worn Cameras	Police	216,200		20,000	20,000	20,000	20,000	20,000	316,200
9252 - Digital NEST	Administration	50,000	50,000						100,000
9263 - Alisal Corridor Complete Sts Plan	Engineering and Transportation	33,796							33,796
9269 - Facilities Vehicles Repl.	Fleet/Equipment Maintenance			20,900	20,900	20,900	20,900	20,900	104,500
9270 - Parks Vehicles Replacement	Fleet/Equipment Maintenance			26,950	26,950	26,950	26,950	26,950	134,750
9271 - Urban Forestry Equip Replacement	Fleet/Equipment Maintenance			149,490	149,490	149,490	149,490	149,490	747,450
9273 - Fleet Vehicles Replacement	Fleet/Equipment Maintenance			4,950	4,950	4,950	4,950	4,950	24,750
9274 - Wastewater Equipment	Fleet/Equipment Maintenance								
9344 - Safety Radio-2007 COPS (NGEN)	Police	550,000							550,000
9379 - Sherwood Tennis Center Imp	Parks and Community Services		350,000						350,000
9380 - Park & Open Space Master Plan	Parks and Community Services	160,000							160,000
9384 - Fire Hose & Nozzle Replacement	Fire	100,000	18,000	45,000	45,000	45,000	45,000	45,000	343,000
9436 - Storm Water Monitoring NPDES	NPDES Storm Drain Sewer	200,000	125,000	100,000	100,000	100,000			625,000
9438 - Annual City Sts Rehab Program	Engineering and Transportation	1,200,000							1,200,000
9461 - Congestion Mgmt Agency City %	Engineering and Transportation	51,500							51,500
9512 - NPDES Public Education	NPDES Storm Drain Sewer	84,000	40,000	20,000	20,000	20,000	20,000	20,000	224,000
9513 - NPDES Storm System Mapping	NPDES Storm Drain Sewer	30,000							30,000
9525 - Fleet Replacement	Fleet/Equipment Maintenance	250,000	150,000		150,000		150,000	150,000	850,000
9527 - Fire Safety Gear & Equipment	Fire	30,000							30,000
9535 - Rec Facility @ Muni Pool	Parks and Community Services	380,000							380,000

CIP	Department	PrevYrs.	17-18	18-19	19-20	20-21	21-22	22-23	Total Years
9540 - Fire Apparatus Repl Leases	Fleet/Equipment Maintenance	688,200	777,600	627,000	586,000				2,678,800
9541 - Fire Stations Repairs	Fire	75,000	75,000						150,000
9579 - Police Vehicle Replacement	Fleet/Equipment Maintenance	1,430,000	650,000	650,000	650,000	650,000	650,000	650,000	5,330,000
9588 - Fire Vehicles	Fleet/Equipment Maintenance	547,200							547,200
9598 - Street Maint Equipment	Street Maintenance	179,000							179,000
9607 - Bicycle Lane Installations	Street Maintenance	60,000							60,000
9654 - Traffic Signal Installation	Traffic Signals	35,000							35,000
9670 - El Dorado Park Improvements	Parks and Community Services	500,000							500,000
9701 - General Plan	Community Development		300,000	450,000	400,000	200,000			1,350,000
9718 - Reroof Public Buildings	Facilities Maintenance	170,000		85,000					255,000
9720 - Sidewalk & Drainage Repairs	Street Maintenance	1,200,000							1,200,000
9737 - Athletic Field Repairs	Parks and Community Services	70,000		35,000	35,000	35,000	35,000	35,000	245,000
9793 - Park Drinking Fountain Repl.	Parks and Community Services	30,000							30,000
9840 - Irrigation Contrl.Sys.Retrofit	Parks and Community Services	70,000							70,000
9875 - City Facilities Repainting	Facilities Maintenance	50,000		50,000					100,000
9904 - New Police Facility	Police	2,800,000							2,800,000
9959 - NPDES Compliance Inspections	NPDES Storm Drain Sewer	100,000		50,000	50,000	50,000	50,000	50,000	350,000
9984 - Fire Training Tower	Fire	60,000					10,000	10,000	80,000
9985 - Mobile Command Veh Recur Cost	Fire	18,000	18,000	28,000	18,000	18,000	18,000	18,000	136,000
9987 - Fire Sta. Alerting Sys Update	Fire	60,000	50,000	20,000	20,000	20,000	20,000	20,000	210,000
9992 - Commercial Washer & Dryer	Fire	17,000							17,000
Measure G Fund Total		26,757,996	10,145,493	9,159,990	8,499,190	7,006,490	7,348,990	9,953,990	78,872,139
Municipal Airport Fund									
9083 - Airport Electrical Upgrades	Airport	37,150							37,150
9161 - Geographic Information Systems	Engineering and Transportation	41,500							41,500
9276 - Runway 8/26, 13/31 & Heliport Rehab	Airport		8,375						8,375
9404 - Airport Tree Removal	Airport	87,500							87,500
9540 - Fire Apparatus Repl Leases	Fleet/Equipment Maintenance	89,800	28,500	29,100	29,700	30,300			207,400
Municipal Airport Fund Total		255,950	36,875	29,100	29,700	30,300			381,925

CIP	Department	PrevYrs.	17-18	18-19	19-20	20-21	21-22	22-23	Total Years
Industrial Waste Fund									
9161 - Geographic Information Systems	Engineering and Transportation	80,000	10,000						90,000
9794 - IW Treatment Facility Repairs	Industrial Waste	5,129,800	754,400	1,395,600					7,279,800
9941 - IW Conveyance Sys/Treat Fac Impvt	Industrial Waste	2,875,000			1,500,000				4,375,000
Industrial Waste Fund Total		8,084,800	764,400	1,395,600	1,500,000				11,744,800
Emergency Medical Services Fund									
9377 - Fire EMS & Safety Equipment	Fire	1,422,200	140,000	105,000	105,000	105,000	105,000	105,000	2,087,200
Emergency Medical Services Fund Total		1,422,200	140,000	105,000	105,000	105,000	105,000	105,000	2,087,200
N E Salinas Landscape Dist									
9027 - Natividad Creek Detention Basin/Slit	Engineering and Transportation			200,000					200,000
9053 - North/East Maint Improvement District	Engineering and Transportation			77,000	128,000				205,000
9127 - Silt Removal Gabilan Creek	Engineering and Transportation			582,000					582,000
N E Salinas Landscape Dist Total				859,000	128,000				987,000
Harden Ranch Landscape Dist									
9242 - Harden Ranch Playground	Engineering and Transportation	65,000							65,000
Harden Ranch Landscape Dist Total		65,000							65,000
Vista Nueva Maint District									
9056 - Vista Nueva Subdivision Improvements	Engineering and Transportation	61,000	2,000		10,000				73,000
Vista Nueva Maint District Total		61,000	2,000		10,000				73,000
Monte Bella Maint District									
9120 - Monte Bella Subdivsion Improvements	Engineering and Transportation	2,261,200		611,000					2,872,200
Monte Bella Maint District Total		2,261,200		611,000					2,872,200
Sewer Fund									
9124 - Lift Stations Backup Generator	Sanitary Sewer	310,000		350,000	350,000				1,010,000
9161 - Geographic Information Systems	Engineering and Transportation	1,218,000		180,900					1,398,900

CIP	Department	PrevYrs.	17-18	18-19	19-20	20-21	21-22	22-23	Total Years
9221 - Sanitary Sewer Lines Evaluation	Sanitary Sewer	289,000		500,000					789,000
9222 - E Lake St Pump Station Upgrade	Engineering and Transportation	377,000		877,000	600,000				1,854,000
9243 - Sewer Maintenance Equipment	Engineering and Transportation	470,000							470,000
9274 - Wastewater Equipment	Fleet/Equipment Maintenance			18,810	18,810	18,810	18,810	18,810	94,050
9283 - Sanitary Sewer Mgmt System	Sanitary Sewer	784,200	75,000	75,000	75,000	75,000	75,000	75,000	1,234,200
9348 - WDR-Grease Traps	Sanitary Sewer	286,100							286,100
9725 - Sanitary Sewer Equipment	Sanitary Sewer			295,000					295,000
9742 - Sewer Pipe & Manhole Repairs	Sanitary Sewer	1,250,000	750,000	750,000	750,000				3,500,000
9743 - Repairs to Lift Stations	Sanitary Sewer	625,000			100,000	100,000	100,000	100,000	1,025,000
9962 - Sanitary Sewer GIS Mapping	Sanitary Sewer	150,000				50,000	50,000	50,000	300,000
Sewer Fund Total		5,759,300	825,000	3,046,710	1,893,810	243,810	243,810	243,810	12,256,250
COPS-2007 Radios									
9344 - Safety Radio-2007 COPS (NGEN)	Police	2,845,950							2,845,950
COPS-2007 Radios Total		2,845,950							2,845,950
JAG - Recovery									
9579 - Police Vehicle Replacement	Fleet/Equipment Maintenance	940,600							940,600
JAG - Recovery Total		940,600							940,600
Community Development Act of 1974									
9051 - Street Lights Master Plan	Engineering and Transportation				720,000				720,000
9156 - Housing Land Acquisition Fund	Community Development		200,000	280,000	330,000	320,000	310,000	310,000	1,750,000
9224 - Chinatown Renewal Street	Engineering and Transportation	500,000	,500	,	, , , , , , ,	3=2,000	, , , , ,	,	500,000
9356 - Asbestos/Mold Remediation	Facilities Maintenance	,		60,000	60,000				120,000
9535 - Rec Facility @ Muni Pool	Parks and Community Services	1,012,060		425,000	,000				1,437,060
9769 - Rec Courts Resurface	Parks and Community Services	, , . =,000		130,000					130,000
Community Development Act of 1974 Total	2 2 2 2 2 2 2 2 2 2 2 2 2 2 2 2 2 2 2 2	1,512,060	200,000	895,000	1,110,000	320,000	310,000	310,000	4,657,060
Storm Sewer (NPDES) Fund									
9058 - NPDES Permit Professional Services	NPDES Storm Drain Sewer	510,000							510,000

CIP	Department	PrevYrs.	17-18	18-19	19-20	20-21	21-22	22-23	Total Years
9075 - S Salinas Dry Weather Storm Run Off	NPDES Storm Drain Sewer	235,000	25,000	125,000					385,000
9086 - Natividad Creek Slit Removal	NPDES Storm Drain Sewer		50,000	475,000					525,000
9436 - Storm Water Monitoring NPDES	NPDES Storm Drain Sewer	475,000	10,000						485,000
9512 - NPDES Public Education	NPDES Storm Drain Sewer	180,000							180,000
9513 - NPDES Storm System Mapping	NPDES Storm Drain Sewer	100,000	62,000	168,000	120,000	120,000	120,000		690,000
9959 - NPDES Compliance Inspections	NPDES Storm Drain Sewer	440,000							440,000
Storm Sewer (NPDES) Fund Total		1,940,000	147,000	768,000	120,000	120,000	120,000		3,215,000
Dev Fees Fund-Sewer & Storm Dr									
9370 - Development Impact Fee Study	Engineering and Transportation	110,000							110,000
9454 - Lower Natividad Creek Park	Parks and Community Services	400,000							400,000
9735 - Priority 1 Storm Sewer Lines	NPDES Storm Drain Sewer	1,793,400	299,000	420,000	420,000	420,000	420,000	420,000	4,192,400
9853 - Priority 1 Sanitary Sewer Line	Sanitary Sewer	1,900,000							1,900,000
9935 - Misc. Storm Drain Improvements	NPDES Storm Drain Sewer	650,200		670,000					1,320,200
Dev Fees Fund-Sewer & Storm Dr Total		4,853,600	299,000	1,090,000	420,000	420,000	420,000	420,000	7,922,600
Dev Fees Fund-Parks & Playgrd									
9092 - Park Nexus Study	Parks and Community Services	70,000							70,000
9346 - Natividad Creek Community Park	Parks and Community Services	4,732,000		82,500	82,500	82,500	82,500	82,500	5,144,500
9347 - Natividad Creek Pk Maint Bldg	Engineering and Transportation	85,000			700,000				785,000
9370 - Development Impact Fee Study	Engineering and Transportation	60,000							60,000
9380 - Park & Open Space Master Plan	Parks and Community Services	355,400	16,000						371,400
9454 - Lower Natividad Creek Park	Parks and Community Services	419,800							419,800
9670 - El Dorado Park Improvements	Parks and Community Services	199,500							199,500
9993 - Sherwood Park Tennis Court Imp	Engineering and Transportation	63,000							63,000
Dev Fees Fund-Parks & Playgrd Total		5,984,700	16,000	82,500	782,500	82,500	82,500	82,500	7,113,200
Dev Fees Fund-Library									
9970 - El Gabilan Expansion	Library	25,000							25,000
Dev Fees Fund-Library Total		25,000							25,000

CIP	Department	PrevYrs.	17-18	18-19	19-20	20-21	21-22	22-23	Total Years
Dev Fees Fund-Arterial									
9117 - Sanborn Rd/US 101 Impvts	Engineering and Transportation	2,500,000							2,500,000
9128 - Williams Road Median Island Impvts	Street Maintenance	1,000,000							1,000,000
9133 - Sun / Market Intersection	Street Maintenance	190,000		200,000					390,000
9140 - Kern / 101 Ramps - Mobray	Street Maintenance	145,000		200,000					345,000
9141 - Front St/ East Alisal St Intersection	Street Maintenance			110,000	135,000				245,000
9145 - W Laurel Dr Improvements	Street Maintenance	1,593,000			3,270,000				4,863,000
9149 - West Alvin Dr Crossing	Engineering and Transportation				700,000	3,400,000			4,100,000
9170 - Boronda & N Main Intersection Impvt	Engineering and Transportation		100,000	260,000					360,000
9171 - E Bernal Drive Improvements	Street Maintenance	719,000							719,000
9278 - N Main St/Boronda Rd Impvts	Engineering and Transportation		230,000	470,000					700,000
9510 - E Boronda Rd Widening Impvts	Engineering and Transportation	5,762,000		2,482,900					8,244,900
9662 - Traffic Fee Ordinance Update	Engineering and Transportation	800,000							800,000
9723 - E Romie Lane Widening	Street Maintenance	817,500							817,500
9893 - US 101 Imp thru Salinas	Engineering and Transportation	2,100,000							2,100,000
9923 - Davis(Blanco-Reservation)	Engineering and Transportation			800,000	700,000	700,000	2,900,000		5,100,000
9924 - E Laurel Dr Improvements	Engineering and Transportation			2,000,000					2,000,000
Dev Fees Fund-Arterial Total		15,626,500	330,000	6,522,900	4,805,000	4,100,000	2,900,000		34,284,400
Dev Fees Fund-Fire									
9626 - Fire Station 7	Fire							11,175,000	11,175,000
Dev Fees Fund-Fire Total								11,175,000	11,175,000
Spec Gas Tax Impvt Fund-2107									
9105 - Street Trees Planting	Street Maintenance	1,652,800	345,000	345,000	345,000	345,000	345,000	345,000	3,722,800
9128 - Williams Road Median Island Impvts	Street Maintenance	30,000	040,000	040,000	040,000	040,000	040,000	040,000	30,000
9138 - Corp Yd Storm Drain NPDES	NPDES Storm Drain Sewer	50,000							50,000
9139 - Storm Sewer Drainage Repairs	NPDES Storm Drain Sewer	604,500		250,000	511,000				1,365,500
9163 - Traffic Calming Improvements	Engineering and Transportation	40,000		200,000	011,000				40,000
9173 - Davis Rd Imp East Laurel Dr to Rossi St	Street Maintenance	70,000			586,000				586,000
9391 - School Safety Enhancements	Engineering and Transportation	150,000			555,550				150,000
233. Solioti Galoty Elillaricomonio	gorinig and Transportation	100,000							100,000

CIP	Department	PrevYrs.	17-18	18-19	19-20	20-21	21-22	22-23	Total Years
9438 - Annual City Sts Rehab Program	Engineering and Transportation			823,800	751,300	751,300	751,300	751,300	3,829,000
9461 - Congestion Mgmt Agency City %	Engineering and Transportation	371,600		57,000	57,000	57,000	57,000	57,000	656,600
9508 - Rossi Alley Improvements	Street Maintenance	325,000							325,000
9607 - Bicycle Lane Installations	Street Maintenance	200,000		50,000	50,000	50,000	50,000	50,000	450,000
9631 - Airport Blvd Widening	Street Maintenance			580,000					580,000
9654 - Traffic Signal Installation	Traffic Signals	785,000		380,000	380,000	380,000	380,000	380,000	2,685,000
9720 - Sidewalk & Drainage Repairs	Street Maintenance	3,112,900		425,000	425,000	425,000	425,000	425,000	5,237,900
9867 - Martella St/Preston St Assessment Dist.	Street Maintenance			237,500					237,500
9878 - Davis Rd Widen (Mkt to Blanco)	Street Maintenance	250,000							250,000
9924 - E Laurel Dr Improvements	Engineering and Transportation				1,650,000				1,650,000
9933 - Del Mar Drive Improvements	Street Maintenance		129,900						129,900
9934 - Vale St, Happ Pl, Palmetto & New St	Engineering and Transportation			760,000					760,000
9955 - T/S US 101 SB Ramp at Market	Traffic Signals			425,000					425,000
9956 - T/S US 101 NB Ramp at Kern St.	Traffic Signals			422,300					422,300
9957 - T/S US 101 SB Ramp at John St.	Traffic Signals				425,000				425,000
9958 - T/S US 101 NB Ramp@John & Wood	Traffic Signals				425,000				425,000
Spec Gas Tax Impvt Fund-2107 Total		7,571,800	474,900	4,755,600	5,605,300	2,008,300	2,008,300	2,008,300	24,432,500
Spec Gas Tax Impvt Fund-2106									
9135 - Fremont/El Sausal Safe Routes	Engineering and Transportation	200,000							200,000
9139 - Storm Sewer Drainage Repairs	NPDES Storm Drain Sewer		39,000						39,000
9391 - School Safety Enhancements	Engineering and Transportation	100,000	40,000	40,000	40,000	40,000	40,000	40,000	340,000
9672 - Pavement Management System	Engineering and Transportation	125,000	100,000						225,000
Spec Gas Tax Impvt Fund-2106 Total		425,000	179,000	40,000	40,000	40,000	40,000	40,000	804,000
Spec Gas Tax Impvt Fund-2105									
9084 - Traffic Impvts Skyway/Airport Blvd	Engineering and Transportation		65,000						65,000
9255 - City Bridges Rehab	Engineering and Transportation	60,000	100,000	70,000	70,000				300,000
9266 - Bridge Maintenance Program	Engineering and Transportation	,	60,000	135,000	60,000	135,000	60,000	135,000	585,000
9267 - Streetlight Installation	Engineering and Transportation		,	100,000	,	100,000	,	,-,-	200,000
Spec Gas Tax Impvt Fund-2105 Total	3 1 3 1 1 1 1 1 1 1 1 1 1 1 1 1 1 1 1 1	60,000	225,000	305,000	130,000	235,000	60,000	135,000	1,150,000
•				,	,				, ,

Motor Vehicle Fuel Tax - 7360 35,000 </th <th>CIP</th> <th>Department</th> <th>PrevYrs.</th> <th>17-18</th> <th>18-19</th> <th>19-20</th> <th>20-21</th> <th>21-22</th> <th>22-23</th> <th>Total Years</th>	CIP	Department	PrevYrs.	17-18	18-19	19-20	20-21	21-22	22-23	Total Years
9135 - Fremont/El Sausal Safe Routes Engineering and Transportation 91,000 5,0				_	_		_	_		
9153 - Vibrancy-Downtown Traffic/Parking Study 9163 - Geographic Information Systems Engineering and Transportation 9162 - City Street Sign Retro Reflectivity Engineering and Transportation 9162 - City Street Sign Retro Reflectivity Engineering and Transportation 9176 - Santa Rita Storm Channel NPDES Storm Drain Sewer 100,000 100,000 100,000 100,000 100,000 9280 - T/S Buckhorn and Sanborn Traffic Signals 150,000 100,000 100,000 9391 - School Safety Enhancements Engineering and Transportation 940,000 9438 - Annual City Sta Rehab Program Engineering and Transportation 940,000 9461 - Congestion Mgmt Agency City % Engineering and Transportation 957,000 9589 - Street Maint Equipment Street Maintenance 134,200 9607 - Bicycle Lane Installations Street Maintenance 134,200 9618 - ADA Plans-Sidewalks & Ramps Engineering and Transportation 9720 - Sidewalk & Brainage Repairs Street Maintenance 100,000	Motor Vehicle Fuel Tax - 7360									
9161 - Geographic Information Systems Engineering and Transportation 98,000 10	9135 - Fremont/El Sausal Safe Routes	Engineering and Transportation	35,000							35,000
9162 · City Street Sign Retro Reflectivity	9153 - Vibrancy-Downtown Traffic/Parking Study	Engineering and Transportation	50,000							50,000
9175 - Santa Rita Storm Channel NPDES Storm Drain Sewer 100,000 100,000 100,000 200,00	9161 - Geographic Information Systems	Engineering and Transportation	114,000	20,000						134,000
9280 - T/S Buckhorn and Sanborn Traffic Signals Engineering and Transportation 9391 - School Safety Enhancements Engineering and Transportation 9400 9433 - Annual City Sts Rehab Program Engineering and Transportation 9461 - Congestion Mgmt Agency City Engineering and Transportation 957,000 9598 - Street Maint Equipment Street Maintenance 134,200 9607 - Bicycle Lane Installations Street Maintenance 134,200 9618 - ADA Plans-Sidewalks & Ramps Engineering and Transportation 9618 - ADA Plans-Sidewalks & Ramps Engineering and Transportation 9618 - ADA Plans-Sidewalks & Ramps Street Maintenance 9624 - Traffic Signal Installation Traffic Signals 100,000 9775 - Street Median Landscaping Street Maintenance 100,000 9775 - Stree	9162 - City Street Sign Retro Reflectivity	Engineering and Transportation	98,000		10,000					108,000
9391 - School Safety Enhancements	9175 - Santa Rita Storm Channel	NPDES Storm Drain Sewer	100,000	100,000						200,000
9438 - Annual City Sts Rehab Program	9280 - T/S Buckhorn and Sanborn	Traffic Signals		150,000	100,000					250,000
9461 - Congestion Mgmt Agency City % Engineering and Transportation 57,000 57,000 5598 - Street Maint Equipment Street Maintenance 134,200 50,000 50,	9391 - School Safety Enhancements	Engineering and Transportation	40,000							40,000
9598 - Street Maint Equipment Street Maintenance 134,200	9438 - Annual City Sts Rehab Program	Engineering and Transportation	2,111,400		650,000	90,000	90,000	90,000	90,000	3,121,400
9607 - Bicycle Lane Installations	9461 - Congestion Mgmt Agency City %	Engineering and Transportation		57,000						57,000
9618 - ADA Plans-Sidewalks & Ramps Engineering and Transportation 222,500 9654 - Traffic Signal Installation Traffic Signals 100,000 380,000 480,000 9720 - Sidewalk & Drainage Repairs Street Maintenance 75,000 100,000 200,000 9775 - Street Median Landscaping Street Maintenance 100,000 100,000 90,000 90,000 90,000 90,000 90,000 90,000 90,000 90,000 90,000 90,000 90,000 5,157,100 Recreation Parks Fund Parks and Community Services 225,000 30,	9598 - Street Maint Equipment	Street Maintenance	134,200							134,200
9654 - Traffic Signal Installation	9607 - Bicycle Lane Installations	Street Maintenance		50,000						50,000
9720 - Sidewalk & Drainage Repairs Street Maintenance 975,000 9775 - Street Median Landscaping Street Maintenance 100,000 100,000 Motor Vehicle Fuel Tax - 7360 Total 3,105,100 832,000 860,000 90,000 90,000 90,000 90,000 90,000 90,000 90,000 90,000 90,000 5,157,100 Recreation Parks Fund 9854 - Prevention Initiative Parks and Community Services 225,000 30,000 30,000 30,000 30,000 30,000 30,000 30,000 30,000 30,000 30,000 30,000 30,000 30,000 30,000 30,000 30,000 30,000 30,000 405,000 Special Aviation Fund-Federal 9083 - Airport Electrical Upgrades Airport Airport ALP Update & Narrative Report Airport Airport 180,000 9275 - Runway 08/26 Rehab & Const Airport Airport 1,256,500 9276 - Runway 8/26, 13/31 & Heliport Rehab Airport Airport 10,000	9618 - ADA Plans-Sidewalks & Ramps	Engineering and Transportation	222,500							222,500
9775 - Street Median Landscaping Street Maintenance 100,000 100,000 200,000 90,000 90,000 90,000 90,000 5,157,100 832,000 860,000 90,000 90,000 90,000 90,000 5,157,100 832,000 860,000 90,000 90,000 90,000 5,157,100 832,000 860,000 90,000 90,000 90,000 5,157,100 832,000 860,000 90,000 90,000 90,000 5,157,100 832,000 98,000 90,000	9654 - Traffic Signal Installation	Traffic Signals	100,000	380,000						480,000
Motor Vehicle Fuel Tax - 7360 Total 3,105,100 832,000 860,000 90,000 90,000 90,000 5,157,100 Recreation Parks Fund 9854 - Prevention Initiative Parks and Community Services 225,000 30,0	9720 - Sidewalk & Drainage Repairs	Street Maintenance		75,000						75,000
Recreation Parks Fund 9854 - Prevention Initiative Parks and Community Services 225,000 30,000 30,000 30,000 30,000 30,000 30,000 405,000 Recreation Parks Fund Total 225,000 30,000 30,000 30,000 30,000 30,000 30,000 405,000 Special Aviation Fund-Federal 9083 - Airport Electrical Upgrades Airport 334,350 9101 - Airport ALP Update & Narrative Report Airport 180,000 9275 - Runway 08/26 Rehab & Const Airport 1,256,500 9276 - Runway 8/26, 13/31 & Heliport Rehab Airport 150,750 9404 - Airport Tree Removal Airport 10,000	9775 - Street Median Landscaping	Street Maintenance	100,000		100,000					200,000
9854 - Prevention Initiative Parks and Community Services 225,000 30,000 30,000 30,000 30,000 30,000 30,000 405,000 Recreation Parks Fund Total 225,000 30,000 30,000 30,000 30,000 30,000 30,000 30,000 30,000 405,000 Special Aviation Fund-Federal 9083 - Airport Electrical Upgrades Airport Airport ALP Update & Narrative Report Airport 180,000 180,0	Motor Vehicle Fuel Tax - 7360 Total		3,105,100	832,000	860,000	90,000	90,000	90,000	90,000	5,157,100
9854 - Prevention Initiative Parks and Community Services 225,000 30,000 30,000 30,000 30,000 30,000 30,000 405,000 Recreation Parks Fund Total 225,000 30,000 30,000 30,000 30,000 30,000 30,000 30,000 30,000 405,000 Special Aviation Fund-Federal 9083 - Airport Electrical Upgrades Airport Airport ALP Update & Narrative Report Airport 180,000 180,0										
Recreation Parks Fund Total 225,000 30,000 30,000 30,000 30,000 30,000 30,000 30,000 405,000 Special Aviation Fund-Federal 9083 - Airport Electrical Upgrades Airport 334,350 334,350 334,350 180,000 180,000 180,000 180,000 180,000 1,256,500 1,256,500 1,256,500 1,256,500 1,256,500 150,750 150,750 150,750 150,750 150,750 10,000 <t< td=""><td>Recreation Parks Fund</td><td></td><td></td><td></td><td></td><td></td><td></td><td></td><td></td><td></td></t<>	Recreation Parks Fund									
Special Aviation Fund-Federal 9083 - Airport Electrical Upgrades Airport 334,350 9101 - Airport ALP Update & Narrative Report Airport 180,000 9275 - Runway 08/26 Rehab & Const Airport 1,256,500 9276 - Runway 8/26, 13/31 & Heliport Rehab Airport 150,750 9404 - Airport Tree Removal Airport 10,000		Parks and Community Services		,	,		,	,		
9083 - Airport Electrical Upgrades Airport 334,350 334,350 9101 - Airport ALP Update & Narrative Report Airport 180,000 180,000 9275 - Runway 08/26 Rehab & Const Airport 1,256,500 1,256,500 9276 - Runway 8/26, 13/31 & Heliport Rehab Airport 150,750 150,750 9404 - Airport Tree Removal Airport 10,000	Recreation Parks Fund Total		225,000	30,000	30,000	30,000	30,000	30,000	30,000	405,000
9083 - Airport Electrical Upgrades Airport 334,350 334,350 9101 - Airport ALP Update & Narrative Report Airport 180,000 180,000 9275 - Runway 08/26 Rehab & Const Airport 1,256,500 1,256,500 9276 - Runway 8/26, 13/31 & Heliport Rehab Airport 150,750 150,750 9404 - Airport Tree Removal Airport 10,000	Special Aviation Fund-Federal									
9101 - Airport ALP Update & Narrative Report Airport 180,000 9275 - Runway 08/26 Rehab & Const Airport 1,256,500 9276 - Runway 8/26, 13/31 & Heliport Rehab Airport 150,750 9404 - Airport Tree Removal Airport 10,000	•	Airport	334.350							334.350
9275 - Runway 08/26 Rehab & Const Airport 1,256,500 9276 - Runway 8/26, 13/31 & Heliport Rehab Airport 150,750 9404 - Airport Tree Removal Airport 10,000		•								•
9276 - Runway 8/26, 13/31 & Heliport Rehab Airport 150,750 9404 - Airport Tree Removal Airport 10,000	·	•	,	1.256.500						,
9404 - Airport Tree Removal Airport 10,000	•	•								
	• • •	•		,						,
	•	1	514.350	,						•

Spec Const Asst Fund-State & Fed 9012 - Farmworker Housing Study	CIP	Department	PrevYrs.	17-18	18-19	19-20	20-21	21-22	22-23	Total Years
9068 - Contamination Mitigation Engineering and Transportation 20,000	Spec Const Asst Fund-State & Fed									
9075 - S Salinas Dry Weither Storm Run Off 9089 - N Sanborn Rd Imprits Engineering and Transportation 9090 - W Alical Complete Streets Engineering and Transportation 9091 - Main Street Railroad Crossing Engineering and Transportation 1,292,472 9163 - Traffic Calming Improvements Engineering and Transportation 9264 - Monthly Streets Engineering and Transportation 1,292,472 9163 - Traffic Calming Improvements Engineering and Transportation 7,5000 9219 - Bavin Rd Safe Routes Engineering and Transportation 7,5000 9219 - Bavin Rd Safe Route to School Engineering and Transportation 9219 - E Alvin-Lirvood/Maryal Routes Engineering and Transportation 9226 - Cluyer Rehab Gavillan/Natividad Engineering and Transportation 9226 - Worth Main Street Intersection Engineering and Transportation 9226 - Route Rehab Gavillan/Natividad Pages Allaisal Corridor Complete Sts Plan Pages Allaisal Corridor Complete Sts Plan Pages Allaisal Rehab Corridor Complete Sts Plan Pages Rehab Street Maintenance Pages Allaisal Rehab Program Engineering and Transportation Pag	9042 - Farmworker Housing Study	Community Development			125,000					125,000
9089 - N Sanborn Rd Impvts Engineering and Transportation of 1,573,000 1,573,000 310,000	9069 - Contamination Mitigation	Engineering and Transportation	20,000	20,000	20,000	20,000	20,000	20,000	20,000	140,000
999 - W Allsal Complete Streets	9075 - S Salinas Dry Weather Storm Run Off	NPDES Storm Drain Sewer			1,800,000					1,800,000
9091 - Main Street Railroad Crossing Engineering and Transportation 1,292,472 215,000 3135 - FremonVEI Sausal Safe Routes Engineering and Transportation 1,292,472 1 215,000 1 1,292,472 1 1,292,472 1 1,292,472 1 2,292,000 1 1,292,472 1 2,292,000 2,395,000 2,395,000 1 1,292,472 1 2,292,000 2,292,000 2,292,000 2,202,000 2,202,000 2,202,000	9089 - N Sanborn Rd Impvts	Engineering and Transportation	1,573,000							1,573,000
9135 - Fremont/El Sausal Safe Routes Engineering and Transportation 7,292,472 9163 - Traffic Calming Improvements Engineering and Transportation 75,000 9206 - Homeless Warming Shelter Engineering and Transportation 74,600 9218 - Bardin Rd Safe Route to School Engineering and Transportation 74,600 9218 - EAlvin/Linwood/Maryal Routes Engineering and Transportation 50,000 696,000 3,614,000 2,395,000 2,395,000 2,487,000 9254 - Culvert Rehab Gavilan/Natividad Engineering and Transportation 50,000 350,000 370,000 3	9090 - W Alisal Complete Streets	Engineering and Transportation	310,000							310,000
9163 - Traffic Calming Improvements	9091 - Main Street Railroad Crossing	Engineering and Transportation			215,000					215,000
9206 - Homeless Warming Shelter Engineering and Transportation 74,600 9218 - Bardin Rd Safe Route to School Engineering and Transportation 120,000 696,000 3,614,000 2,395,000	9135 - Fremont/El Sausal Safe Routes	Engineering and Transportation	1,292,472							1,292,472
9218 - Bardin Rd Safe Route to School Engineering and Transportation 120,000 696,000 3,614,000 2,395,000 44,430,000 9219 - E Alvin/Linwood/Maryal Routes Engineering and Transportation 50,000 42,000 2,395,000 50,200 2,487,000 85,000 85,000 50,000 370,000 370,000 370,000 370,000 370,000 22,220,000 22,220,000 22,220,000 370,	9163 - Traffic Calming Improvements	Engineering and Transportation	75,000							75,000
9219 - E Alvin/Linwood/Maryal Routes Engineering and Transportation 50,000 42,000 2,395,000 - 2,487,000 85,000 85,000 85,000 85,000 85,000 85,000 85,000 85,000 85,000 9255 - City Bridges Rehab Engineering and Transportation 350,000 1,500,000 370,000 370,000 - 2,222,000 9262 - North Main Street Intersection Engineering and Transportation 260,782 585,500 500,310 - 260,782 260,782 <td< td=""><td>9206 - Homeless Warming Shelter</td><td>Engineering and Transportation</td><td>74,600</td><td></td><td></td><td></td><td></td><td></td><td></td><td>74,600</td></td<>	9206 - Homeless Warming Shelter	Engineering and Transportation	74,600							74,600
9254 - Culvert Rehab Gavilan/Natividad Engineering and Transportation 85,000 1,500,000 370,000 370,000 2,220,000 9255 - City Bridges Rehab Engineering and Transportation 350,000 1,500,000 370,000 370,000 2,220,000 9262 - North Main Street Intersection Engineering and Transportation 260,782 58,500 500,310 500,310 500,000 585,510 585,500 585,500 500,310 500,000 585,50	9218 - Bardin Rd Safe Route to School	Engineering and Transportation	120,000	696,000	3,614,000					4,430,000
9255 - City Bridges Rehab Engineering and Transportation 350,000 1,500,000 370,000 2,220,000 9262 - North Main Street Intersection Engineering and Transportation 260,782 500,310 500,310 585,810 585,810 9263 - Alisal Corridor Complete Sts Plan Engineering and Transportation 260,782 58,500 500,310 500,310 585,810 260,782 260,782 2260,782 2260,782 2260,782 2260,782 2260,782 58,500 58,500 58,500 58,500 279,000 20,000	9219 - E Alvin/Linwood/Maryal Routes	Engineering and Transportation	50,000		42,000	2,395,000				2,487,000
9262 - North Main Street Intersection Engineering and Transportation 85,500 500,310 588,810 9263 - Alisal Corridor Complete Sts Plan Engineering and Transportation 260,782 260,782 260,782 9275 - Runway 08/26 Rehab & Const Airport 58,500 58,500 20,000	9254 - Culvert Rehab Gavilan/Natividad	Engineering and Transportation			85,000					85,000
9263 - Alisal Corridor Complete Sts Plan Engineering and Transportation 260,782 260,000 200,000	9255 - City Bridges Rehab	Engineering and Transportation		350,000	1,500,000	370,000				2,220,000
9275 - Runway 08/26 Rehab & Const Airport 58,500 58,500 58,500 58,500 58,500 58,500 8,375 8,375 8,375 8,375 8,375 8,375 8,375 9279 - Homelessness Service Coordination Community Development 20,000 20,000 20,000 20,000 20,000 20,000 20,000 20,000 100,000 20,000 100,000 20,000<	9262 - North Main Street Intersection	Engineering and Transportation			85,500	500,310				585,810
9276 - Runway 8/26, 13/31 & Heliport Rehab Airport 8,375 9279 - Homelessness Service Coordination Community Development 20,000 485,000	9263 - Alisal Corridor Complete Sts Plan	Engineering and Transportation	260,782							260,782
9279 - Homelessness Service Coordination Community Development 20,000 20,000 20,000 20,000 20,000 100,000 9431 - Traffic Signal Coordination Engineering and Transportation 485,000 425,000 425,000 425,000 485,000	9275 - Runway 08/26 Rehab & Const	Airport		58,500						58,500
9431 - Traffic Signal Coordination Engineering and Transportation 485,000 9438 - Annual City Sts Rehab Program Engineering and Transportation 485,000 9579 - Police Vehicle Replacement Fleet/Equipment Maintenance 125,000 9588 - Fire Vehicles Fleet/Equipment Maintenance 234,240 9607 - Bicycle Lane Installations Street Maintenance 200,000 9670 - El Dorado Park Improvements Parks and Community Services 146,700 9769 - Rec Courts Resurface Parks and Community Services 146,700 9878 - Davis Rd Widen (Mkt to Blanco) Street Maintenance 146,950 9922 - Transit Improvements Engineering and Transportation 264,950 9924 - E Laurel Dr Improvements Engineering and Transportation 9951 - T/S Main St. & John St.	9276 - Runway 8/26, 13/31 & Heliport Rehab	Airport		8,375						8,375
9438 - Annual City Sts Rehab Program Engineering and Transportation 485,000 9579 - Police Vehicle Replacement Fleet/Equipment Maintenance 125,000 9588 - Fire Vehicles Fleet/Equipment Maintenance 234,240 9607 - Bicycle Lane Installations Street Maintenance 200,000 9670 - El Dorado Park Improvements Parks and Community Services 146,700 9769 - Rec Courts Resurface Parks and Community Services 400,000 400,000 200,000 9878 - Davis Rd Widen (Mkt to Blanco) Street Maintenance 1,750,000 4,000,000 200,000 5,750,000 9922 - Transit Improvements Engineering and Transportation 264,950 5,450,000 5,450,000 6,450,000 6,450,000 9951 - T/S Main St. & John St. Traffic Signals 669,000 5,500 5,750,000 6,450,000 5,750,000 6,450,000 5,750,000 6,450,000 5,750,000 5,750,000 5,750,000 5,750,000 5,750,000 5,750,000 5,750,000 5,750,000 5,750,000 5,750,000 5,750,000 5,750,000 5,750,000 5,750,000 5,750,000	9279 - Homelessness Service Coordination	Community Development			20,000	20,000	20,000	20,000	20,000	100,000
9579 - Police Vehicle Replacement Fleet/Equipment Maintenance 125,000 9588 - Fire Vehicles Fleet/Equipment Maintenance 234,240 9607 - Bicycle Lane Installations Street Maintenance 200,000 9670 - El Dorado Park Improvements Parks and Community Services 146,700 9769 - Rec Courts Resurface Parks and Community Services 400,000 400,000 200,000 9878 - Davis Rd Widen (Mkt to Blanco) Street Maintenance 1,750,000 4,000,000 200,000 1,000,000 9922 - Transit Improvements Engineering and Transportation 264,950 264,950 264,950 264,950 6,450,000 9951 - T/S Main St. & John St. Traffic Signals 669,000	9431 - Traffic Signal Coordination	Engineering and Transportation			425,000					425,000
9588 - Fire Vehicles Fleet/Equipment Maintenance 234,240 234,240 234,240 234,240 200,000 200,000 200,000 200,000 200,000 200,000 200,000 9670 - El Dorado Park Improvements Parks and Community Services 146,700 400,000 400,000 200,000 1,000,000 1,000,000 9878 - Davis Rd Widen (Mkt to Blanco) Street Maintenance 1,750,000 4,000,000 200,000 5,750,000 9922 - Transit Improvements Engineering and Transportation 264,950 264,950 264,950 264,950 6,450,000 <	9438 - Annual City Sts Rehab Program	Engineering and Transportation	485,000							485,000
9607 - Bicycle Lane Installations Street Maintenance 200,000 9670 - El Dorado Park Improvements Parks and Community Services 146,700 9769 - Rec Courts Resurface Parks and Community Services 400,000 400,000 200,000 1,000,000 9878 - Davis Rd Widen (Mkt to Blanco) Street Maintenance 1,750,000 4,000,000 5,750,000 9922 - Transit Improvements Engineering and Transportation 264,950 264,950 264,950 9924 - E Laurel Dr Improvements Engineering and Transportation 6,450,000 6,450,000 6,450,000 9951 - T/S Main St. & John St. Traffic Signals 669,000 669,000 669,000	9579 - Police Vehicle Replacement	Fleet/Equipment Maintenance	125,000							125,000
9670 - El Dorado Park Improvements Parks and Community Services 146,700 9769 - Rec Courts Resurface Parks and Community Services 400,000 400,000 200,000 1,000,000 9878 - Davis Rd Widen (Mkt to Blanco) Street Maintenance 1,750,000 4,000,000 5,750,000 9922 - Transit Improvements Engineering and Transportation 264,950 264,950 264,950 9924 - E Laurel Dr Improvements Engineering and Transportation 6,450,000 6,450,000 6,450,000 9951 - T/S Main St. & John St. Traffic Signals 669,000 669,000 669,000	9588 - Fire Vehicles	Fleet/Equipment Maintenance	234,240							234,240
9769 - Rec Courts Resurface Parks and Community Services 400,000 400,000 200,000 1,000,000 9878 - Davis Rd Widen (Mkt to Blanco) Street Maintenance 1,750,000 4,000,000 5,750,000 9922 - Transit Improvements Engineering and Transportation 264,950 264,950 9924 - E Laurel Dr Improvements Engineering and Transportation 6,450,000 5,750,000 9951 - T/S Main St. & John St. Traffic Signals 669,000 5,750,000	9607 - Bicycle Lane Installations	Street Maintenance	200,000							200,000
9878 - Davis Rd Widen (Mkt to Blanco) Street Maintenance 1,750,000 4,000,000 5,750,000 9922 - Transit Improvements Engineering and Transportation 264,950 264,950 9924 - E Laurel Dr Improvements Engineering and Transportation 6,450,000 6,450,000 9951 - T/S Main St. & John St. Traffic Signals 669,000 669,000	9670 - El Dorado Park Improvements	Parks and Community Services	146,700							146,700
9922 - Transit Improvements Engineering and Transportation 264,950 9924 - E Laurel Dr Improvements Engineering and Transportation 6,450,000 9951 - T/S Main St. & John St. Traffic Signals 669,000	9769 - Rec Courts Resurface	Parks and Community Services				400,000	400,000	200,000		1,000,000
9924 - E Laurel Dr Improvements Engineering and Transportation 6,450,000 6,450,000 9951 - T/S Main St. & John St. Traffic Signals 669,000 669,000	9878 - Davis Rd Widen (Mkt to Blanco)	Street Maintenance			1,750,000	4,000,000				5,750,000
9951 - T/S Main St. & John St. Traffic Signals 669,000	9922 - Transit Improvements	Engineering and Transportation	264,950							264,950
	9924 - E Laurel Dr Improvements	Engineering and Transportation			6,450,000					6,450,000
9952 - T/S Abbott St. & John St. Traffic Signals 416,300	9951 - T/S Main St. & John St.	Traffic Signals			669,000					669,000
	9952 - T/S Abbott St. & John St.	Traffic Signals			416,300					416,300

CIP	Department	PrevYrs.	17-18	18-19	19-20	20-21	21-22	22-23	Total Years
9953 - T/S Front St. & John St.	Traffic Signals			434,470					434,470
9954 - T/S Front St. & Alisal St.	Traffic Signals			257,000					257,000
9961 - Energy Miser Appliances/Lights	Facilities Maintenance			215,000					215,000
9966 - Double Pane Windows	Facilities Maintenance			750,000					750,000
9967 - Weatherization City Facilities	Facilities Maintenance			3,000,000					3,000,000
9981 - Constitution Blvd Roadway Repair	Engineering and Transportation	160,513							160,513
Spec Const Asst Fund-State & Fed Total		5,392,257	1,132,875	21,873,270	7,705,310	440,000	240,000	40,000	36,823,712
Spec Const Asst Fund-Others									
9063 - Downtown Parking Mgmt Plan	Downtown Parking	50,000							50,000
9070 - 2010-Chinatown Rebound Update	Community Development	197,000							197,000
9091 - Main Street Railroad Crossing	Engineering and Transportation				500,000	6,000,000			6,500,000
9093 - Permit Ctr Technology Upgrades	Community Development	175,000	185,000	85,000	85,000	110,000	110,000	110,000	860,000
9120 - Monte Bella Subdivsion Improvements	Engineering and Transportation	75,000							75,000
9153 - Vibrancy-Downtown Traffic/Parking Study	Engineering and Transportation	110,000		100,000					210,000
9156 - Housing Land Acquisition Fund	Community Development			50,000	50,000	60,000	65,000	65,000	290,000
9163 - Traffic Calming Improvements	Engineering and Transportation	10,000							10,000
9166 - New El Gabilan Library	Library		1,400,000	3,000,000	5,140,000				9,540,000
9173 - Davis Rd Imp East Laurel Dr to Rossi St	Street Maintenance	70,000		900,000					970,000
9177 - Gabilan Creek Fish Ladder	Engineering and Transportation			768,000					768,000
9178 - FGA W Area-Plan Application	Engineering and Transportation			2,610,000	2,610,000	2,610,000	2,610,000		10,440,000
9184 - Energy-Related Impvts City Facilities	Facilities Maintenance	1,520,900				289,200	289,200	289,200	2,388,500
9210 - Fire Command/Staff Vehicles	Fleet/Equipment Maintenance			150,000					150,000
9230 - Vibrancy Plan Infrastructure	Engineering and Transportation			100,000					100,000
9236 - Division Street Plan	Engineering and Transportation	112,500							112,500
9250 - Police Body Worn Cameras	Police	100,600							100,600
9260 - Reimbursable Disaster Events	Administration		50,000						50,000
9280 - T/S Buckhorn and Sanborn	Traffic Signals			100,000					100,000
9281 - T/S Boronda and Falcon	Traffic Signals	700,000							700,000
9344 - Safety Radio-2007 COPS (NGEN)	Police	63,250							63,250
9346 - Natividad Creek Community Park	Parks and Community Services	460,000							460,000


CIP	Department	PrevYrs.	17-18	18-19	19-20	20-21	21-22	22-23	Total Years
9357 - Building Permit System	Community Development	1,010,000	50,000	50,000	50,000	50,000	50,000	50,000	1,310,000
9358 - T/S Williams Rd & Garner Av	Traffic Signals	48,500							48,500
9438 - Annual City Sts Rehab Program	Engineering and Transportation	1,100,000							1,100,000
9510 - E Boronda Rd Widening Impvts	Engineering and Transportation	473,000							473,000
9527 - Fire Safety Gear & Equipment	Fire	100,000		50,000	50,000	50,000	50,000	50,000	350,000
9540 - Fire Apparatus Repl Leases	Fleet/Equipment Maintenance	1,791,900		150,000	190,700	538,600	424,200	340,100	3,435,500
9612 - City Hall Improvements	Facilities Maintenance			2,000,000					2,000,000
9701 - General Plan	Community Development	250,000	200,000	150,000	180,000	150,000	125,000	125,000	1,180,000
9712 - Sherwood Hall Repairs-Carpet	Facilities Maintenance			2,000,000					2,000,000
9769 - Rec Courts Resurface	Parks and Community Services	3,400							3,400
9951 - T/S Main St. & John St.	Traffic Signals			21,700					21,700
9952 - T/S Abbott St. & John St.	Traffic Signals			39,700					39,700
9953 - T/S Front St. & John St.	Traffic Signals			15,530					15,530
9954 - T/S Front St. & Alisal St.	Traffic Signals			8,000					8,000
9955 - T/S US 101 SB Ramp at Market	Traffic Signals			10,200					10,200
9956 - T/S US 101 NB Ramp at Kern St.	Traffic Signals			10,100					10,100
9957 - T/S US 101 SB Ramp at John St.	Traffic Signals				19,600				19,600
9958 - T/S US 101 NB Ramp@John & Wood	Traffic Signals				17,400				17,400
9970 - El Gabilan Expansion	Library	25,000							25,000
9989 - Self-Contained Breathing Apparatus	Fire	230,016		9,000	9,000	9,000	9,000	9,000	275,016
9993 - Sherwood Park Tennis Court Imp	Engineering and Transportation	29,000							29,000
Spec Const Asst Fund-Others Total		8,705,066	1,885,000	12,377,230	8,901,700	9,866,800	3,732,400	1,038,300	46,506,496
Debt Service-1997 COPs									
9853 - Priority 1 Sanitary Sewer Line	Sanitary Sewer		1,600,000	500,000	450,000	2,000,000	340,000		4,890,000
Debt Service-1997 COPs Total			1,600,000	500,000	450,000	2,000,000	340,000		4,890,000
Debt Service-Energy Impvts									
9184 - Energy-Related Impvts City Facilities	Facilities Maintenance	24,482,600							24,482,600
Debt Service-Energy Impvts Total		24,482,600							24,482,600

CIP	Department	PrevYrs.	17-18	18-19	19-20	20-21	21-22	22-23	Total Years
2014 COP Consolidation									
9904 - New Police Facility	Police			50,474,900					50,474,900
2014 COP Consolidation Total				50,474,900					50,474,900
Downtown Parking District									
9064 - Monterey St Garage Improvements	Downtown Parking			127,100	76,900	77,900	78,900	2,000	362,800
9066 - Salinas St Security Camera	Downtown Parking			12,500					12,500
9106 - Parking Lot Resurfacing	Downtown Parking	20,000		75,000		75,000		75,000	245,000
9172 - Reconstruct Parking Lot #16	Engineering and Transportation	66,000							66,000
9395 - Monterey Garage Improvements	Downtown Parking	30,000		31,000					61,000
Downtown Parking District Total		116,000		245,600	76,900	152,900	78,900	77,000	747,300
Assistance to Firefighter Grant									
9989 - Self-Contained Breathing Apparatus	Fire	810,350							810,350
Assistance to Firefighter Grant Total		810,350							810,350
HSA-Affordable Housing									
9063 - Downtown Parking Mgmt Plan	Downtown Parking	73,700							73,700
HSA-Affordable Housing Total		73,700							73,700
Assessment Districts-Projects									
9346 - Natividad Creek Community Park	Parks and Community Services	300,000							300,000
9454 - Lower Natividad Creek Park	Parks and Community Services	327,700							327,700
9867 - Martella St/Preston St Assessment Dist.	Street Maintenance			712,500					712,500
Assessment Districts-Projects Total		627,700		712,500					1,340,200
Successor Agency-Administration									
9236 - Division Street Plan	Engineering and Transportation	112,500							112,500
Successor Agency-Administration Total	3 0	112,500							112,500
•									

First Five Monterey County

CIP	Department	PrevYrs.	17-18	18-19	19-20	20-21	21-22	22-23	Total Years
9246 - Alisal Vibrancy Plan (EDE Implem)	Community Development	200,000							200,000
First Five Monterey County Total		200,000							200,000
Steinbeck COP									
9052 - Women's Club Upgrade	Engineering and Transportation	400,000							400,000
9265 - Freight Building Renovation	Engineering and Transportation		275,000						275,000
Steinbeck COP Total	,	400,000	275,000						675,000
Measure X Transportation Safety									
9051 - Street Lights Master Plan	Engineering and Transportation			105,000					105,000
9071 - Williams Rd U.D./Street/Streetscape	Engineering and Transportation		100,000	1,500,000					1,600,000
9088 - Mortensen, Mercer & Skyway Blvd Imp.	Engineering and Transportation		70,000	150,000	150,000	150,000			520,000
9105 - Street Trees Planting	Street Maintenance		100,000	100,000	100,000	100,000	100,000	100,000	600,000
9117 - Sanborn Rd/US 101 Impvts	Engineering and Transportation		300,000	100,000					400,000
9163 - Traffic Calming Improvements	Engineering and Transportation		500,000	200,000	200,000				900,000
9216 - ADA Pdestrian Ramp Installation	Engineering and Transportation		200,000	205,000	200,000	205,000	200,000	205,000	1,215,000
9218 - Bardin Rd Safe Route to School	Engineering and Transportation			2,000,000					2,000,000
9219 - E Alvin/Linwood/Maryal Routes	Engineering and Transportation		180,000						180,000
9220 - E Laurel Dr Sidewalk & Lights	Engineering and Transportation		900,000	600,000	4,800,000				6,300,000
9224 - Chinatown Renewal Street	Engineering and Transportation		195,000						195,000
9253 - ADA Traffic Signal Upgrades	Engineering and Transportation		25,000	100,000	50,000	100,000	50,000	100,000	425,000
9254 - Culvert Rehab Gavilan/Natividad	Engineering and Transportation		145,000						145,000
9267 - Streetlight Installation	Engineering and Transportation		75,000	780,000	75,000	780,000			1,710,000
9268 - T/S E Laurel and St Edwards	Engineering and Transportation		1,050,000						1,050,000
9277 - Bardin Road & Sanitary Sewer Impvts	Engineering and Transportation		165,000	3,160,000					3,325,000
9438 - Annual City Sts Rehab Program	Engineering and Transportation		600,000	600,000	600,000	600,000	500,000	500,000	3,400,000
9510 - E Boronda Rd Widening Impvts	Engineering and Transportation		3,125,000	21,875,000					25,000,000
9607 - Bicycle Lane Installations	Street Maintenance		60,000	60,000	60,000	60,000	60,000	60,000	360,000
9720 - Sidewalk & Drainage Repairs	Street Maintenance		2,000,000	2,000,000	2,000,000	2,000,000	2,000,000	2,000,000	12,000,000
9775 - Street Median Landscaping	Street Maintenance		100,000						100,000
9976 - Circle Drive	Street Maintenance		1,000,000						1,000,000

CIP	Department	PrevYrs.	17-18	18-19	19-20	20-21	21-22	22-23	Total Years
9981 - Constitution Blvd Roadway Repair	Engineering and Transportation		1,067,000						1,067,000
Measure X Transportation Safety Total			11,957,000	33,535,000	8,235,000	3,995,000	2,910,000	2,965,000	63,597,000
Homeless Emergency Solutions Grant 9279 - Homelessness Service Coordination	Community Development			70,000	70,000	70,000	70,000	70,000	350,000
Homeless Emergency Solutions Grant Total				70,000	70,000	70,000	70,000	70,000	350,000
SB1 Road Maint & Rehab 9981 - Constitution Blvd Roadway Repair	Engineering and Transportation		1,113,000						1,113,000
SB1 Road Maint & Rehab Total			1,113,000						1,113,000
Grand Total		144,562,830	34,906,130	152,048,900	51,137,410	31,726,100	21,699,900	29,353,900	465,435,170



Administration

Fund / CIP - Project Name	PrevYrs.	17-18	18-19	19-20	20-21	21-22	22-23	Total Years
9102 - PCs & Networking	610,500	150,000	100,000	100,000	100,000	100,000	100,000	1,260,500
9108 - Fiber Connectivity & Virtual Desktop	634,000							634,000
9131 - City Web Page	151,200							151,200
9146 - Financial & HR Magmt ERP System	1,245,895							1,245,895
9159 - Network Equipment Upgrades	125,000	70,000	50,000	50,000	50,000	50,000	50,000	445,000
9160 - Wireless Network Coverage	91,500	10,000	10,000	50,000				161,500
9252 - Digital NEST	50,000	50,000						100,000
9260 - Reimbursable Disaster Events		50,000						50,000
9264 - Salinas Valley Sector-Based Interm		116,517	120,000					236,517
9684 - Copier Rental Program	801,683	80,000	80,000	80,000	80,000	80,000	80,000	1,281,683
Grand Total	3,709,778	526,517	360,000	280,000	230,000	230,000	230,000	5,566,295

Project: PCs & Networking

Department: Administration Department

Project Number: 9102

Project Description and Location:

City Hall. Replace and upgrade Windows Vista desktops with Virtual Desktops. Upgrade current Virtual Desktops with same version of Windows and Office.

Completion Schedule: Start Date 01 JUL 2014 Completion Date 30 JUN 2023

Estimated Annual Operating Budget Cost/Savings									
Personnel	Equipment/Supplies	Maintenance	Other						
	l Costs <savings>: avings> Will Occur:</savings>								

Fiscal Impact:

FY 2015-16. Desktop replacements will cost \$100,000. Citrix Licenses \$45,000. Windows and Office Licenses \$100,000. Servers \$50,000. Virtualization \$20,000. FY 2016-17 Citrix licenses \$45,000. Windows and Office Licenses \$100,000.

PROJECT COSTS	Prior Years	17-18	18-19	19-20	20-21	21-22	22-23	TOTAL
External Services 1. Other Professional Services	30,000							30,000
Internal Services								
Construction/Acquistion 1. Computer Equipment	280,000	150,000	100,000	100,000	100,000	100,000	100,000	930,000
Other Project Costs 1. Computer Software 2. Other Outside Services	259,000 41,500							259,000 41,500
TOTAL COST	610,500	150,000	100,000	100,000	100,000	100,000	100,000	1,260,500

PROJECT FUNDING	Prior Years	17-18	18-19	19-20	20-21	21-22	22-23	TOTAL
General Fund Measure G Fund	30,000 580,500	150,000	100,000	100,000	100,000	100,000	100,000	30,000 1,230,500
TOTAL FUNDING	610,500	150,000	100,000	100,000	100,000	100,000	100,000	1,260,500

Project: Fiber Connectivity & Virtual Desktop

Department: Administration Department

Project Number: 9108

Project Description and Location:

Upgrade to fiber connectivity (\$160,000) to all outlying City facilities by contracting with AT&T to run fiber connections at 50 Mbps to all of the outlying facilities, providing connections speeds approximately 30 times faster than current speed; Virtual Desktop Deployment running Windows 7 (\$330,000); Fiber Optic Feasibility Study (\$20,000) and funding of the Enterprise resource Planning (ERP) Financial Systems Upgrade (\$124,000).

Estimated Annual Operating Budget Cost/Savings			Fiscal I Project fu					
Personnel Equipment/Supplies	Maintenance	Other	Troject ic	naca with Gene	ciai i ana canyo	TVCI TUITUS ITOTII	111 2012 10.	
Estimated Annual Costs < Savings >: Date Costs < Savings > Will Occur:								
DDO IFOT OOCTO	D: V	17.10	10.10	10.00	00.01	04.00	00.00	TOTAL

PROJECT COSTS	Prior Years	17-18	18-19	19-20	20-21	21-22	22-23	TOTAL
External Services 1. Other Professional Services 2. Other Professional Services 3. Other Professional Services	160,000 330,000 124,000							160,000 330,000 124,000
Internal Services 1. Regular Pay	20,000							20,000
Construction/Acquistion								
Other Project Costs								
TOTAL COST	634,000							634,000

PROJECT FUNDING	Prior Years	17-18	18-19	19-20	20-21	21-22	22-23	TOTAL
1. General Fund Carryover FY 2012-13	634,000							634,000
TOTAL FUNDING	634,000							634,000

Project: City Web Page

Department: Administration Department

Project Number: 9131

Project Description and Location:

Project provides for the redesign of the City of Salinas web page. The City's current web page was implemented in 2008 and is outdated. Project also provides for Spanish translation of portions of the web site.

Estimated Annual Operating Budget Cost/Savings	Fiscal Impact: During mid-year of 15-16, \$80,000 was allocated using Measure G funds.	
Personnel Equipment/Supplies Maintenance	Other Other	
Estimated Annual Costs < Savings > : Date Costs < Savings > Will Occur:		

PROJECT COSTS	Prior Years	17-18	18-19	19-20	20-21	21-22	22-23	TOTAL
External Services 1. Other Professional Services	115,500							115,500
Internal Services								
Construction/Acquistion 1. Computer Equipment	30,700							30,700
Other Project Costs 1. Contingencies	5,000							5,000
TOTAL COST	151,200							151,200

PROJECT FUNDING	Prior Years	17-18	18-19	19-20	20-21	21-22	22-23	TOTAL
Measure V Funds Measure G Fund	71,200 80,000							71,200 80,000
TOTAL FUNDING	151,200							151,200

Project: Financial & HR Magmt ERP System

Department: Administration Department

Project Number: 9146

Project Description and Location:

This project provides a comprehensive, fully integrated, cost effective, government specific technology application to support the City's budgeting, purchasing, payroll, accounting, human resources management, a suite of e-services for our customers through enhanced online processing.

Estimated Annual Operating Budget Cost/Savings	Fiscal Impact:
Personnel Equipment/Supplies Maintenance Other	The solution and system will provide all departments with usable and user friendly functionality, efficient electronic paperless workflow and approvals, easy access to information, and replacement of our existing failing system that is about 30 years
Estimated Annual Costs <savings>:</savings>	old.
Date Costs <savings> Will Occur:</savings>	

PROJECT COSTS	Prior Years	17-18	18-19	19-20	20-21	21-22	22-23	TOTAL
External Services 1. Professional Services	263,095							263,095
Internal Services 1. Temporary Payroll	89,000							89,000
Construction/Acquistion 1. Computer Equipment 2. Computer Software	57,000 760,614							57,000 760,614
Other Project Costs 1. Contingencies	76,186							76,186
TOTAL COST	1,245,895							1,245,895

PROJECT FUNDING	Prior Years	17-18	18-19	19-20	20-21	21-22	22-23	TOTAL
1. General Fund	1,245,895							1,245,895
TOTAL FUNDING	1,245,895							1,245,895

Project: Network Equipment Upgrades

Department: Administration Department

Project Number: 9159

Project Description and Location:

Upgrade network equipment at City Hall, Library Buildings, City Yard, Recreation-Park Facilities.

Completion Schedule: Start Date 01 AUG 2014 Completion Date 31 DEC 2023

Estimated Annual Operating Budget Cost/Savings	Fiscal Impact:
Personnel Equipment/Supplies Maintenance Other	Increase operational efficiencies through improved network performance for PC desktops.
Estimated Annual Costs < Savings>:	
Date Costs <savings> Will Occur:</savings>	

PROJECT COSTS	Prior Years	17-18	18-19	19-20	20-21	21-22	22-23	TOTAL
External Services 1. Other Professional Services	25,000	20,000	10,000	10,000	10,000	10,000	10,000	95,000
Internal Services								
Construction/Acquistion 1. Computer Equipment	100,000	50,000	40,000	40,000	40,000	40,000	40,000	350,000
Other Project Costs								
TOTAL COST	125,000	70,000	50,000	50,000	50,000	50,000	50,000	445,000

PROJECT FUNDING	Prior Years	17-18	18-19	19-20	20-21	21-22	22-23	TOTAL
General Fund Measure G Fund	5,000 120,000	70,000	50,000	50,000	50,000	50,000	50,000	5,000 440,000
TOTAL FUNDING	125,000	70,000	50,000	50,000	50,000	50,000	50,000	445,000

Project: Wireless Network Coverage

Department: Administration Department

Project Number: 9160

Project Description and Location:

City Hall, Police Department, Permit Center Buildings. Provide wireless net. The hardware should be upgraded every three years.

Estimated Annual Operating Budget Cost/Savings	Fiscal Impact: Funded during FY 2011-12 Mid-year review with General Fund resources.
Personnel Equipment/Supplies Maintenance Other	ranada aanng 11 2011 12 mia your torion man contra rana totoanote.
Estimated Annual Costs < Savings>: Date Costs < Savings> Will Occur:	

PROJECT COSTS	Prior Years	17-18	18-19	19-20	20-21	21-22	22-23	TOTAL
External Services								
Internal Services								
Construction/Acquistion								
Computer Equipment Computer Software	73,500 18,000	10,000	10,000	50,000				143,500 18,000
								,
Other Project Costs								
TOTAL COST	91,500	10,000	10,000	50,000				161,500

PROJECT FUNDING	Prior Years	17-18	18-19	19-20	20-21	21-22	22-23	TOTAL
General Fund Measure G Fund	41,500 50,000	10,000	10,000	50,000				41,500 120,000
TOTAL FUNDING	91,500	10,000	10,000	50,000				161,500

Project: Digital NEST

Department: Administration Department

Project Number: 9252

Project Description and Location:

Provide support to assist in the establishment of a Digital NEST program in Salinas to provide training and facilities to assist youth in obtaining skills in technology.

Estimated Annual Operating Budget Cost/Savings	Fiscal Impact:
Personnel Equipment/Supplies Maintenance Oth	
Estimated Annual Costs < Savings>: Date Costs < Savings> Will Occur:	

PROJECT COSTS	Prior Years	17-18	18-19	19-20	20-21	21-22	22-23	TOTAL
External Services 1. Other Professional Services	50,000	50,000						100,000
Internal Services								
Construction/Acquistion								
Other Project Costs								
TOTAL COST	50,000	50,000						100,000

PROJECT FUNDING	Prior Years	17-18	18-19	19-20	20-21	21-22	22-23	TOTAL
1. Measure G Fund	50,000	50,000						100,000
TOTAL FUNDING	50,000	50,000						100,000

Project: Reimbursable Disaster Events

Department: Administration Department

Project Number: 9260

Project Description and Location:

This project tracks expenses incurr during a disaster event with the purpose of future reimbursement from Federal and State Agencies.

Estimated Annual Operating Budget Cost/Savings	Fiscal Impact:
Personnel Equipment/Supplies Maintenance	Other
Estimated Annual Costs < Savings>: Date Costs < Savings> Will Occur:	

PROJECT COSTS	Prior Years	17-18	18-19	19-20	20-21	21-22	22-23	TOTAL
External Services								
Internal Services								
1. Regular Pay		50,000						50,000
Construction/Acquistion								
Other Project Costs								
TOTAL COST		50,000						50,000

PROJECT FUNDING	Prior Years	17-18	18-19	19-20	20-21	21-22	22-23	TOTAL
1. Spec Const Asst Fund-Others Disaster Rei		50,000						50,000
TOTAL FUNDING		50,000						50,000

Project: Salinas Valley Sector-Based Interm

Department: Administration Department

Project Number: 9264

Project Description and Location:

Funding of Sector-Based Intermediary Partnership to support Agtech and Healthcare sectors. Partners with Hartnell College and cities of Gonzales, Soledad, Greenfield and King City, per MOU approved by all parties.

Estimated Annual Operating Budget Cost/Savings	Fiscal Impact:
Personnel Equipment/Supplies Maintenance	Other
Estimated Annual Costs < Savings>: Date Costs < Savings> Will Occur:	

PROJECT COSTS	Prior Years	17-18	18-19	19-20	20-21	21-22	22-23	TOTAL
External Services 1. Professional Services		116,517	120,000					236,517
Internal Services								
Construction/Acquistion								
Other Project Costs								
TOTAL COST		116,517	120,000					236,517

PROJECT FUNDING	Prior Years	17-18	18-19	19-20	20-21	21-22	22-23	TOTAL
1. General Fund		116,517	120,000					236,517
TOTAL FUNDING		116,517	120,000					236,517

Project: Copier Rental Program

Department: Administration Department

Project Number: 9684


Project Description and Location:

Project provides for a lease replacement copier in Central Services and rented copiers for City departments.

Estimated Annual Operating Budget Cost/Savings	Fiscal Impact:
Personnel Equipment/Supplies Maintenance Other	Copiers are being rented over a three year cycle at which time they have no value. Renting copiers reduces maintenance costs. Projects has enough funding during FY 16-17 that does not require an investment this year.
Estimated Annual Costs < Savings >:	
Date Costs < Savings > Will Occur:	

PROJECT COSTS	Prior Years	17-18	18-19	19-20	20-21	21-22	22-23	TOTAL
External Services								
Internal Services								
Construction/Acquistion								
1. Equipment Rent	801,683	80,000	80,000	80,000	80,000	80,000	80,000	1,281,683
Other Project Costs								
-								
TOTAL COST	801,683	80,000	80,000	80,000	80,000	80,000	80,000	1,281,683

PROJECT FUNDING	Prior Years	17-18	18-19	19-20	20-21	21-22	22-23	TOTAL
1. General Fund	801,683	80,000	80,000	80,000	80,000	80,000	80,000	1,281,683
TOTAL FUNDING	801,683	80,000	80,000	80,000	80,000	80,000	80,000	1,281,683



Airport

Fund / CIP - Project Name	PrevYrs.	17-18	18-19	19-20	20-21	21-22	22-23	Total Years
9083 - Airport Electrical Upgrades	371,500			·	·	·	·	371,500
9101 - Airport ALP Update & Narrative Report	180,000							180,000
9275 - Runway 08/26 Rehab & Const		1,315,000						1,315,000
9276 - Runway 8/26, 13/31 & Heliport Rehab		167,500						167,500
9404 - Airport Tree Removal	87,500	10,000						97,500
Grand Total	639,000	1,492,500						2,131,500

Project: Airport Electrical Upgrades

Department: Airport Division

Project Number: 9083

Project Description and Location:

Airport Electrical Upgrades in the airport operation area may be completed in two-phased depending on FAA funding level. The PMMP provides critical pavement data that the airport and FAA uses for prioritizing pavement projects and eligibility for future pavement grants funded by the FAA. FY 2016-17 funding will fund phase I and FY 2017-18 will fund phase II.

Estimated Annual Operating Budget Cost/Savings	Fiscal Impact: The project is funded by FAA grant 3-06-0206-025. The grant funds 90% of the
Personnel Equipment/Supplies Maintenance Other	
Estimated Annual Costs < Savings > : Date Costs < Savings > Will Occur:	

PROJECT COSTS	Prior Years	17-18	18-19	19-20	20-21	21-22	22-23	TOTAL
External Services 1. Other Professional Services	111,000							111,000
Internal Services 1. Regular Pay	15,500							15,500
Construction/Acquistion 1. Improvements	220,000							220,000
Other Project Costs 1. Administrative Overhead 2. Contingencies	12,500 12,500							12,500 12,500
TOTAL COST	371,500							371,500

PROJECT FUNDING	Prior Years	17-18	18-19	19-20	20-21	21-22	22-23	TOTAL
 Special Aviation Fund-Federal Municipal Airport Fund 	334,350 37,150							334,350 37,150
TOTAL FUNDING	371,500							371,500

Project: Airport ALP Update & Narrative Report

Department: Airport Division

Project Number: 9101

Project Description and Location:
Update the 2010 Salinas Municipal Airport ALP Update and Narrative Report.

Start Date **Completion Date** Completion Schedule: 30 AUG 2017 31 OCT 2014

Estimated Annual Operating Budget Cost/Savings	Fiscal Impact:
Personnel Equipment/Supplies Maintenance Other	The planning document update is funded by FAA grant 3-06-0206-023. the grant funds 90% of the poroject with the Airport Enterprse contributing a 10% match.
Estimated Annual Costs < Savings>: Date Costs < Savings> Will Occur:	

PROJECT COSTS	Prior Years	17-18	18-19	19-20	20-21	21-22	22-23	TOTAL
External Services 1. Other Professional Services	150,000							150,000
Internal Services								
Construction/Acquistion								
Other Project Costs 1. Administrative Overhead 2. Contingencies	15,000 15,000							15,000 15,000
TOTAL COST	180,000							180,000

PROJECT FUNDING	Prior Years	17-18	18-19	19-20	20-21	21-22	22-23	TOTAL
 Federal Aid - Airport Special Aviation - Cabbott & Forbes 	150,000 30,000							150,000 30,000
TOTAL FUNDING	180,000							180,000

DDO IFCT COCTO

Project: Runway 08/26 Rehab & Const

Department: Airport Division

Project Number: 9275

Project Description and Location:

Rehabilitate RWY 08/26 pavement at the Salinas Municipal Airport. Project includes routing can crack fill, pavement rejuvanant, remarking Runway and replacement of runway signs due to new magnetic runway heading.

Completion Schedule: Start Date 01 MAR 2018 Completion Date 30 JUN 2019

Estimated Annual Operating Budget Cost/Savings									
Personnel	Equipment/Supplies	Maintenance	Other						
	l Costs <savings>: avings> Will Occur:</savings>								

Fiscal Impact:

Project will be funded by FAA grant 3-06-0206-027. The grant funds 90% of the project with the Airport Enterprise contributing a 10% match. If CalTrans funds are available, the Airport Enterprise matching component would be reduced by 5% with CalTrans matching of 5% of Federal grant amount.

PROJECT COSTS	Prior Years	17-18	18-19	19-20	20-21	21-22	22-23	TOTAL
External Services 1. Professional Services		100,000						100,000
Internal Services								
Construction/Acquistion 1. Improvements		1,200,000						1,200,000
Other Project Costs 1. Administrative Overhead		15,000						15,000
TOTAL COST		1,315,000						1,315,000

PROJECT FUNDING	Prior Years	17-18	18-19	19-20	20-21	21-22	22-23	TOTAL
 Special Aviation Fund-Federal Cabbott & Forbes CalTrans Div Aeronautics 		1,170,000 86,500 58,500						1,170,000 86,500 58,500
TOTAL FUNDING		1,315,000						1,315,000

Project: Runway 8/26, 13/31 & Heliport Rehab

Department: Airport Division

Project Number: 9276

Project Description and Location:

Design and Engineering Services for the RWY 08/26, 13/31, Heliport Pavement Rehabilitation for federally funded project at the Salinas Municipal Airport.

Completion Schedule: Start Date 01 JUL 2017 Completion Date 30 JUN 2018

Estimated An	nual Operating Budge	et Cost/Savings	
Personnel	Equipment/Supplies	Maintenance	Other
	Costs <savings>: avings> Will Occur:</savings>		

Fiscal Impact:

Project will be funded by FAA grant 3-06-0206-027. The grant funds 90% of the project with the Airport Enterprise contributing a 10% match. If CalTrans funds are available, the Airport Enterprise matching component would be reduced by 5% with CalTrans matching of 5% of Federal grant amount

PROJECT COSTS	Prior Years	17-18	18-19	19-20	20-21	21-22	22-23	TOTAL
External Services 1. Professional Services		160,000						160,000
Internal Services								
Construction/Acquistion								
Other Project Costs 1. Administrative Overhead		7,500						7,500
TOTAL COST		167,500						167,500

PROJECT FUNDING	Prior Years	17-18	18-19	19-20	20-21	21-22	22-23	TOTAL
 Special Aviation Fund-Federal Airport Enterprise Fund CalTrans Division of Aeronautics 		150,750 8,375 8,375						150,750 8,375 8,375
TOTAL FUNDING		167,500						167,500

Project: Airport Tree Removal

Department: Airport Division

Project Number: 9404

Project Description and Location:

Remove trees from airport property and removal of trees that affect airport approaches and surrounding airspace.

Estimated Annual Operating Budget Cost/Savings	Fiscal Impact: Project costs are funded by the airport special aviation fund.
Personnel Equipment/Supplies Maintenance Othe	Troject costs are randed by the disport special aviation rand.
Estimated Annual Costs < Savings > : Date Costs < Savings > Will Occur:	

PROJECT COSTS	Prior Years	17-18	18-19	19-20	20-21	21-22	22-23	TOTAL
External Services 1. Other Outside Services	10,000	10,000						20,000
Internal Services 1. Regular Pay 2. Administrative Overhead	5,000 7,500							5,000 7,500
Construction/Acquistion 1. Improvements	60,000							60,000
Other Project Costs 1. Contingencies	5,000							5,000
TOTAL COST	87,500	10,000						97,500

PROJECT FUNDING	Prior Years	17-18	18-19	19-20	20-21	21-22	22-23	TOTAL
Airport Fund Special Aviation Fund-Cabbot & Forbes	87,500	10,000						87,500 10,000
TOTAL FUNDING	87,500	10,000						97,500

Community Development

Fund / CIP - Project Name	PrevYrs.	17-18	18-19	19-20	20-21	21-22	22-23	Total Years
9041 - Inclusionary Housing Ordinance Update	120,000							120,000
9042 - Farmworker Housing Study	120,000	25,000	125,000					270,000
9070 - 2010-Chinatown Rebound Update	197,000	31,920						228,920
9093 - Permit Ctr Technology Upgrades	175,000	185,000	85,000	85,000	110,000	110,000	110,000	860,000
9136 - ED Element Adoption & Impl	439,500			181,700	193,500	201,700	201,700	1,218,100
9156 - Housing Land Acquisition Fund	250,000	200,000	330,000	380,000	380,000	375,000	375,000	2,290,000
9215 - HUD Consolidated Plan							310,000	310,000
9229 - Downtown Vibrancy Zone Changes	275,000							275,000
9245 - ED Element GPA/EIR	350,000							350,000
9246 - Alisal Vibrancy Plan (EDE Implem)	485,000	25,700	50,700	25,700	25,700			612,800
9247 - ED Element - Proj Mgmt EDE Impl	185,500							185,500
9279 - Homelessness Service Coordination			90,000	90,000	90,000	90,000	90,000	450,000
9357 - Building Permit System	1,010,000	50,000	50,000	50,000	50,000	50,000	50,000	1,310,000
9701 - General Plan	445,000	500,000	600,000	610,000	350,000	125,000	125,000	2,755,000
Grand Total	4,052,000	1,017,620	1,330,700	1,422,400	1,199,200	951,700	1,261,700	11,235,320

Project: Inclusionary Housing Ordinance Update

Department: Community Development

Project Number: 9041

Project Description and Location:

The Inclusionary Housing Ordinances adopted in 2006, requires a 5-year review/update and a recent Supreme Court decision invalidates the rent restriction provisions. The review/update requires a financial study/evaluation of alternatives.

Estimated Annual Operating Budget Cost/Savings	Fiscal Impact:
Personnel Equipment/Supplies Maintenance	ther
Estimated Annual Costs <savings>: Date Costs <savings> Will Occur:</savings></savings>	

PROJECT COSTS	Prior Years	17-18	18-19	19-20	20-21	21-22	22-23	TOTAL
External Services 1. Other Professional Services 2. Legal Services	50,000							50,000
Internal Services 1. Regular Pay	50,000							50,000
Construction/Acquistion								
Other Project Costs 1. Contingencies 2. Training/Conferences/Meetings	20,000							20,000
TOTAL COST	120,000							120,000

PROJECT FUNDING	Prior Years	17-18	18-19	19-20	20-21	21-22	22-23	TOTAL
1. General Fund	120,000							120,000
TOTAL FUNDING	120,000							120,000

PROJECT COSTS

Project: Farmworker Housing Study

Department: Community Development

Prior Years

Project Number: 9042

Project Description and Location:

19-20

Per City Council action on the Housing Element, the City staff is to undertake a Farmworker Housing Study to understand the population's unique needs and better calibrate new housing production accordingly. The study will be used to generate support and housing investments for Farmworkers living in Salinas.

Completion Schedule: Start Date 01 MAR 2015 Completion Date 30 JUN 2017

21-22

22-23

ΤΩΤΔΙ

20-21

Estimated Annual Operating Budget Cost/Savings	Fiscal Impact: A small amount of funding (\$20,000) was allocated at mid-year to attract possible
Personnel Equipment/Supplies Maintenance Other	funding partners and release an RFP to determine real costs.
Estimated Annual Costs < Savings>: Date Costs < Savings> Will Occur:	

18-19

17-18

THOULGT COOTS	Filoi Teals	17-10	10-13	13-20	20-21	21-22	22-23	IOIAL
External Services 1. Other Professional Services	120,000	25,000	125,000					270,000
Internal Services								
Construction/Acquistion								
Other Project Costs								
TOTAL COST	120,000	25,000	125,000					270,000

PROJECT FUNDING	Prior Years	17-18	18-19	19-20	20-21	21-22	22-23	TOTAL
Measure G Fund Other Grant Sources	120,000	25,000	125,000					145,000 125,000
TOTAL FUNDING	120,000	25,000	125,000					270,000

Project: 2010-Chinatown Rebound Update

Department: Community Development

Project Number: 9070

Preparation of a Revitalization Plan for the Chinatown Neighborhood.

Estimated Annual Operating Budget Cost/Savings		Fiscal Impact:
Personnel Equipment/Supplies Maintenance	Other	
Estimated Annual Costs < Savings > : Date Costs < Savings > Will Occur:		

PROJECT COSTS	Prior Years	17-18	18-19	19-20	20-21	21-22	22-23	TOTAL
External Services 1. Engineering Services 2. Other Professional Services 3. Other Professional Services	32,000 165,000	31,920						32,000 165,000 31,920
Internal Services								
Construction/Acquistion								
Other Project Costs								
TOTAL COST	197,000	31,920						228,920

PROJECT FUNDING	Prior Years	17-18	18-19	19-20	20-21	21-22	22-23	TOTAL
Proceeds from Sale of 100 Main St General Fund	197,000	31,920						197,000 31,920
TOTAL FUNDING	197,000	31,920						228,920

Project: Permit Ctr Technology Upgrades

Department: Community Development

Project Number: 9093

Project Description and Location:

Permitting fees include a technology surcharge to ensure quality customer service, whenever possible online processing, and accurate tracking and follow-up of permits.

Estimated Annual Operating Budget Cost/Savings	Fiscal Impact: Project to be funded by a surcharge on building permits.
Personnel Equipment/Supplies Maintenance Othe	Troject to be funded by a caronarge on banding pormits.
Estimated Annual Costs < Savings>: Date Costs < Savings> Will Occur:	

PROJECT COSTS	Prior Years	17-18	18-19	19-20	20-21	21-22	22-23	TOTAL
External Services 1. Other Professional Services	50,000	150,000	50,000	50,000	75,000	75,000	75,000	525,000
Internal Services								
Construction/Acquistion 1. Computer Software 2. Computer Equipment	25,000 100,000	25,000 10,000	25,000 10,000	25,000 10,000	25,000 10,000	25,000 10,000	25,000 10,000	175,000 160,000
Other Project Costs								
TOTAL COST	175,000	185,000	85,000	85,000	110,000	110,000	110,000	860,000

PROJECT FUNDING	Prior Years	17-18	18-19	19-20	20-21	21-22	22-23	TOTAL
1. Permit Center Surcharge	175,000	185,000	85,000	85,000	110,000	110,000	110,000	860,000
TOTAL FUNDING	175,000	185,000	85,000	85,000	110,000	110,000	110,000	860,000

Project: ED Element Adoption & Impl

Department: Community Development

Project Number: 9136

Project Description and Location:

Adoption and implementation of the Economic Development as part of the City's General Plan. Phase I - Completion of the CEQA review related to the adoption of the ED Element; Phase 2 - Implementation of the dozens of strategies outlined in the ED Element.

Estimated Annual Operating Budget Cost/Savings		Fiscal Impact:
Personnel Equipment/Supplies Maintenance	Other	
Estimated Annual Costs <savings>: Date Costs <savings> Will Occur:</savings></savings>		

PROJECT COSTS	Prior Years	17-18	18-19	19-20	20-21	21-22	22-23	TOTAL
External Services 1. Engineering Services 2. Other Professional Services	144,500 115,000			56,700 25,000	63,500 30,000	71,700 30,000	71,700 30,000	408,100 230,000
Internal Services 1. Regular Pay	180,000							180,000
Construction/Acquistion 1. Improvements				100,000	100,000	100,000	100,000	400,000
Other Project Costs								
TOTAL COST	439,500			181,700	193,500	201,700	201,700	1,218,100

PROJECT FUNDING	Prior Years	17-18	18-19	19-20	20-21	21-22	22-23	TOTAL
General Fund - Phase I General Fund - Phase II General Fund - L/T Sr. Planner Measure G Fund	25,000 75,000 50,000 289,500			181,700	193,500	201,700	201,700	25,000 75,000 50,000 1,068,100
TOTAL FUNDING	439,500			181,700	193,500	201,700	201,700	1,218,100

Project: Housing Land Acquisition Fund

Department: Community Development

Project Number: 9156

Project Description and Location:

This fund was initiated to allow former RDA properties to be liquidated and the City to acquire. With the successful wind down of RDA, the City is exploring ways to facilitate affordable housing production. The City can use its General Fund, HUD resources, and any inclusionary housing impact fees for land acquisition to facilitate the production of affordable housing.

Estimated Annual Operating Budget Cost/Savings		Fiscal Impact:
Personnel Equipment/Supplies Maintenance	Other	
Estimated Annual Costs < Savings>: Date Costs < Savings> Will Occur:		

PROJECT COSTS	Prior Years	17-18	18-19	19-20	20-21	21-22	22-23	TOTAL
External Services 1. Other Professional Services	10,000							10,000
Internal Services								
Construction/Acquistion 1. Land	240,000	200,000	330,000	380,000	380,000	375,000	375,000	2,280,000
Other Project Costs								
TOTAL COST	250,000	200,000	330,000	380,000	380,000	375,000	375,000	2,290,000

PROJECT FUNDING	Prior Years	17-18	18-19	19-20	20-21	21-22	22-23	TOTAL
 General Fund CDBG Unidentified Grants 	250,000	200,000	280,000 50,000	330,000 50,000	320,000 60,000	310,000 65,000	310,000 65,000	250,000 1,750,000 290,000
TOTAL FUNDING	250,000	200,000	330,000	380,000	380,000	375,000	375,000	2,290,000

Project: HUD Consolidated Plan

Department: Community Development

Project Number: 9215

Project Description and Location:
HUD's 5-year Consolidated Plan, Alisal & Chinatown ANSRA updates, Affirmatively Furthering Fair Housing.

Start Date **Completion Date** Completion Schedule: 01 JUL 2022 30 JUN 2023

Estimated Annual Operating Budget Cost/Savings	Fiscal Impact:
Personnel Equipment/Supplies Maintenance	Other
Estimated Annual Costs < Savings>: Date Costs < Savings> Will Occur:	

PROJECT COSTS	Prior Years	17-18	18-19	19-20	20-21	21-22	22-23	TOTAL
External Services 1. Other Professional Services							300,000	300,000
Internal Services								
Construction/Acquistion								
Other Project Costs 1. Legal Publications							10,000	10,000
TOTAL COST							310,000	310,000

PROJECT FUNDING	Prior Years	17-18	18-19	19-20	20-21	21-22	22-23	TOTAL
1. Measure G Fund							310,000	310,000
TOTAL FUNDING							310,000	310,000

Project: Downtown Vibrancy Zone Changes

Department: Community Development

Project Number: 9229

Project Description and Location:

The Downtown Vibrancy Plan calls for the future development of properties currently used for surface parking lots. This project will change the zoning from public use to mixed use. It will be necessary to complete the required CEQA studies to institute the zone changes.

Estimated Annual Operating Budget Cost/Savings	Fiscal Impact:
Personnel Equipment/Supplies Maintenance	Other
Estimated Annual Costs <savings>: Date Costs <savings> Will Occur:</savings></savings>	

PROJECT COSTS	Prior Years	17-18	18-19	19-20	20-21	21-22	22-23	TOTAL
External Services 1. Other Professional Services	265,000							265,000
Internal Services 1. Regular Pay	10,000							10,000
Construction/Acquistion								
Other Project Costs								
TOTAL COST								
TOTAL COST	275,000							275,000

PROJECT FUNDING	Prior Years	17-18	18-19	19-20	20-21	21-22	22-23	TOTAL
1. Measure G Fund	275,000							275,000
TOTAL FUNDING	275,000							275,000

Project: ED Element GPA/EIR

Department: Community Development

Project Number: 9245

Project Description and Location:

Preparation of the General Plan Amendment and Programmatic EIR for the adoption of the ED Element into the City's General Plan. Project includes EDE GPA/EIR preparation, EDE approval and EIR certification through the public hearing process.

Estimated Annual Operating Budget Cost/Savings	Fiscal Impact:
Personnel Equipment/Supplies Maintenance Other	
Estimated Annual Costs <savings>: Date Costs <savings> Will Occur:</savings></savings>	

PROJECT COSTS	Prior Years	17-18	18-19	19-20	20-21	21-22	22-23	TOTAL
External Services 1. Other Professional Services	350,000							350,000
Internal Services								
Construction/Acquistion								
Other Project Costs								
TOTAL COST	350,000							350,000

PROJECT FUNDING	Prior Years	17-18	18-19	19-20	20-21	21-22	22-23	TOTAL
1. Measure G Fund	350,000							350,000
TOTAL FUNDING	350,000							350,000

Project: Alisal Vibrancy Plan (EDE Implem)

Department: Community Development

Project Number: 9246

Project Description and Location	Project	Descri	ption	and	Location	1:
---	----------------	--------	-------	-----	----------	----

Preparation of a Vibrancy Plan for the Alisal Neighborhood Revitalization Area.

Estimated Annual Operating Budget Cost/Savings		Fiscal Impact:
Personnel Equipment/Supplies Maintenance	Other	
Estimated Annual Costs < Savings > : Date Costs < Savings > Will Occur:		

PROJECT COSTS	Prior Years	17-18	18-19	19-20	20-21	21-22	22-23	TOTAL
External Services 1. Other Professional Services 2. Other Professional Services 3. Other Professional Services	260,000 225,000	25,700	25,000 25,700	25,700	25,700			260,000 250,000 102,800
Internal Services								
Construction/Acquistion								
Other Project Costs								
TOTAL COST	485,000	25,700	50,700	25,700	25,700			612,800

PROJECT FUNDING	Prior Years	17-18	18-19	19-20	20-21	21-22	22-23	TOTAL
Measure G Fund General Fund Monterey County Grants	285,000 200,000	25,700	50,700	25,700	25,700			387,100 25,700 200,000
TOTAL FUNDING	485,000	25,700	50,700	25,700	25,700			612,800

Construction/Acquistion

Other Project Costs

Project: ED Element - Proj Mgmt EDE Impl

Department: Community Development

Project Number: 9247

Project Description and Location:

Project includes overall EDE project management, including oversight of EDE GPA/EIR preparation process, oversight and coordination with co-sponsors on public outreach process, revision to Resource Allocation Plan and budget documents. Includes implementation of ED policies/action items through strategic advisory services.

Estimated Annual Operating Budget Cost/Savings Personnel Equipment/Supplies Maintenance Other					Fiscal Impact:							
Prior Years	17-18	18-19	19-20	20-21	21-22	22-23	TOTAL					
25,500 160,000							25,500 160,000					
	Prior Years 25,500	Prior Years 17-18	Prior Years 17-18 18-19	Prior Years 17-18 18-19 19-20	Prior Years 17-18 18-19 19-20 20-21	Prior Years 17-18 18-19 19-20 20-21 21-22	Prior Years 17-18 18-19 19-20 20-21 21-22 22-23					

					i
					1
TOTAL COST	185.500				185.500

PROJECT FUNDING	Prior Years	17-18	18-19	19-20	20-21	21-22	22-23	TOTAL
1. Measure G Fund	185,500							185,500
TOTAL FUNDING	185,500							185,500

Project: Homelessness Service Coordination

Department: Community Development

Project Number: 9279

	Project	Descri	ption	and	Location:
--	---------	--------	-------	-----	-----------

Preparation of a Homelessness Service Action Plan and housing navigation support.

Estimated Annual Operating Budget Cost/Savings		Fiscal Impact:
Personnel Equipment/Supplies Maintenance	Other	
Estimated Annual Costs < Savings > : Date Costs < Savings > Will Occur:		

PROJECT COSTS	Prior Years	17-18	18-19	19-20	20-21	21-22	22-23	TOTAL
External Services 1. Professional Services			90,000	90,000	90,000	90,000	90,000	450,000
Internal Services								
Construction/Acquistion								
Other Project Costs								
TOTAL COST			90,000	90,000	90,000	90,000	90,000	450,000

PROJECT FUNDING	Prior Years	17-18	18-19	19-20	20-21	21-22	22-23	TOTAL
Homeless Emergency Shelter Grant Unidentified Grants			70,000 20,000	70,000 20,000	70,000 20,000	70,000 20,000	70,000 20,000	350,000 100,000
TOTAL FUNDING			90,000	90,000	90,000	90,000	90,000	450,000

Project: Building Permit System

Department: Community Development

Project Number: 9357

Project Description and Location:

Acquire and implement up-to-date computer software to manage and track building permits as recommended by the Building Development Task Force. Other professional services provides for computer support and web page management.

Estimated Annual Operating Budget Cost/Savings		Fiscal Impact: Project to be funded by a surcharge on building permits.
Personnel Equipment/Supplies Maintenance	Other	, ,
Estimated Annual Costs < Savings > : Date Costs < Savings > Will Occur:		

PROJECT COSTS	Prior Years	17-18	18-19	19-20	20-21	21-22	22-23	TOTAL
External Services 1. Other Professional Services	560,000	50,000	50,000	50,000	50,000	50,000	50,000	860,000
Internal Services 1. Regular Pay	50,000							50,000
Construction/Acquistion 1. Computer Software 2. Computer Equipment	250,000 100,000							250,000 100,000
Other Project Costs 1. Contingencies	50,000							50,000
TOTAL COST	1,010,000	50,000	50,000	50,000	50,000	50,000	50,000	1,310,000

PROJECT FUNDING	Prior Years	17-18	18-19	19-20	20-21	21-22	22-23	TOTAL
1. Const Asst-Building Permit Surcharge	1,010,000	50,000	50,000	50,000	50,000	50,000	50,000	1,310,000
TOTAL FUNDING	1,010,000	50,000	50,000	50,000	50,000	50,000	50,000	1,310,000

Project: General Plan

Department: Community Development

Project Number: 9701


Project Description and Location:

General Plan/Zoning updates to advance economic development and comply with State law. The General Plan update would be gradually initiated 2017/2018 to fully take advantage of multiple planning efforts and EIR processes.

Estimated Annual Operating Budget Cost/Savings	Fiscal Impact:
Personnel Equipment/Supplies Maintenance Other	Fiscal Impact: A new General Plan/Zoning maintenance fee was established at 50 cents per \$1,000 of building permit valuation, expected to generate \$150,000-\$200,000 per year.
Estimated Annual Costs <savings>: Date Costs <savings> Will Occur:</savings></savings>	

PROJECT COSTS	Prior Years	17-18	18-19	19-20	20-21	21-22	22-23	TOTAL
External Services 1. Other Professional Services	110,000	400,000	500,000	500,000	225,000			1,735,000
Internal Services 1. Regular Pay	335,000	100,000	100,000	110,000	125,000	125,000	125,000	1,020,000
Construction/Acquistion								
Other Project Costs								
TOTAL COST	445,000	500,000	600,000	610,000	350,000	125,000	125,000	2,755,000

PROJECT FUNDING	Prior Years	17-18	18-19	19-20	20-21	21-22	22-23	TOTAL
 General Fund General Plan Fee Measure G Fund 	195,000 250,000	200,000 300,000	150,000 450,000	30,000 180,000 400,000	150,000 200,000	125,000	125,000	225,000 1,180,000 1,350,000
TOTAL FUNDING	445,000	500,000	600,000	610,000	350,000	125,000	125,000	2,755,000



Downtown Parking

Fund / CIP - Project Name	PrevYrs.	17-18	18-19	19-20	20-21	21-22	22-23	Total Years
9063 - Downtown Parking Mgmt Plan	123,700							123,700
9064 - Monterey St Garage Improvements			127,100	76,900	77,900	78,900	2,000	362,800
9066 - Salinas St Security Camera			12,500					12,500
9106 - Parking Lot Resurfacing	20,000		75,000		75,000		75,000	245,000
9395 - Monterey Garage Improvements	30,000		31,000					61,000
Grand Total	173,700		245,600	76,900	152,900	78,900	77,000	805,000

Project: Downtown Parking Mgmt Plan

Department: Downtown Parking Division

Project Number: 9063

Project Description and Location	Project	Descri	ption	and	Location
----------------------------------	---------	--------	-------	-----	----------

Project provides for a Downtown Parking Management Plan

Completion Schedule: Start Date 01 MAR 2013 Completion Date 30 JUN 2017

Estimated Annual Operating Budget Cost/Savings		Fiscal Impact:
Personnel Equipment/Supplies Maintenance	Other	
Estimated Annual Costs < Savings > : Date Costs < Savings > Will Occur:		

PROJECT COSTS	Prior Years	17-18	18-19	19-20	20-21	21-22	22-23	TOTAL
External Services 1. Other Professional Services	112,400							112,400
Internal Services								
Construction/Acquistion 1. Improvements	11,300							11,300
Other Project Costs								
TOTAL COST	123,700							123,700

PROJECT FUNDING	Prior Years	17-18	18-19	19-20	20-21	21-22	22-23	TOTAL
Central City Project Monterey County	73,700 50,000							73,700 50,000
TOTAL FUNDING	123,700							123,700

Project: Monterey St Garage Improvements

Department: Downtown Parking Division

Project Number: 9064

Project Description and Location:

Budget provides for the replacement of security camera system digital video recorder at Monterey Street Garage, Removal and replacing existing storefront door with reinforced structure, repainting of interior of the garage structure.

Completion Schedule: Start Date 01 JUL 2018 Completion Date 30 JUN 2023

Estimated Annual Operating Budget Cost/Savings	Fiscal Impact:
Personnel Equipment/Supplies Maintenance	ther
Estimated Annual Costs <savings>: Date Costs <savings> Will Occur:</savings></savings>	

PROJECT COSTS	Prior Years	17-18	18-19	19-20	20-21	21-22	22-23	TOTAL
External Services 1. Inspection Services			1,000	1,000	1,000	1,000	1,000	5,000
Internal Services 1. Regular Pay-Design 2. Regular Pay-Inspection			2,000					2,000 1,000
Construction/Acquistion 1. Computer Equipment 2. Improvements			8,000 101,000	66,000	67,000	68,000		8,000 302,000
Other Project Costs 1. Contingencies 2. Administrative Overhead 3. Permit Fees			11,100 2,000 1,000	8,900 1,000	8,900 1,000	8,900 1,000	1,000	37,800 2,000 5,000
TOTAL COST			127,100	76,900	77,900	78,900	2,000	362,800

PROJECT FUNDING	Prior Years	17-18	18-19	19-20	20-21	21-22	22-23	TOTAL
1. Downtown Parking			127,100	76,900	77,900	78,900	2,000	362,800
TOTAL FUNDING			127,100	76,900	77,900	78,900	2,000	362,800

Project: Salinas St Security Camera

Department: Downtown Parking Division

Project Number: 9066

Project Description and Location:

Budget provides for the replacement of security camera system digital video recorder at Salinas Street Garage. Existing recorder is seven years old and will no longer record video.

Completion Schedule: Start Date 01 JUL 2018 Completion Date 30 JUN 2019

Estimated Annual Operating Budget Cost/Savings	Fiscal Impact:
Personnel Equipment/Supplies Maintenance	Other
Estimated Annual Costs < Savings>: Date Costs < Savings> Will Occur:	

PROJECT COSTS	Prior Years	17-18	18-19	19-20	20-21	21-22	22-23	TOTAL
External Services 1. Inspection Services			500					500
Internal Services								
Construction/Acquistion 1. Computer Equipment			10,000					10,000
Other Project Costs 1. Contingencies 2. Permit Fees			1,500 500					1,500 500
TOTAL COST			12,500					12,500

PROJECT FUNDING	Prior Years	17-18	18-19	19-20	20-21	21-22	22-23	TOTAL
1. Downtown Parking District			12,500					12,500
TOTAL FUNDING			12,500					12,500

Project: Parking Lot Resurfacing

Department: Downtown Parking Division

Project Number: 9106

Project Description and Location:

The City own and operates fifteen parking lots and two parking garages. This project provides for the routine resurfacing and restriping of four lots per year.

Completion Schedule: Start Date 01 JUL 2013 Completion Date 30 JUN 2023

Estimated Annual Operating Budget Cost/Savings	Fiscal Impact: Parking District to fund the resurfacing of revenue generating parking lots.
Personnel Equipment/Supplies Maintenance Oth	
Estimated Annual Costs < Savings >: Date Costs < Savings > Will Occur:	

PROJECT COSTS	Prior Years	17-18	18-19	19-20	20-21	21-22	22-23	TOTAL
External Services								
Internal Services								
1. Regular Pay			12,000		12,000		12,000	36,000
Construction/Acquistion								
1. Improvements	20,000		45,000		45,000		45,000	155,000
Other Project Costs								
1. Contingencies			18,000		18,000		18,000	54,000
TOTAL COST	20,000		75,000		75,000		75,000	245,000

PROJECT FUNDING	Prior Years	17-18	18-19	19-20	20-21	21-22	22-23	TOTAL
1. Parking District Fund	20,000		75,000		75,000		75,000	245,000
TOTAL FUNDING	20,000		75,000		75,000		75,000	245,000

Project: Monterey Garage Improvements

Department: Downtown Parking Division

Project Number: 9395

Project Description and Location:

Budget provides for the installation of store front windows at the pedestrian entrance and a LED message board and upgrades to computer software, security cameras, computerized credit card systems, landing resurfacing and repainting deck traffic directional arrows and directional indicators.

Completion Schedule: Start Date 01 JUL 2006 Completion Date 30 JUN 2019

Estimated Annual Operating Budget Cost/Savings		Fiscal Impact:
Personnel Equipment/Supplies Maintenance	Other	
Estimated Annual Costs < Savings > : Date Costs < Savings > Will Occur:		

PROJECT COSTS	Prior Years	17-18	18-19	19-20	20-21	21-22	22-23	TOTAL
External Services 1. Other Professional Services			500					500
Internal Services 1. Regular Pay			1,500					1,500
Construction/Acquistion 1. Remodeling & Alteration 2. Equipment	24,400 5,600		25,000					49,400 5,600
Other Project Costs 1. Contingencies 2. Other Outside Services			3,500 500					3,500 500
TOTAL COST	30,000		31,000					61,000

PROJECT FUNDING	Prior Years	17-18	18-19	19-20	20-21	21-22	22-23	TOTAL
1. Downtown Parking District	30,000		31,000					61,000
TOTAL FUNDING	30,000		31,000					61,000

Engineering and Transportation

Fund / CIP - Project Name	PrevYrs.	17-18	18-19	19-20	20-21	21-22	22-23	Total Years
9027 - Natividad Creek Detention Basin/Slit	•		200,000					200,000
9051 - Street Lights Master Plan			105,000	720,000				825,000
9052 - Women`s Club Upgrade	480,000					500,000	745,000	1,725,000
9053 - North/East Maint Improvement District			77,000	128,000				205,000
9056 - Vista Nueva Subdivision Improvements	61,000	2,000		10,000				73,000
9060 - Playground Improvements at Parks	226,000		100,000	100,000	100,000	100,000	100,000	726,000
9065 - 10/12 Soledad Street	85,000							85,000
9068 - City Cleanup Program	380,000	100,000	100,000					580,000
9069 - Contamination Mitigation	20,000	20,000	20,000	20,000	20,000	20,000	20,000	140,000
9071 - Williams Rd U.D./Street/Streetscape		100,000	1,500,000					1,600,000
9077 - Regional Groundwater Sustainability	175,000							175,000
9084 - Traffic Impvts Skyway/Airport Blvd	30,000	65,000						95,000
9088 - Mortensen, Mercer & Skyway Blvd Imp.		70,000	150,000	150,000	150,000			520,000
9089 - N Sanborn Rd Impvts	1,573,000							1,573,000
9090 - W Alisal Complete Streets	310,000							310,000
9091 - Main Street Railroad Crossing			215,000	500,000	6,000,000			6,715,000
9103 - Geographic Information Systems	20,000	100,000	125,000					245,000
9117 - Sanborn Rd/US 101 Impvts	4,250,000	300,000	100,000					4,650,000
9120 - Monte Bella Subdivsion Improvements	2,336,200		611,000					2,947,200
9127 - Silt Removal Gabilan Creek			582,000					582,000
9135 - Fremont/El Sausal Safe Routes	1,527,472							1,527,472
9149 - West Alvin Dr Crossing				700,000	3,400,000			4,100,000
9153 - Vibrancy-Downtown Traffic/Parking Study	280,000	120,000	100,000					500,000
9161 - Geographic Information Systems	1,580,900	30,000	180,900					1,791,800
9162 - City Street Sign Retro Reflectivity	98,000		10,000					108,000
9163 - Traffic Calming Improvements	225,000	500,000	200,000	200,000				1,125,000
9170 - Boronda & N Main Intersection Impvt		100,000	260,000					360,000
9172 - Reconstruct Parking Lot #16	66,000							66,000
9177 - Gabilan Creek Fish Ladder			768,000					768,000
9178 - FGA W Area-Plan Application			2,610,000	2,610,000	2,610,000	2,610,000		10,440,000
9205 - Chinatown Homeless Center Impvts	284,600	25,000						309,600

Engineering and Transportation

Fund / CIP - Project Name	PrevYrs.	17-18	18-19	19-20	20-21	21-22	22-23	Total Years
9206 - Homeless Warming Shelter	180,600	125,000						305,600
9216 - ADA Pdestrian Ramp Installation		200,000	205,000	200,000	205,000	200,000	205,000	1,215,000
9217 - Facilities ADA Transition Plan		50,000	50,000	50,000	50,000	50,000	50,000	300,000
9218 - Bardin Rd Safe Route to School	120,000	696,000	5,614,000					6,430,000
9219 - E Alvin/Linwood/Maryal Routes	50,000	180,000	42,000	2,395,000				2,667,000
9220 - E Laurel Dr Sidewalk & Lights	220,000	900,000	600,000	4,800,000				6,520,000
9222 - E Lake St Pump Station Upgrade	377,000		877,000	600,000				1,854,000
9224 - Chinatown Renewal Street	500,000	195,000						695,000
9230 - Vibrancy Plan Infrastructure	229,000		100,000					329,000
9231 - Vibrancy Plan State Highways	50,000							50,000
9232 - Vibrancy Plan Parking	150,000							150,000
9236 - Division Street Plan	225,000							225,000
9242 - Harden Ranch Playground	65,000							65,000
9243 - Sewer Maintenance Equipment	470,000							470,000
9249 - Parking Enforcement	200,000							200,000
9253 - ADA Traffic Signal Upgrades		25,000	100,000	50,000	100,000	50,000	100,000	425,000
9254 - Culvert Rehab Gavilan/Natividad		145,000	85,000					230,000
9255 - City Bridges Rehab	60,000	450,000	1,570,000	440,000				2,520,000
9262 - North Main Street Intersection			85,500	500,310				585,810
9263 - Alisal Corridor Complete Sts Plan	294,578							294,578
9265 - Freight Building Renovation		275,000						275,000
9266 - Bridge Maintenance Program		60,000	135,000	60,000	135,000	60,000	135,000	585,000
9267 - Streetlight Installation		75,000	880,000	75,000	880,000			1,910,000
9268 - T/S E Laurel and St Edwards		1,050,000						1,050,000
9277 - Bardin Road & Sanitary Sewer Impvts		165,000	3,160,000					3,325,000
9278 - N Main St/Boronda Rd Impvts		230,000	470,000					700,000
9347 - Natividad Creek Pk Maint Bldg	85,000			700,000				785,000
9370 - Development Impact Fee Study	170,000							170,000
9391 - School Safety Enhancements	290,000	40,000	40,000	40,000	40,000	40,000	40,000	530,000
9431 - Traffic Signal Coordination			425,000					425,000
9438 - Annual City Sts Rehab Program	4,896,400	600,000	2,073,800	1,441,300	1,441,300	1,341,300	1,341,300	13,135,400

Engineering and Transportation

Fund / CIP - Project Name	PrevYrs.	17-18	18-19	19-20	20-21	21-22	22-23	Total Years
9461 - Congestion Mgmt Agency City %	479,100	57,000	57,000	57,000	57,000	57,000	57,000	821,100
9510 - E Boronda Rd Widening Impvts	6,235,000	3,125,000	24,357,900					33,717,900
9618 - ADA Plans-Sidewalks & Ramps	307,500							307,500
9662 - Traffic Fee Ordinance Update	800,000							800,000
9672 - Pavement Management System	125,000	100,000						225,000
9709 - Water Re-Use Feasibility Study	81,000							81,000
9893 - US 101 Imp thru Salinas	2,100,000							2,100,000
9922 - Transit Improvements	264,950							264,950
9923 - Davis(Blanco-Reservation)			800,000	700,000	700,000	2,900,000		5,100,000
9924 - E Laurel Dr Improvements			8,450,000	1,650,000				10,100,000
9934 - Vale St, Happ Pl, Palmetto & New St			760,000					760,000
9981 - Constitution Blvd Roadway Repair	160,513	2,180,000						2,340,513
9993 - Sherwood Park Tennis Court Imp	92,000							92,000
Grand Total	33,285,813	12,455,000	58,951,100	18,896,610	15,888,300	7,928,300	2,793,300	150,198,423

Project: Natividad Creek Detention Basin/Slit

Department: Engineering and Transportation

Project Number: 9027

Project	Description	and	Location:
---------	-------------	-----	-----------

Remove slit in the Natividad Creek detention basin north of Laurel Dr.

Completion Schedule: Start Date 01 JUL 2018 Completion Date 30 JUN 2019

Estimated Annual Operating Budget Cost/Savings	Fiscal Impact:	
Personnel Equipment/Supplies Maintenance	Other	
Estimated Annual Costs <savings>: Date Costs <savings> Will Occur:</savings></savings>		

PROJECT COSTS	Prior Years	17-18	18-19	19-20	20-21	21-22	22-23	TOTAL
External Services 1. Engineering Services			50,000					50,000
Internal Services 1. Regular Pay 2. Regular Pay-Inspection 3. Computer Aided Design			15,000 10,000 5,000					15,000 10,000 5,000
Construction/Acquistion 1. Improvements			90,000					90,000
Other Project Costs 1. Contingencies 2. Administrative Overhead			10,000 20,000					10,000 20,000
TOTAL COST			200,000					200,000

PROJECT FUNDING	Prior Years	17-18	18-19	19-20	20-21	21-22	22-23	TOTAL
1. N E Landscape Dist			200,000					200,000
TOTAL FUNDING			200,000					200,000

Project: Street Lights Master Plan

Department: Engineering and Transportation

Project Number: 9051

Pro	ject	Desc	cription	and	Location:
	,			-	

Salinas City-wide street light master plan to produce and implement a 10-year plan.

Completion Schedule: Start Date 01 JUL 2019 Completion Date 30 JUN 2020

Estimated Annual Operating Budget Cost/Savings		Fiscal Impact:
Personnel Equipment/Supplies Maintenance	Other	
Estimated Annual Costs < Savings>: Date Costs < Savings> Will Occur:		

PROJECT COSTS	Prior Years	17-18	18-19	19-20	20-21	21-22	22-23	TOTAL
External Services 1. Other Professional Services			35,000	50,000				85,000
Internal Services 1. Regular Payroll Costs 2. Computer Aided Design 3. Regular Pay			55,000 15,000	10,000				65,000 15,000
Construction/Acquistion 1. Improvements				600,000				600,000
Other Project Costs 1. Contingencies				60,000				60,000
TOTAL COST			105,000	720,000				825,000

PROJECT FUNDING	Prior Years	17-18	18-19	19-20	20-21	21-22	22-23	TOTAL
Block Grant Measure X Transportation Safety Inv			105,000	720,000				720,000 105,000
TOTAL FUNDING			105,000	720,000				825,000

Project: Women's Club Upgrade

Department: Engineering and Transportation

Project Number: 9052

Project Description and Location:

Upgrades to Women's Club Phase I: includes meeting room, kitchen, rest rooms (ADA), new sidewalk and railing at entry; new windows; minor repairs, paint interior/exterior; replace lighting fixtures; install new plumbing and a fire sprinkler system. Fiscal Year 2016-17 funds to produce design; Phase II: Gas line relocation, repair roof, upgrade HVAC system; Phase III: new landscape and public sidewalk; new elevator tower and lobby and new electrical service.

Completion Date Completion Schedule: 01 JUL 2015 01 MAR 2023

Estimated Annual Operating Budget Cost/Savings	Fiscal Impact:
Personnel Equipment/Supplies Maintenance	Other
Estimated Annual Costs <savings>:</savings>	
Date Costs <savings> Will Occur:</savings>	

PROJECT COSTS	Prior Years	17-18	18-19	19-20	20-21	21-22	22-23	TOTAL
External Services 1. Other Professional Services 2. Engineering Services	50,000					6,000 15,000	10,000 15,000	66,000 30,000
Internal Services 1. Regular Pay 2. Computer Aided Design	35,000 3,000					30,000 5,000	35,000 5,000	100,000 13,000
Construction/Acquistion 1. Improvements	380,000					340,000	530,000	1,250,000
Other Project Costs 1. Contingencies 2. Administrative Overhead	5,000 7,000					52,000 52,000	75,000 75,000	132,000 134,000
TOTAL COST	480,000					500,000	745,000	1,725,000

PROJECT FUNDING	Prior Years	17-18	18-19	19-20	20-21	21-22	22-23	TOTAL
Measure G Fund Refinancing Steinbeck COP 4103	80,000 400,000					500,000	745,000	1,325,000 400,000
TOTAL FUNDING	480,000					500,000	745,000	1,725,000

Project: North/East Maint Improvement District

Department: Engineering and Transportation

Project Number: 9053

Project Description and Location:

Maintain public landscaping & irrigation at park strips, cul-de-sac median islands, jogging paths, planter walls, riprap, detention ponds, bank protection, bridge, appurtenant water mains & irrigation systems, ornamental water, electric current, spraying and debris removal.

Completion Schedule: Start Date 01 JUL 2018 Completion Date 30 JUN 2020

Estimated Annual Operating Budget Cost/Savings	Fiscal Impact: Funds are available in the North/East Maintenance District CIP Reserves account.
Personnel Equipment/Supplies Maintenance Other	This project does not affect the General Fund.
Estimated Annual Costs <savings>: Date Costs <savings> Will Occur:</savings></savings>	

PROJECT COSTS	Prior Years	17-18	18-19	19-20	20-21	21-22	22-23	TOTAL
External Services 1. Other Professional Services			50,000	5,000				55,000
Internal Services 1. Regular Pay			7,000	7,000				14,000
Construction/Acquistion 1. Improvements				95,000				95,000
Other Project Costs 1. Contingencies 2. Administration/Contingencies			5,000 15,000	5,000 16,000				10,000 31,000
TOTAL COST			77,000	128,000				205,000

PROJECT FUNDING	Prior Years	17-18	18-19	19-20	20-21	21-22	22-23	TOTAL
1. N E Salinas Landscape Dist			77,000	128,000				205,000
TOTAL FUNDING			77,000	128,000				205,000

Project: Vista Nueva Subdivision Improvements

Department: Engineering and Transportation

Project Number: 9056

Project Description and Location:

Maintain telephone/alarm system for the Sanitary Sewer Pump Station; monitor and maintain sanitary sewer pump station twice a week. Replace fence and jog path. Maintain/resurface including residential traffic striping/sign, curb, gutter, sidewalks. Maintain/Repair street light and power. SCADA Monitoring.

Completion Schedule: Start Date 01 JUL 2015 Completion Date 30 JUN 2020

Estimated Annual Operating Budget Cost/Savings	Fiscal Impact: Funds are available in the Vista Nueva Maintenance District CIP Reserve account
Personnel Equipment/Supplies Maintenance Other	Funds are available in the Vista Nueva Maintenance District CIP Reserve account. This project does not affect the General Fund. In fiscal Year 2015-16 will make repairs to path way. In fiscal year 2019-20 will do street maintenance.
Estimated Annual Costs < Savings>: Date Costs < Savings> Will Occur:	

PROJECT COSTS	Prior Years	17-18	18-19	19-20	20-21	21-22	22-23	TOTAL
External Services								
Internal Services 1. Regular Pay	7,000	2,000		10,000				19,000
Construction/Acquistion 1. Improvements	30,000							30,000
Other Project Costs 1. Contingencies 2. Administrative Overhead	21,000 3,000							21,000 3,000
TOTAL COST	61,000	2,000		10,000				73,000

PROJECT FUNDING	Prior Years	17-18	18-19	19-20	20-21	21-22	22-23	TOTAL
1. Vista Nueva Maint District	61,000	2,000		10,000				73,000
TOTAL FUNDING	61,000	2,000		10,000				73,000

Project: Playground Improvements at Parks

Department: Engineering and Transportation

Project Number: 9060

Project Description and Location:

This project will replenish the engineered wood fibers at various City parks play areas, and replace/repair play equipment. Park locations will be per recommendations by Public Works maintenance Staff. Work may also include installation of drainage fabric and/or drainage system at play areas that have poor drainage or no drainage system.

Completion Schedule: Start Date 01 JUL 2013 Completion Date 30 JUN 2023

Estimated Annual Operating Budget Cost/Savings	Fiscal Impact: Project funded by CDBG.
Personnel Equipment/Supplies Maintenance Other	
Estimated Annual Costs < Savings>: Date Costs < Savings> Will Occur:	

PROJECT COSTS	Prior Years	17-18	18-19	19-20	20-21	21-22	22-23	TOTAL
External Services								
Internal Services								
Regular Pay Regular Pay-Inspection	16,000 13,000		8,000 7,000	8,000 7,000	8,000 7,000	8,000 7,000	8,000 7,000	56,000 48,000
3. Computer Aided Design	3,000		2,000	2,000	2,000	2,000	2,000	13,000
Construction/Acquistion								
1. Improvements	174,000		75,000	75,000	75,000	75,000	75,000	549,000
Other Project Costs								
1. Contingencies	20,000		8,000	8,000	8,000	8,000	8,000	60,000
TOTAL COST	226,000		100,000	100,000	100,000	100,000	100,000	726,000

PROJECT FUNDING	Prior Years	17-18	18-19	19-20	20-21	21-22	22-23	TOTAL
1. Measure G Fund	226,000		100,000	100,000	100,000	100,000	100,000	726,000
TOTAL FUNDING	226,000		100,000	100,000	100,000	100,000	100,000	726,000

Project: 10/12 Soledad Street

Department: Engineering and Transportation

Project Number: 9065

Project Description and Location:
Phase 1; Demolition of 10 Soledad Street. Phase 2; Design and construction.

Start Date **Completion Date** Completion Schedule: 30 JUN 2018 01 JUL 2017

Estimated Annual Operating Budget Cost/Savings		Fiscal Impact: Phase I: in FY 2017/18 demolish existing building. Phase II: Design and construct
Personnel Equipment/Supplies Maintenance	Other	new facility building.
Estimated Annual Costs < Savings > : Date Costs < Savings > Will Occur:		

PROJECT COSTS	Prior Years	17-18	18-19	19-20	20-21	21-22	22-23	TOTAL
External Services 1. Engineering Services 2. Other Professional Services								
Internal Services								
Construction/Acquistion	25.000							05.000
1. Land	85,000							85,000
Other Project Costs								
TOTAL COST	85,000							85,000

PROJECT FUNDING	Prior Years	17-18	18-19	19-20	20-21	21-22	22-23	TOTAL
1. Measure G Fund	85,000							85,000
TOTAL FUNDING	85,000							85,000

Project: City Cleanup Program

Department: Engineering and Transportation

Project Number: 9068

Project Description and Location:

Test Program to address Homeless Camps protecting the health and safety of Salinas. Program will consist of weekly cleanups on a rotating basis. It will be a combination of staff and contractors requiring a part-time project coordinator responsible of scheduling clean ips and coordinate activities with other agencies.

Completion Schedule: Start Date 01 APR 2015 Completion Date 30 JUN 2021

Estimated Annual Operating Budget Cost/Savings	Fiscal Impact:
Personnel Equipment/Supplies Maintenance	Other
Estimated Annual Costs < Savings>: Date Costs < Savings> Will Occur:	

PROJECT COSTS	Prior Years	17-18	18-19	19-20	20-21	21-22	22-23	TOTAL
External Services 1. Equipment Rent 2. Other Maintenance Service 3. Special Dept Supplies	70,000 197,000 3,000	100,000	100,000					70,000 397,000 3,000
Internal Services 1. Regular Pay	40,000							40,000
Construction/Acquistion								
Other Project Costs 1. Office Supplies & Materials	70,000							70,000
TOTAL COST	380,000	100,000	100,000					580,000

PROJECT FUNDING	Prior Years	17-18	18-19	19-20	20-21	21-22	22-23	TOTAL
General Fund Measure G Fund	100,000 280,000	100,000	100,000					100,000 480,000
TOTAL FUNDING	380,000	100,000	100,000					580,000

Project: Contamination Mitigation

Department: Engineering and Transportation

Project Number: 9069

Project Description and Location:

This project funds the monitoring and testing of underground storage tanks discovered during the construction of the Monterey Street Parking Garage.

Completion Schedule: Start Date 01 JUL 2016 Completion Date 30 JUN 2023

Estimated Annual Operating Budget Cost/Savings		Fiscal Impact:
Personnel Equipment/Supplies Maintenance	Other	Expenditures on this project are 100% reimburseable by the Underground Storage Tank Clean Up fund program from the CA State Water Resources Control Board.
Estimated Annual Costs < Savings>: Date Costs < Savings> Will Occur:		

PROJECT COSTS	Prior Years	17-18	18-19	19-20	20-21	21-22	22-23	TOTAL
External Services 1. Outside Services	20,000	20,000	20,000	20,000	20,000	20,000	20,000	140,000
Internal Services								
Construction/Acquistion								
Other Project Costs								
TOTAL COST	20,000	20,000	20,000	20,000	20,000	20,000	20,000	140,000

PROJECT FUNDING	Prior Years	17-18	18-19	19-20	20-21	21-22	22-23	TOTAL
1. State Water Grant	20,000	20,000	20,000	20,000	20,000	20,000	20,000	140,000
TOTAL FUNDING	20,000	20,000	20,000	20,000	20,000	20,000	20,000	140,000

Project: Williams Rd U.D./Street/Streetscape

Department: Engineering and Transportation

Project Number: 9071

Project Description and Location:

With the utility undergrounding of Williams Road (Bardin to Alisal) the roadway will need to be reconstructed to include; traffic signal at Garner, streetscape improvements, SS*SD underground improvements; Road reconstruction and median island improvements; ADA improvements

Completion Schedule: Start Date 01 JUL 2017 Completion Date 30 JUN 2019

Estimated Annual Operating Budget Cost/Savings		Fiscal Impact: Ph 1 and Ph 2
Personnel Equipment/Supplies Maintenance	Other	, , , , , , , , , , , , , , , , , , ,
Estimated Annual Costs < Savings > : Date Costs < Savings > Will Occur:		

PROJECT COSTS	Prior Years	17-18	18-19	19-20	20-21	21-22	22-23	TOTAL
External Services 1. Engineering Services		50,000	200,000					250,000
Internal Services 1. Regular Pay		50,000	50,000					100,000
Construction/Acquistion 1. Improvements			1,160,000					1,160,000
Other Project Costs 1. Contingencies 2. Administrative Overhead			50,000 40,000					50,000 40,000
TOTAL COST		100,000	1,500,000					1,600,000

Prior Years	17-18	18-19	19-20	20-21	21-22	22-23	TOTAL
	100,000	1,500,000					1,600,000
	100.000	1,500,000					1,600,000
_	rior Years	100,000	100,000 1,500,000	100,000 1,500,000	100,000 1,500,000	100,000 1,500,000	100,000 1,500,000

Project: Regional Groundwater Sustainability

Department: Engineering and Transportation

Project Number: 9077

Project Description and Location:

The City is taking the lead among a consortium of agencies and stakeholders in both the formation of groundwater sustainability agency and the development of a sustainability plan.

Completion Schedule: Start Date 01 SEP 2015 Completion Date 30 JUN 2018

Estimated Ann	mated Annual Costs <savings>:</savings>			Fiscal Impact: For 2015, Council approved allocation of \$175,000 from the General Fund for this
Personnel	Equipment/Supplies	Maintenance	Other	program. Includes the expense for assistance to build consensus among stakeholders.
Estimated Annual C	Costs <savings>:</savings>			
Date Costs < Sav	vings> Will Occur:			

PROJECT COSTS	Prior Years	17-18	18-19	19-20	20-21	21-22	22-23	TOTAL
External Services 1. Other Professional Services	175,000							175,000
Internal Services								
Construction/Acquistion								
Other Project Costs								
TOTAL COST	175,000							175,000

PROJECT FUNDING	Prior Years	17-18	18-19	19-20	20-21	21-22	22-23	TOTAL
1. General Fund	175,000							175,000
TOTAL FUNDING	175,000							175,000

Project: Traffic Impvts Skyway/Airport Blvd

Department: Engineering and Transportation

Project Number: 9084

Project Description and Location:

This CIP is to fund traffic improvements at Skyway/Airport Blvd. Intersection in two phases: Phase 1 is to complete a study to identify improvements measures; Phase 2, make improvements.

Completion Schedule: Start Date 01 JUL 2016 Completion Date 30 JUN 2019

Estimated Annual Operating Budget Cost/Savings		Fiscal Impact:
Personnel Equipment/Supplies Maintenance	Other	
Estimated Annual Costs < Savings>: Date Costs < Savings> Will Occur:		

PROJECT COSTS	Prior Years	17-18	18-19	19-20	20-21	21-22	22-23	TOTAL
External Services 1. Engineering Services	25,000							25,000
Internal Services 1. Regular Pay 2. Computer Aided Design	5,000	10,000 5,000						15,000 5,000
Construction/Acquistion 1. Improvements		50,000						50,000
Other Project Costs								
TOTAL COST	30,000	65,000						95,000

PROJECT FUNDING	Prior Years	17-18	18-19	19-20	20-21	21-22	22-23	TOTAL
Measure G Fund Gas Tax Fund	30,000	65,000						30,000 65,000
TOTAL FUNDING	30,000	65,000						95,000

Project: Mortensen, Mercer & Skyway Blvd Imp

Department: Engineering and Transportation

Project Number: 9088

Project Description and Location:

Make repairs/road rehab to Mortensen Ave, Mercer Ave, and Skyway Blvd. Design in FY 2017-18 & construction improvements in FY 2018-19.

Completion Schedule: Start Date 01 JUL 2017 Completion Date 30 JUN 2021

Estimated Annual Operating Budget Cost/Savings		Fiscal Impact:
Personnel Equipment/Supplies Maintenance	Other	
Estimated Annual Costs < Savings>: Date Costs < Savings> Will Occur:		

PROJECT COSTS	Prior Years	17-18	18-19	19-20	20-21	21-22	22-23	TOTAL
External Services 1. Engineering Services		50,000						50,000
Internal Services 1. Regular Pay		20,000	20,000	20,000	20,000			80,000
Construction/Acquistion 1. Improvements			100,000	100,000	100,000			300,000
Other Project Costs 1. Contingencies			30,000	30,000	30,000			90,000
TOTAL COST		70,000	150,000	150,000	150,000			520,000

PROJECT FUNDING	Prior Years	17-18	18-19	19-20	20-21	21-22	22-23	TOTAL
1. Measure X Transportation Safety Inv		70,000	150,000	150,000	150,000			520,000
TOTAL FUNDING		70,000	150,000	150,000	150,000			520,000

PROJECT COSTS

External Services

Project: N Sanborn Rd Impvts

Department: Engineering and Transportation

Prior Years

17-18

Project Number: 9089

Project Description and Location:

19-20

The City was awarded Federal (HSIP) funds for improvement to the North Sanborn Road Corridor (from Alisal street to Freedom Parkway) to improve signal coordination; install pedestrian countdown signal heads and provide protected left turn phases at 10 intersections.

Completion Schedule: Start Date 01 JAN 2014 Completion Date 29 OCT 2018

20-21

Estimated Annual Operating Budget Cost/Savings							
Personnel	Equipment/Supplies	Maintenance	Other				
	l Costs <savings>: avings> Will Occur:</savings>						

Fiscal Impact:

Total estimated cost for the improvements is \$1,573,000 of which federal funds from the Highway Safety Improvement Program (HISP) has been awarded to the City. The program requires a 10% local match (\$175,300) which would be funded from the City's allocation of Regional Surface Transportation Program funds.

21-22

22-23

TOTAL

External Services					
Internal Services 1. Regular Pay	70,000				70,000
Construction/Acquistion 1. Improvements	1,503,000				1,503,000
Other Project Costs					
TOTAL COST	1,573,000				1,573,000

18-19

PROJECT FUNDING	Prior Years	17-18	18-19	19-20	20-21	21-22	22-23	TOTAL
1. HSIP (Federal Funds) 2. RSTP	1,415,700 157,300							1,415,700 157,300
TOTAL FUNDING	1,573,000							1,573,000

Project: W Alisal Complete Streets

Department: Engineering and Transportation

Project Number: 9090

Project Description and Location:

This project will re-configure a segnent of West Alisal Street and Lincoln Avenue to accommodate multi-modal travel. The project implements recommended improvements of the Salinas Vibrancy Plan and the Regional Multi-Modal Corridor.

Completion Schedule: Start Date 01 JAN 2014 Completion Date 31 DEC 2017

Estimated Annual Operating Budget Cost/Savings							
Personnel	Equipment/Supplies	Maintenance	Other				
	al Costs <savings>: Savings> Will Occur:</savings>						

Fiscal Impact:

Funding for design is provided by a grant from the Transportation Agency for Monterey County using Regional Surface Transportation Program Funds (RSTP). Funding for construction still needs to be identified. However, having a shelf-ready project will allow the City to complete better for future funding for this project.

PROJECT COSTS	Prior Years	17-18	18-19	19-20	20-21	21-22	22-23	TOTAL
External Services 1. Engineering Services	270,000							270,000
Internal Services 1. Regular Pay	40,000							40,000
Construction/Acquistion								
Other Project Costs								
TOTAL COST	310,000							310,000

TOTAL	22-23	21-22	20-21	19-20	18-19	17-18	Prior Years	PROJECT FUNDING
310,000							310,000	1. Spec Const RSTP
310,000							242.222	TOTAL SUNDING
_							310,000	TOTAL FUNDING

Project: Main Street Railroad Crossing

Department: Engineering and Transportation

Project Number: 9091

Project Description and Locatio	Project	Descrip	ption and	Location
---------------------------------	----------------	---------	-----------	----------

Install an elevated pedestrian/bike crossing at the Main Street railroad crossing.

Completion Schedule: Start Date 01 JUL 2017 Completion Date 30 JUN 2021

Estimated Annual Operating Budget Cost/Savings	Fiscal Impact: Project funding has not been secured.
Personnel Equipment/Supplies Maintenance Other	Project funding has not been secured.
Estimated Annual Costs < Savings>: Date Costs < Savings> Will Occur:	

PROJECT COSTS	Prior Years	17-18	18-19	19-20	20-21	21-22	22-23	TOTAL
External Services 1. Engineering Services			200,000	500,000	100,000			800,000
Internal Services 1. Regular Pay			15,000		100,000			115,000
Construction/Acquistion 1. Improvements 2. Land					5,200,000 50,000			5,200,000 50,000
Other Project Costs 1. Contingencies 2. Administrative Overhead					500,000 50,000			500,000 50,000
TOTAL COST			215,000	500,000	6,000,000			6,715,000

PROJECT FUNDING	Prior Years	17-18	18-19	19-20	20-21	21-22	22-23	TOTAL
Regional Surface Transp Grant Affordable Housing Grant			215,000	500,000	6,000,000			215,000 6,500,000
TOTAL FUNDING			215,000	500,000	6,000,000			6,715,000

Project: Geographic Information Systems

Department: Engineering and Transportation

Project Number: 9103

Project Description and Location:

Project provides high-accuracy aerial photography to update the City's geographic information system used for mapping and Salinas City Source. Salinas City source provides GIS information including aerials, zoning, permitted uses, flood zones and other parcel based information.

Completion Schedule: Start Date 01 JUL 2012 Completion Date 30 JUN 2019

Estimated Annual Operating Budget Cost/Savings	Fiscal Impact:
Personnel Equipment/Supplies Maintenance Other	Aerial photography was completed in 2007-08 and should be updated every five years. Computer software & equipment is required to develop a replacement for Salinas Source and make it available to the public.
Estimated Annual Costs <savings>: Date Costs <savings> Will Occur:</savings></savings>	

PROJECT COSTS	Prior Years	17-18	18-19	19-20	20-21	21-22	22-23	TOTAL
External Services 1. Other Professional Services	20,000	100,000	100,000					220,000
Internal Services								
Construction/Acquistion								
Other Project Costs 1. Computer Equipment			25,000					25,000
TOTAL COST	20,000	100,000	125,000					245,000

PROJECT FUNDING	Prior Years	17-18	18-19	19-20	20-21	21-22	22-23	TOTAL
1. Measure G Fund	20,000	100,000	125,000					245,000
TOTAL FUNDING	20,000	100,000	125,000					245,000

Project: Sanborn Rd/US 101 Impvts

Department: Engineering and Transportation

Project Number: 9117

Project Description and Location:

Elvee Drive extension to Work street, extend right turn lane onto Work from Sanborn Road, Traffic Signal at Fairview and Sanborn Road, TS modification at Elvee and Sanborn for right in-right out, Installation of span bridge at Rec ditch; sidewalk, street lights, landscape; Reconstruction of Elvee Drive, Modify RT lane on Sanborn at Work St.

Completion Schedule: Start Date 01 JUL 2010 Completion Date 30 JUN 2020

Estimated Annual Operating Budget Cost/Savings		Fiscal Impact: Traffic Impact Fees and Bond Grant/RSTP funding.
Personnel Equipment/Supplies Maintenance	Other	Traine impact roos and Bond Grant/Horr randing.
Estimated Annual Costs < Savings>: Date Costs < Savings> Will Occur:		

PROJECT COSTS	Prior Years	17-18	18-19	19-20	20-21	21-22	22-23	TOTAL
External Services 1. Engineering Services	400,000		50,000					450,000
Internal Services 1. Regular Pay	100,000		50,000					150,000
Construction/Acquistion 1. Improvements	3,550,000	300,000						3,850,000
Other Project Costs 1. Contingencies	200,000							200,000
TOTAL COST	4,250,000	300,000	100,000					4,650,000

PROJECT FUNDING	Prior Years	17-18	18-19	19-20	20-21	21-22	22-23	TOTAL
Dev Fees Fund-Arterial Measure G Fund Measure X Transportation Safety Inv	2,500,000 1,750,000	300,000	100,000					2,500,000 1,750,000 400,000
TOTAL FUNDING	4,250,000	300,000	100,000					4,650,000

Project: Monte Bella Subdivsion Improvements

Department: Engineering and Transportation

Project Number: 9120

Project Description and Location:

Resurface streets including residential traffic striping/signs, curb, gutter, sidewalks, Desilt/repair detention basins by Williams Road and Bardin Elementary School. Excavate, haul, improve agricultural runoff ditch, including "beehive" inlets, along Freedom Parkway and Sconberg Parkway. Street, park, school joint use landscaping/irrigation. Maintain park restrooms, play equipment, parking. Maintain and replace street lights as necessary. Wheel cleaner grates at Freedom Parkway.

Completion Schedule: 01 JUL 2011 30 JUN 2019

Estimated Annual Operating Budget Cost/Savings		Fiscal Impact: Wheel cleaner grates, desilting/detention basins and ditches will be worked in fiscal
Personnel Equipment/Supplies Maintenance	Other	year 2014-15. Slurry Seal/striping, street/park/sidewalk/landscape will be done in fiscal year 2018-19. This project does not affect the General Fund.
Estimated Annual Costs <savings>:</savings>		
Date Costs <savings> Will Occur:</savings>		

PROJECT COSTS	Prior Years	17-18	18-19	19-20	20-21	21-22	22-23	TOTAL
External Services 1. Other Professional Services	60,000		50,000					110,000
Internal Services 1. Regular Pay 2. Regular Pay-Inspection 3. Computer Aided Design	78,000 25,000 4,000		20,000 10,000 6,000					98,000 35,000 10,000
Construction/Acquistion 1. Improvements	1,905,200		450,000					2,355,200
Other Project Costs 1. Contingencies 2. Administrative Overhead	176,000 88,000		40,000 35,000					216,000 123,000
TOTAL COST	2,336,200		611,000					2,947,200

PROJECT FUNDING	Prior Years	17-18	18-19	19-20	20-21	21-22	22-23	TOTAL
Monte Bella Maint District Const Asst Fund-Bengard Farms	2,261,200 75,000		611,000					2,872,200 75,000
TOTAL FUNDING	2,336,200		611,000					2,947,200

Project: Silt Removal Gabilan Creek

Department: Engineering and Transportation

Project Number: 9127

Project Description and Location:

This project involves the removal of silt, sediment, and debris including trash along Gabilan Creek at a regular interval to maintain the creek's flood carrying capacity and to comply with the NPDES permit to mitigate pollutants.

Completion Schedule: Start Date 01 JUL 2018 Completion Date 30 JUN 2020

Estimated Annual Operating Budget Cost/Savings	Fiscal Impact: Staff will be reviewing options to use reserves from the North-East Assessment
Personnel Equipment/Supplies Maintenance Other	District.
Estimated Annual Costs < Savings >: Date Costs < Savings > Will Occur:	

PROJECT COSTS	Prior Years	17-18	18-19	19-20	20-21	21-22	22-23	TOTAL
External Services								
Internal Services 1. Computer Aided Design 2. Regular Pay			10,000 60,000					10,000 60,000
Construction/Acquistion 1. Improvements			420,000					420,000
Other Project Costs 1. Contingencies 2. Administrative Overhead			42,000 50,000					42,000 50,000
TOTAL COST			582,000					582,000

PROJECT FUNDING	Prior Years	17-18	18-19	19-20	20-21	21-22	22-23	TOTAL
1. N/E Landscape Maint Dist			582,000					582,000
TOTAL FUNDING			582,000					582,000

Project: Fremont/El Sausal Safe Routes

Department: Engineering and Transportation

Project Number: 9135

Project Description and Location:

Convert E Market Street near Fremont Elementary School/El Sausal Middle School from a 4-lane street to a 2-lane street with two-way left turn lane. Associated improvements include 2 new traffic signals, curb extensions and bike lanes.

Completion Schedule: Start Date 01 DEC 2014 Completion Date 20 FEB 2018

Estimated Annual Operating Budget Cost/Savings									
Personnel	Equipment/Supplies	Maintenance	Other						
	l Costs <savings>: avings> Will Occur:</savings>								

Fiscal Impact:

Project is funded by a grant from the State Department of Transportation Active Transportation Program. Federal and State funds in the amount of \$1,292,722 was awarded to the City for Design and Construction. Council appropriated \$35,000 in City Gas Tax for environmental clearance and project approval.

PROJECT COSTS	Prior Years	17-18	18-19	19-20	20-21	21-22	22-23	TOTAL
External Services 1. Other Professional Services 2. Engineering Services	73,746 135,000							73,746 135,000
Internal Services 1. Regular Pay 2. Other Payroll Costs	91,000							91,000
Construction/Acquistion 1. Improvements	1,166,180							1,166,180
Other Project Costs 1. Contingencies	61,546							61,546
TOTAL COST	1,527,472							1,527,472

PROJECT FUNDING	Prior Years	17-18	18-19	19-20	20-21	21-22	22-23	TOTAL
1. Other Federal Aid 2. State Gas Tax - 2103 3. State Gas Tax 2106	1,292,472 35,000 200,000							1,292,472 35,000 200,000
TOTAL FUNDING	1,527,472							1,527,472

Project: West Alvin Dr Crossing

Department: Engineering and Transportation

Project Number: 9149

Project Description and Location:

Pursuant to the current TFO program(TFO #27), this project provides for the construction of an overpass or underpass on W. Alvin Drive over U.S. Highway 101.

Completion Schedule: Start Date 01 JUL 2019 Completion Date 30 JUN 2021

Estimated Annual Operating Budget Cost/Savings	Fiscal Impact:
Personnel Equipment/Supplies Maintenance	ther
Estimated Annual Costs <savings>: Date Costs <savings> Will Occur:</savings></savings>	

PROJECT COSTS	Prior Years	17-18	18-19	19-20	20-21	21-22	22-23	TOTAL
External Services 1. Engineering Services				150,000				150,000
Internal Services 1. Regular Pay 2. Other Payroll Costs 3. Computer Aided Design				28,000 14,000 8,000				28,000 14,000 8,000
Construction/Acquistion 1. Improvements 2. Land				400,000	3,000,000			3,000,000 400,000
Other Project Costs 1. Contingencies 2. Administrative Overhead				50,000 50,000	350,000 50,000			400,000 100,000
TOTAL COST				700,000	3,400,000			4,100,000

PROJECT FUNDING	Prior Years	17-18	18-19	19-20	20-21	21-22	22-23	TOTAL
1. Traffic Impact Fees				700,000	3,400,000			4,100,000
TOTAL FUNDING				700,000	3,400,000			4,100,000

PROJECT COSTS

Project: Vibrancy-Downtown Traffic/Parking Stud

Department: Engineering and Transportation

Prior Years

17-18

Project Number: 9153

Project Description and Location:

A downtown circulation and parking study to evaluate the most effective means of circulating traffic in and through the downtown, particularly evaluating conversion of one-way streets (Main, Salinas and Monterey Streets) to two-way; and also evaluating the most effective means of providing parking for a planned multi-agency government center, along with needs of visitors and commercial users. This would be a County/City/Business initiative.

Completion Schedule: Start Date 01 JUL 2012 Completion Date 30 JUN 2019

20-21

Estimated Annual Operating Budget Cost/Savings] [
Personnel Equipment/Supplies Maintenance Other	e
Estimated Annual Costs <savings>: Date Costs <savings> Will Occur:</savings></savings>	p

Fiscal Impact:

19-20

Under approved MOU with Monterey County, City and County resources would be expended on a downtown and government center planning process, using public unds with private. There is no sign agreement reached with several private property parties other than the verbal promise to contribute per Council action of August 13, 2013.

21-22

22-23

TOTAL

External Services 1. Other Professional Services 2. Rents & Leases 3. Training/Conferences/Meetings	258,250 10,000 1,750	100,000	100,000			458,250 10,000 1,750
Internal Services 1. Regular Pay	10,000	20,000				30,000
Construction/Acquistion						
Other Project Costs						
TOTAL COST	280,000	120,000	100,000			500,000

18-19

PROJECT FUNDING	Prior Years	17-18	18-19	19-20	20-21	21-22	22-23	TOTAL
 General Fund Monterey County Private Business Contribution Gas Tax - Motor Veh Measure G Fund 	120,000 110,000 50,000	120,000	100,000					120,000 110,000 100,000 50,000 120,000
TOTAL FUNDING	280,000	120,000	100,000					500,000

Project: Geographic Information Systems

Department: Engineering and Transportation

Project Number: 9161

Project Description and Location:
Upgrade Geographic Information Systems to current generation of system software, revise aerial photography.

Start Date **Completion Date** Completion Schedule: 01 JAN 2015 30 JUN 2019

Estimated Annual Operating Budget Cost/Savings	Fiscal Impact:
Personnel Equipment/Supplies Maintenance Other	Increased operational efficiencies through improved information availability for internal staff and groundwork for public access through the City website.
Estimated Annual Costs <savings>:</savings>	
Date Costs <savings> Will Occur:</savings>	

PROJECT COSTS	Prior Years	17-18	18-19	19-20	20-21	21-22	22-23	TOTAL
External Services								
Internal Services								
1. Regular Pay 2. Regular Pay	354,000 1,067,600	3,500 5,100	180,900					357,500 1,253,600
3. Regular Pay	56,600	10,700	. 55,555					67,300
Construction/Acquistion								
1. Computer Equipment	102,700	10,700						113,400
Other Project Costs								
TOTAL COST	1,580,900	30,000	180,900					1,791,800

PROJECT FUNDING	Prior Years	17-18	18-19	19-20	20-21	21-22	22-23	TOTAL
 General Fund State Gas Tax - 2103 Airport Enterprise Sanitary Sewer & Storm Fund Sanitary Sewer Bond Industrial Waste Fund 	127,400 114,000 41,500 732,000 486,000 80,000	20,000	120,900 60,000					127,400 134,000 41,500 852,900 546,000 90,000
TOTAL FUNDING	1,580,900	30,000	180,900					1,791,800

Project: City Street Sign Retro Reflectivity

Department: Engineering and Transportation

Project Number: 9162

Project Description and Location:

In anticipation of the country's aging population, Federal and State regulations require that municipalities replace regulatory street signs by January 2015, and street name signs by January 2018.

Completion Schedule: Start Date 01 JUL 2012 Completion Date 31 DEC 2019

Estimated Annual Operating Budget Cost/Savings	Fiscal Impact:	
Personnel Equipment/Supplies Maintenance	Other	In order to meet requirements, Public Works is determining funding to establish the City's sign retro reflectivity program and to replace City Street signs by deadline.
Estimated Annual Costs < Savings > : Date Costs < Savings > Will Occur:		

PROJECT COSTS	Prior Years	17-18	18-19	19-20	20-21	21-22	22-23	TOTAL
External Services 1. Engineering Services	50,000							50,000
Internal Services 1. Regular Pay	28,000		10,000					38,000
Construction/Acquistion								
Other Project Costs 1. Computer Software	20,000							20,000
TOTAL COST	98,000		10,000					108,000

PROJECT FUNDING	Prior Years	17-18	18-19	19-20	20-21	21-22	22-23	TOTAL
1. Gas Tax	98,000		10,000					108,000
TOTAL FUNDING	98,000		10,000					108,000

Project: Traffic Calming Improvements

Department: Engineering and Transportation

Project Number: 9163

Project Description and Location:

This project implements the City-wide traffic calming policy for residential streets throughout Salinas adopted in 2009. The benefits are extremely sought after by residents of the following neighborhoods, Tyler-Iris and Laurel Heights.

Completion Schedule: Start Date 01 JUL 2006 Completion Date 30 JUN 2020

Estimated Annual Operating Budget Cost/Savings	Fiscal Impact: Funding for capital projects to implement the policy comes from Measure X.
Personnel Equipment/Supplies Maintenance Other	Turiding for capital projects to imperiorit the policy comes from wedsure X.
Estimated Annual Costs < Savings > : Date Costs < Savings > Will Occur:	

PROJECT COSTS	Prior Years	17-18	18-19	19-20	20-21	21-22	22-23	TOTAL
External Services 1. Engineering Services	135,000							135,000
Internal Services 1. Regular Pay	30,000	50,000	30,000	30,000				140,000
Construction/Acquistion 1. Improvements	60,000	450,000	170,000	170,000				850,000
Other Project Costs								
TOTAL COST	225,000	500,000	200,000	200,000				1,125,000

PROJECT FUNDING	Prior Years	17-18	18-19	19-20	20-21	21-22	22-23	TOTAL
 Gas Tax Fund Spec Const Asst Fund-Others Construction Air District Grant Measure X Transportation Safety Inv Measure G Fund 	40,000 10,000 75,000 100,000	500,000	200,000	200,000				40,000 10,000 75,000 900,000 100,000
TOTAL FUNDING	225,000	500,000	200,000	200,000				1,125,000

Project: Boronda & N Main Intersection Impvt

Department: Engineering and Transportation

Project Number: 9170

Project Description and Location:

Acquire right of way and begin design of intersection improvements to include new right turn lane from Boronda Road onto North Main Street, pavement modifications, retaining wall, sidewalk, curb, gutter, pedestrian access ramp, signal modifications, traffic control, pavement striping/signs, and irrigation/landscaping.

Completion Schedule: Start Date 01 JUL 2017 Completion Date 30 JUN 2019

Estimated Annual Operating Budget Cost/Savings	Fiscal Impact: Funds are available in the Traffic Fee Ordinance (TFO) program account. This project
Personnel Equipment/Supplies Maintenance Other	does not affect the General Fund.
Estimated Annual Costs < Savings>: Date Costs < Savings> Will Occur:	

PROJECT COSTS	Prior Years	17-18	18-19	19-20	20-21	21-22	22-23	TOTAL
External Services 1. Engineering Services		50,000						50,000
Internal Services 1. Regular Pay 2. Regular Pay 3. Regular Pay			5,000 10,000 5,000					5,000 10,000 5,000
Construction/Acquistion 1. Improvements 2. Land		50,000	200,000					200,000 50,000
Other Project Costs 1. Contingencies 2. Administrative Overhead			10,000 30,000					10,000 30,000
TOTAL COST		100,000	260,000					360,000

PROJECT FUNDING	Prior Years	17-18	18-19	19-20	20-21	21-22	22-23	TOTAL
1. Dev Fees Fund- TFO		100,000	260,000					360,000
TOTAL FUNDING		100,000	260,000					360,000

Project: Reconstruct Parking Lot #16

Department: Engineering and Transportation

Project Number: 9172

Project Description and Location:

Reconstruct Parking Lot #16 at the corner of Lincoln and Central Avenue. Remove pavement, reconstruct with permeable pavers and LID features.

Completion Schedule: Start Date 01 JUL 2015 Completion Date 30 JUN 2018

Estimated Annual Operating Budget Cost/Savings		Fiscal Impact:
Personnel Equipment/Supplies Maintenance	Other	Project funded from parking lot rental income received from L & D Construction while they build the Gateway Apartments project and Downtown Parking District.
Estimated Annual Costs < Savings>: Date Costs < Savings> Will Occur:		

PROJECT COSTS	Prior Years	17-18	18-19	19-20	20-21	21-22	22-23	TOTAL
External Services								
Internal Services	2 222							0.000
Regular Pay-Inspection	3,000							3,000
Construction/Acquistion								
1. Improvements	60,000							60,000
Other Project Costs								
Contingencies Administrative Overhead	1,000 2,000							1,000 2,000
TOTAL COST	66,000							66,000

PROJECT FUNDING	Prior Years	17-18	18-19	19-20	20-21	21-22	22-23	TOTAL
1. Downtown Parking District	66,000							66,000
TOTAL FUNDING	66,000							66,000

Project: Gabilan Creek Fish Ladder

Department: Engineering and Transportation

Project Number: 9177

Project Description and Location:

Design and construction of fish ladder at Gabilan Creek includes channel improvements to accomodate fish ladder near Lexington Street.

Completion Schedule: Start Date 01 JUL 2018 Completion Date 30 JUN 2019

Estimated Annual Operating Budget Cost/Savings	Fiscal Impact:
Personnel Equipment/Supplies Maintenance 0	Funding to be determined. Some funds may become available from the North-East Maintenance District (FY 2016-17 to FY 2018-19) Capital Reserve Fund or through grants.
Estimated Annual Costs <savings>: Date Costs <savings> Will Occur:</savings></savings>	

PROJECT COSTS	Prior Years	17-18	18-19	19-20	20-21	21-22	22-23	TOTAL
External Services 1. Other Professional Services 2. Engineering Services			75,000 40,000					75,000 40,000
Internal Services 1. Regular Pay			50,000					50,000
Construction/Acquistion 1. Improvements			500,000					500,000
Other Project Costs 1. Contingencies 2. Administrative Overhead			50,000 53,000					50,000 53,000
TOTAL COST			768,000					768,000

PROJECT FUNDING	Prior Years	17-18	18-19	19-20	20-21	21-22	22-23	TOTAL
1. Grants not secured yet			768,000					768,000
TOTAL FUNDING			768,000					768,000

Project: FGA W Area-Plan Application

Department: Engineering and Transportation

Project Number: 9178

Project Description and Location:
This project calls to provide pavement, overlays and reconstruction to City Streets.

Start Date **Completion Date** Completion Schedule: 30 JUN 2022 01 JUL 2019

Estimated Annual Operating Budget Cost/Savings	Fiscal Impact:	_
Personnel Equipment/Supplies Maintenance Other	Funding for this projects has not been secured yet. Staff expects that Gas Tax, grants or other type of funding will be available.	,
Estimated Annual Costs < Savings > : Date Costs < Savings > Will Occur:		

PROJECT COSTS	Prior Years	17-18	18-19	19-20	20-21	21-22	22-23	TOTAL
External Services								
Internal Services			50,000	50,000	50,000	F0 000		200,000
 Regular Pay Regular Pay-Inspection Computer Aided Design 			50,000 10,000 50,000	50,000 10,000 50,000	50,000 10,000 50,000	50,000 10,000 50,000		200,000 40,000 200,000
Construction/Acquistion 1. Improvements			2,000,000	2,000,000	2,000,000	2,000,000		8,000,000
Other Project Costs 1. Contingencies 2. Administrative Overhead			200,000 300,000	200,000 300,000	200,000 300,000	200,000		800,000 1,200,000
TOTAL COST			2,610,000	2,610,000	2,610,000	2,610,000		10,440,000

PROJECT FUNDING	Prior Years	17-18	18-19	19-20	20-21	21-22	22-23	TOTAL
1. Gas Tax, Grants and Other			2,610,000	2,610,000	2,610,000	2,610,000		10,440,000
TOTAL FUNDING			2,610,000	2,610,000	2,610,000	2,610,000		10,440,000

Project: Chinatown Homeless Center Impvts

Department: Engineering and Transportation

Project Number: 9205

Project Description and Location:

Long term rental for building located at 115 E Lake Street. Franciscan Workers of Junipero Serra operating a Homeless Helath Services Center at this location.

Completion Schedule: Start Date 01 JUL 2016 Completion Date 30 JUN 2019

Estimated Annual Operating Budget Cost/Savings	Fiscal Impact:
Personnel Equipment/Supplies Maintenance Oth	
Estimated Annual Costs <savings>: Date Costs <savings> Will Occur:</savings></savings>	

PROJECT COSTS	Prior Years	17-18	18-19	19-20	20-21	21-22	22-23	TOTAL
External Services 1. Professional Services 2. Outside Services	10,000 50,000							10,000 50,000
Internal Services 1. Computer Aided Design	10,000							10,000
Construction/Acquistion 1. Equipment 2. Remodeling & Alteration	50,000 140,000							50,000 140,000
Other Project Costs 1. Contingencies 2. Rents & Leases	10,000 14,600	25,000						10,000 39,600
TOTAL COST	284,600	25,000						309,600

PROJECT FUNDING	Prior Years	17-18	18-19	19-20	20-21	21-22	22-23	TOTAL
Measure V Fund Measure G Fund	140,000 144,600	25,000						140,000 169,600
TOTAL FUNDING	284,600	25,000						309,600

Project: Homeless Warming Shelter

Department: Engineering and Transportation

Project Number: 9206

Project Description and Location:

Funds a portion of the operation of an inclement weather emergency shelter (aka "Warming Shelter") in downtown Salinas during the winter months (November - April). In the past, costs have been shared with the County.

Completion Schedule: Start Date 01 JUL 2014 Completion Date 30 JUN 2020

Estimated Annual Operating Budget Cost/Savings	Fiscal Impact:
Personnel Equipment/Supplies Maintenance Oth	
Estimated Annual Costs <savings>: Date Costs <savings> Will Occur:</savings></savings>	

PROJECT COSTS	Prior Years	17-18	18-19	19-20	20-21	21-22	22-23	TOTAL
External Services 1. Outside Services	175,600	125,000						300,600
Internal Services								
Construction/Acquistion 1. Remodeling & Alteration	5,000							5,000
Other Project Costs								
TOTAL COST	180,600	125,000						305,600

PROJECT FUNDING	Prior Years	17-18	18-19	19-20	20-21	21-22	22-23	TOTAL
 General Fund Measure G Fund County Share 	100,000 6,000 74,600	125,000						100,000 131,000 74,600
TOTAL FUNDING	180,600	125,000						305,600

Project: ADA Pdestrian Ramp Installation

Department: Engineering and Transportation

Project Number: 9216

Project Description and Location:

Furnish and install ADA pedestrian ramps at all curb returns and crosswalks at mid-block throughout the City. The priority will be based on the recommendation by staff and committee and approval by City Council.

Completion Schedule: Start Date 01 JUL 2017 Completion Date 30 DEC 2023

Estimated Annual Operating Budget Cost/Savings		Fiscal Impact:
Personnel Equipment/Supplies Maintenance	Other	
Estimated Annual Costs < Savings>: Date Costs < Savings> Will Occur:		

PROJECT COSTS	Prior Years	17-18	18-19	19-20	20-21	21-22	22-23	TOTAL
External Services 1. Engineering Services								
Internal Services 1. Regular Pay 2. Computer Aided Design		40,000	40,000 5,000	40,000	40,000 5,000	40,000	40,000 5,000	240,000 15,000
Construction/Acquistion 1. Improvements		160,000	160,000	160,000	160,000	160,000	160,000	960,000
Other Project Costs 1. Contingencies 2. Other Professional Services								
TOTAL COST		200,000	205,000	200,000	205,000	200,000	205,000	1,215,000

PROJECT FUNDING	Prior Years	17-18	18-19	19-20	20-21	21-22	22-23	TOTAL
Measure X Transportation Safety Inv		200,000	205,000	200,000	205,000	200,000	205,000	1,215,000
TOTAL FUNDING		200,000	205,000	200,000	205,000	200,000	205,000	1,215,000

Project: Facilities ADA Transition Plan

Department: Engineering and Transportation

Project Number: 9217

Project Description and Location:

Correction of ADA deficiencies in Public Buildings from the top 5 priority buildings recommended by Staff and committee and approved by City Council.

Completion Schedule: Start Date 01 JUL 2017 Completion Date 30 DEC 2025

Estimated Annual Operating Budget Cost/Savings		Fiscal Impact:
Personnel Equipment/Supplies Maintenance	Other	
Estimated Annual Costs < Savings>: Date Costs < Savings> Will Occur:		

PROJECT COSTS	Prior Years	17-18	18-19	19-20	20-21	21-22	22-23	TOTAL
External Services 1. Engineering Services			50,000		50,000		50,000	150,000
Internal Services 1. Regular Pay		50,000		50,000		50,000		150,000
Construction/Acquistion								
Other Project Costs								
TOTAL COST		50,000	50,000	50,000	50,000	50,000	50,000	300,000

PROJECT FUNDING	Prior Years	17-18	18-19	19-20	20-21	21-22	22-23	TOTAL
1. Measure G Fund		50,000	50,000	50,000	50,000	50,000	50,000	300,000
TOTAL FUNDING		50,000	50,000	50,000	50,000	50,000	50,000	300,000

Project: Bardin Rd Safe Route to School

Department: Engineering and Transportation

Project Number: 9218

Project Description and Location:

Reduce the number of travel lanes along Bardin Rd between Williams Rd and Alisal Rd from 4 to 2 and include a two way left turn lane and bike lanes. Modify control intersections of Alisal Rd at Bardin Rd and at Sconeberg Parkway to include dual roundabout network. Enhance bike facilities along Alisal Rd between Tampa St and Bardin Rd.

Completion Schedule: Start Date 01 JUL 2016 Completion Date 30 DEC 2019

Estimated Annual Operating Budget Cost/Savings	Fiscal Impact: The City was awarded Active Transportation Program (ATP) grant funds from
Personnel Equipment/Supplies Maintenance Other	Federal Funds. Funds will be issued in three fiscal years, starting July 2016.
Estimated Annual Costs <savings>: Date Costs <savings> Will Occur:</savings></savings>	

PROJECT COSTS	Prior Years	17-18	18-19	19-20	20-21	21-22	22-23	TOTAL
External Services 1. Engineering Services 2. Other Professional Services	106,800 2,000	676,000						106,800 678,000
Internal Services 1. Regular Pay 2. Computer Aided Design	11,200	20,000						31,200
Construction/Acquistion 1. Improvements 2. Land			5,000,000					5,000,000
Other Project Costs 1. Contingencies 2. Other Professional Services			300,000 314,000					300,000 314,000
TOTAL COST	120,000	696,000	5,614,000					6,430,000

PROJECT FUNDING	Prior Years	17-18	18-19	19-20	20-21	21-22	22-23	TOTAL
 ATP Federal Funds Grant Measure X Transportation Safety Inv 	120,000	696,000	3,614,000 2,000,000					4,430,000 2,000,000
TOTAL FUNDING	120,000	696,000	5,614,000					6,430,000

Project: E Alvin/Linwood/Maryal Routes

Department: Engineering and Transportation

Project Number: 9219

Project Description and Location:

Reduce number of travel lanes along E Alvin Dr. between Kip and Natividad Rd from 4 to 2 lane and two way left turn and bike lanes in FY 1. A roundabout or traffic signal at Alvin/El Dorado intersection in FY 2; and add bike lanes and pedestrian enhancements along Linwood between Laurel and Alvin Dr. Add bike lanes and sidewalk on Maryal Dr south of Laurel and Sharrow to the north in FY 3.

Completion Schedule: Start Date 01 JUL 2016 Completion Date 30 DEC 2020

Estimated Annual Operating Budget Cost/Savings	Fiscal Impact: The City was awarded Federal Active Transportation Brogram (ATR) grent funds
Personnel Equipment/Supplies Maintenance Other	The City was awarded Federal Active Transportation Program (ATP) grant funds. Funds will be issued in 3 fiscal years, starting July 2016.
Estimated Annual Costs <savings>: Date Costs <savings> Will Occur:</savings></savings>	

PROJECT COSTS	Prior Years	17-18	18-19	19-20	20-21	21-22	22-23	TOTAL
External Services 1. Engineering Services	50,000		42,000					92,000
Internal Services 1. Regular Pay		30,000						30,000
Construction/Acquistion 1. Improvements		150,000		2,395,000				2,545,000
Other Project Costs								
TOTAL COST	50,000	180,000	42,000	2,395,000				2,667,000

PROJECT FUNDING	Prior Years	17-18	18-19	19-20	20-21	21-22	22-23	TOTAL
ATP Federal Funds Grant Measure X Transportation Safety Inv	50,000	180,000	42,000	2,395,000				2,487,000 180,000
TOTAL FUNDING	50,000	180,000	42,000	2,395,000				2,667,000

Project: E Laurel Dr Sidewalk & Lights

Department: Engineering and Transportation

Project Number: 9220

Project Description and Location:

Install sidewalk on the north side of E. Laurel Dr. between Constitution Blvd. and Sanborn Rd and on the east side of Constitution Blvd. between e Laurel and the soccer field parking lot driveway. Install street lights and pedestrian lights to be included and installation of pedestrian lights on the existing pedestrian and bike path.

Completion Schedule: Start Date 01 JUL 2015 Completion Date 30 DEC 2020

Estimated Annual Operating Budget Cost/Savings	Fiscal Impact: The City has applied for Active Transportation Program (ATP) grant funds that is
Personnel Equipment/Supplies Maintenance	Other The City has applied for Active Transportation Program (ATP) grant funds that is funded with Federal and State Funds. Notifications by the State will be made in early November 2015.
Estimated Annual Costs < Savings>: Date Costs < Savings> Will Occur:	

PROJECT COSTS	Prior Years	17-18	18-19	19-20	20-21	21-22	22-23	TOTAL
External Services 1. Engineering Services		800,000	500,000					1,300,000
Internal Services 1. Regular Pay		100,000	50,000					150,000
Construction/Acquistion 1. Improvements 2. Land	220,000			4,800,000				5,020,000
Other Project Costs 1. Administrative Overhead			50,000					50,000
TOTAL COST	220,000	900,000	600,000	4,800,000				6,520,000

PROJECT FUNDING	Prior Years	17-18	18-19	19-20	20-21	21-22	22-23	TOTAL
Measure G Fund Measure X Transportation Safety Inv	220,000	900,000	600,000	4,800,000				220,000 6,300,000
TOTAL FUNDING	220,000	900,000	600,000	4,800,000				6,520,000

Project: E Lake St Pump Station Upgrade

Department: Engineering and Transportation

Project Number: 9222

Project Description and Location:

Increase the capacity of Lake St pump Station, replacing the three existing 30 HP pumps with new 40 HP pumps for a total station capacity of 120 HP (new pump station firm capacity of 13,500,000 gpm). And replacing the existing the 14-inch force main with a new 20-inch force main.

Completion Schedule: Start Date 01 JUL 2015 Completion Date 15 JUN 2020

Estimated Annual Operating Budget Cost/Savings	Fiscal Impact: During FY 2016-17 the design phase of the project started.
Personnel Equipment/Supplies Maintenance Other	Burning 1 1 2010 17 the design phase of the project started.
Estimated Annual Costs <savings>: Date Costs <savings> Will Occur:</savings></savings>	

PROJECT COSTS	Prior Years	17-18	18-19	19-20	20-21	21-22	22-23	TOTAL
External Services 1. Other Professional Services	300,000		40,000					340,000
Internal Services 1. Regular Pay 2. Regular Pay-Inspection 3. Temporary Payroll	50,000 5,000 12,000		20,000 60,000 7,000					70,000 65,000 19,000
4. Computer Aided Design	10,000		,,,,,,					10,000
Construction/Acquistion 1. Improvements			600,000	600,000				1,200,000
Other Project Costs 1. Contingencies 2. Other Professional Services			100,000 50,000					100,000 50,000
TOTAL COST	377,000		877,000	600,000				1,854,000

PROJECT FUNDING	Prior Years	17-18	18-19	19-20	20-21	21-22	22-23	TOTAL
1. Sanitary Sewer Fund	377,000		877,000	600,000				1,854,000
TOTAL FUNDING	377,000		877,000	600,000				1,854,000

Project: Chinatown Renewal Street

Department: Engineering and Transportation

Project Number: 9224

Project Description and Location	Proje	ct Desc	cription	and	Location
---	-------	---------	----------	-----	----------

Furnish and install street lights and pedestrian lights within the limits of Chinatown.

Completion Schedule: Start Date 01 JUL 2015 Completion Date 30 JUL 2018

Estimated Annual Operating Budget Cost/Savings		Fiscal Impact:
Personnel Equipment/Supplies Maintenance	Other	
Estimated Annual Costs < Savings > : Date Costs < Savings > Will Occur:		

PROJECT COSTS	Prior Years	17-18	18-19	19-20	20-21	21-22	22-23	TOTAL
External Services 1. Engineering Services	15,000							15,000
Internal Services 1. Regular Pay 2. Other Payroll Costs 3. Computer Aided Design	50,000 45,000 5,000							50,000 45,000 5,000
Construction/Acquistion 1. Improvements	335,000	195,000						530,000
Other Project Costs 1. Contingencies	50,000							50,000
TOTAL COST	500,000	195,000						695,000

PROJECT FUNDING	Prior Years	17-18	18-19	19-20	20-21	21-22	22-23	TOTAL
CDBG Grant Funds Measure X Transportation Safety Inv	500,000	195,000						500,000 195,000
TOTAL FUNDING	500,000	195,000						695,000

PROJECT COSTS

Project: Vibrancy Plan Infrastructure

Department: Engineering and Transportation

Prior Years

17-18

Project Number: 9230

Project Description and Location:

19-20

Vibrancy Plan implementation calls for the development of several new infrastructure projects and a potential resource to fund these projects is the Enhanced Infrastructure Finance District. It requires no new taxes, because it relies on tax increment financing. A feasibility study is necessary to see if the potential use of these resource is worthy of pursuit.

21-22

22-23

TOTAL

Completion Schedule: Start Date 01 JUL 2015 Completion Date 30 JUN 2019

20-21

Estimated Annual Operating Budget Cost/Saving	5	Fiscal Impact:
Personnel Equipment/Supplies Maintenan	ce Other	
Estimated Annual Costs < Savings > : Date Costs < Savings > Will Occur:		

18-19

External Services 1. Other Professional Services	229,000	100,000			329,000
Internal Services					
Construction/Acquistion					
Other Project Costs					
TOTAL COST	229,000	100,000			329,000

PROJECT FUNDING	Prior Years	17-18	18-19	19-20	20-21	21-22	22-23	TOTAL
 Measure G Fund Private Donations 	229,000		100,000					229,000 100,000
TOTAL FUNDING	229,000		100,000					329,000

Project: Vibrancy Plan State Highways

Department: Engineering and Transportation

Project Number: 9231

Project Description and Location:

Vibrancy Plan implementation calls for significant changes. To initiate these changes, Caltrans has to relinquish Hwy 183 to the City for the re-design of the 1925 rail-grade separation and control the signalization of the Market Street intersections. Legislative action and a feasibility study are required to identify the hard costs and the potential risks associated with this move.

Completion Schedule: Start Date 01 JUL 2016 Completion Date 30 JUN 2018

	1					
Estimated Annual Costs < Savings>: Date Costs < Savings> Will Occur:						
Personnel Equipment/Supplies	Maintenance	Other				
Estimated Annual Operating Budget	Cost/Savings		Fiscal	Impact:		

PROJECT COSTS	Prior Years	17-18	18-19	19-20	20-21	21-22	22-23	TOTAL
External Services 1. Engineering Services 2. Other Professional Services	20,000 30,000							20,000 30,000
Internal Services								
Construction/Acquistion								
Other Project Costs								
TOTAL COST	50,000							50,000

PROJECT FUNDING	Prior Years	17-18	18-19	19-20	20-21	21-22	22-23	TOTAL
1. Measure G Fund	50,000							50,000
TOTAL FUNDING	50,000							50,000

Project: Vibrancy Plan Parking

Department: Engineering and Transportation

Project Number: 9232

Project Description and Location:

Vibrancy Plan implementation calls for the consolidation of surface parking into parking structures. In conjunction with the development of enhanced Parking Enforcement and Parking District Management program, a parking infrastructure plan is also necessary. This plan will identify the precise location and size of future structured parking, and various methods by which to pay for their development.

Completion Schedule: Start Date 01 JUL 2015 Completion Date 30 JUN 2018

Estimated Annual Operating Budget Cost/Savings	Fiscal Impact:
Personnel Equipment/Supplies Maintenance Other	
Estimated Annual Costs <savings>: Date Costs <savings> Will Occur:</savings></savings>	

PROJECT COSTS	Prior Years	17-18	18-19	19-20	20-21	21-22	22-23	TOTAL
External Services 1. Engineering Services 2. Other Professional Services	50,000 100,000							50,000 100,000
Internal Services								
Construction/Acquistion								
Other Project Costs								
TOTAL COST	150,000							150,000

PROJECT FUNDING	Prior Years	17-18	18-19	19-20	20-21	21-22	22-23	TOTAL
1. Measure G Fund	150,000							150,000
TOTAL FUNDING	150,000							150,000

Project: Division Street Plan

Department: Engineering and Transportation

Project Number: 9236

Project Description and Location:

Division Street (a property held by the former Redevelopment Agency) has been approved by the State to undergo a development planning process that is community driven to best suit the community's highest and best use.

Completion Schedule: Start Date 01 JUL 2015 Completion Date 30 JUN 2018

Estimated Annual Operating Budget Cost/Savings	Fiscal Impact: \$112,500 from the Successor Agency administrative allowance and \$112,500 from
Personnel Equipment/Supplies Maintenance Other	the private sector (non-profits interested in its development).
Estimated Annual Costs < Savings >: Date Costs < Savings > Will Occur:	

PROJECT COSTS	Prior Years	17-18	18-19	19-20	20-21	21-22	22-23	TOTAL
External Services 1. Engineering Services 2. Other Professional Services	25,000 200,000							25,000 200,000
Internal Services								
Construction/Acquistion								
Other Project Costs								
TOTAL COST	225,000							225,000

PROJECT FUNDING	Prior Years	17-18	18-19	19-20	20-21	21-22	22-23	TOTAL
Successor Agency-Administration Non-Profit Contributions	112,500 112,500							112,500 112,500
TOTAL FUNDING	225,000							225,000

Project: Harden Ranch Playground

Department: Engineering and Transportation

Project Number: 9242

Project Description and Location:

Replace deteriorated playground equipment at Harden Ranch Landscape and Assessment Maintenance District. Playground is located on Harden Ranch Parkway by Clinton Court.

Completion Schedule: Start Date 15 JUL 2015 Completion Date 15 SEP 2018

Estimated Annual Operating Budget Cost/Savings	Fiscal Impact: Funds are available in the Harden Ranch LMAD program budget.
Personnel Equipment/Supplies Maintenance Other	Tanas are available in the natural nation Elinies program sauget.
Estimated Annual Costs <savings>: Date Costs <savings> Will Occur:</savings></savings>	

PROJECT COSTS	Prior Years	17-18	18-19	19-20	20-21	21-22	22-23	TOTAL
External Services								
Internal Services								
Construction/Acquistion 1. Remodeling & Alteration	65,000							65,000
Other Project Costs								
TOTAL COST	65,000							65,000

Prior Years	17-18	18-19	19-20	20-21	21-22	22-23	TOTAL
65,000							65,000
65,000							65,000
	65,000	65,000	65,000	65,000	65,000	65,000	65,000

Project: Sewer Maintenance Equipment

Department: Engineering and Transportation

Project Number: 9243

Project Description and Location:

Project for the purchase, upgrade and replacement of Pump Mechanic Boom Truck/equipment for maintenance. 6" Pump replacement for 6" pump air board decommissioned.

Completion Schedule: Start Date 01 JUL 2015 Completion Date 30 JUN 2018

Estimated Annual Operating Budget Cost/Savings	Fiscal Impact:
Personnel Equipment/Supplies Maintenance Other	
Estimated Annual Costs <savings>: Date Costs <savings> Will Occur:</savings></savings>	

PROJECT COSTS	Prior Years	17-18	18-19	19-20	20-21	21-22	22-23	TOTAL
External Services								
Internal Services								
Construction/Acquistion 1. Other Mach, Furn, & Equip	450,000							450,000
Other Project Costs 1. Administrative Overhead	20,000							20,000
TOTAL COST	470,000							470,000

PROJECT FUNDING	Prior Years	17-18	18-19	19-20	20-21	21-22	22-23	TOTAL
1. Sewer Fund	470,000							470,000
TOTAL FUNDING	470,000							470,000

Project: Parking Enforcement

Department: Engineering and Transportation

Project Number: 9249

Project Description and Location:

This program will allow parking enforcement to be assumed by the City Public Works Department. Public Works currently manages the City's parking assets. The transfer of this function to Public Works will allow the City to support its assets, help optimize parking use in commercial areas, support safety at schools and support street sweeping services. The transfer of the parking enforcement program is supported by the Police Department.

Completion Schedule: Start Date 01 JUL 2015 Completion Date 30 JUN 2018

Estimated Annual Operating Budget Cost/Savings								
Supplies	Maintenance	Other						
>: ur:								
	Supplies	Supplies Maintenance >:						

Fiscal Impact:

The program is designed to improve the revenue stream from parking enforcement that will support and invest in the City's parking assets, return benefits to specific parking programs/districts, and contribute to the Measure G. The first two years are proposed to be a loan from the Meaure G Fund that will be paid from proceeds of enforcement.

PROJECT COSTS	Prior Years	17-18	18-19	19-20	20-21	21-22	22-23	TOTAL
External Services 1. Other Professional Services	150,000							150,000
Internal Services 1. Regular Pay	5,000							5,000
Construction/Acquistion								
Other Project Costs 1. Contingencies	45,000							45,000
TOTAL COST	200,000							200,000

PROJECT FUNDING	Prior Years	17-18	18-19	19-20	20-21	21-22	22-23	TOTAL
1. Measure G Fund	200,000							200,000
TOTAL FUNDING	200,000							200,000

Project: ADA Traffic Signal Upgrades

Department: Engineering and Transportation

Project Number: 9253

Project Description and Location:

Upgrade traffic signals to meet ADA standards with pushbuttons, audible signals and various ADA upgrades. Design and construct in alternating years.

Completion Schedule: Start Date 01 JUL 2017 Completion Date 30 JUN 2023

Estimated Annual Operating Budget Cost/Savings		Fiscal Impact:
Personnel Equipment/Supplies Maintenance	Other	
Estimated Annual Costs < Savings > : Date Costs < Savings > Will Occur:		

PROJECT COSTS	Prior Years	17-18	18-19	19-20	20-21	21-22	22-23	TOTAL
External Services 1. Engineering Services		10,000		10,000		10,000		30,000
Internal Services 1. Regular Pay		10,000	10,000	20,000	10,000	20,000	10,000	80,000
Construction/Acquistion 1. Improvements			80,000		80,000		80,000	240,000
Other Project Costs 1. Other Professional Services 2. Administrative Overhead		5,000	10,000	20,000	10,000	20,000	10,000	45,000 30,000
TOTAL COST		25,000	100,000	50,000	100,000	50,000	100,000	425,000

PROJECT FUNDING	Prior Years	17-18	18-19	19-20	20-21	21-22	22-23	TOTAL
Measure X Transportation Safety Inv		25,000	100,000	50,000	100,000	50,000	100,000	425,000
TOTAL FUNDING		25,000	100,000	50,000	100,000	50,000	100,000	425,000

Project: Culvert Rehab Gavilan/Natividad

Department: Engineering and Transportation

Project Number: 9254

Project Description and Location:

Repair 3 corrugated metal pipe culverts on E. Laurel Drive for Gavilan & Natividad Creek flow. Culverts need immediate repairs. The work on Natividad Creek will be done on a separate design package due to federal funding.

Completion Schedule: Start Date 01 JUL 2017 Completion Date 30 JUN 2018

Estimated Annual Operating Budget Cost/Savings		Fiscal Impact:
Personnel Equipment/Supplies Maintenance	Other	
Estimated Annual Costs < Savings > : Date Costs < Savings > Will Occur:		

PROJECT COSTS	Prior Years	17-18	18-19	19-20	20-21	21-22	22-23	TOTAL
External Services 1. Engineering Services 2. Other Professional Services		25,000 30,000						25,000 30,000
Internal Services 1. Regular Pay		15,000						15,000
Construction/Acquistion 1. Improvements		50,000	75,000					125,000
Other Project Costs 1. Administration/Contingencies 2. Administrative Overhead		10,000 15,000	10,000					20,000 15,000
TOTAL COST		145,000	85,000					230,000

PROJECT FUNDING	Prior Years	17-18	18-19	19-20	20-21	21-22	22-23	TOTAL
Measure X Transportation Safety Inv FHWA Grant		145,000	85,000					145,000 85,000
TOTAL FUNDING		145,000	85,000					230,000

Project: City Bridges Rehab

Department: Engineering and Transportation

Project Number: 9255

Project Description and Location:

This project will fund consultants to design the rehab of various City bridges identified by CalTRANS needing maintenance or rehabilitation.

Completion Schedule: Start Date 01 JUL 2016 Completion Date 30 JUN 2020

Estimated Annual Operating Budget Cost/Savings	Fiscal Impact: FHWA will provide an 88.53% reimbursement.	
Personnel Equipment/Supplies Maintenance	Other Other	
Estimated Annual Costs < Savings>: Date Costs < Savings> Will Occur:		

PROJECT COSTS	Prior Years	17-18	18-19	19-20	20-21	21-22	22-23	TOTAL
External Services 1. Engineering Services	50,000	350,000	10,000	10,000				420,000
Internal Services 1. Regular Pay 2. Regular Pay	10,000	50,000 50,000	10,000 50,000	10,000 50,000				80,000 150,000
Construction/Acquistion 1. Improvements			1,500,000	370,000				1,870,000
Other Project Costs								
TOTAL COST	60,000	450,000	1,570,000	440,000				2,520,000

PROJECT FUNDING	Prior Years	17-18	18-19	19-20	20-21	21-22	22-23	TOTAL
1. Gas Tax (Match) 2. FHWA - BPMP Program	60,000	100,000 350,000	70,000 1,500,000	70,000 370,000				300,000 2,220,000
TOTAL FUNDING	60,000	450,000	1,570,000	440,000				2,520,000

Project: North Main Street Intersection

Department: Engineering and Transportation

Project Number: 9262

Project Description and Location:

This project installs a traffic signal at the intersection of N Main Street and Navajo Street and median work at N Main/Chaparral. The project includes crosswalks, integration of signal into the corridor signal coordination.

Completion Schedule: Start Date 01 MAR 2018 Completion Date 30 JUN 2019

Estimated Annual Operating Budget Cost/Savings	Fiscal Impact: The project is funded by a federal HSIP grant in the total amount of \$585,810 with
Personnel Equipment/Supplies Maintenance Other	a local match of \$55,590.
Estimated Annual Costs < Savings>: Date Costs < Savings> Will Occur:	

PROJECT COSTS	Prior Years	17-18	18-19	19-20	20-21	21-22	22-23	TOTAL
External Services								
Internal Services								
1. Regular Pay			85,500					85,500
Construction/Acquistion								
1. Improvements				500,310				500,310
Other Project Costs								
j								
TOTAL COST			85,500	500,310				585,810

PROJECT FUNDING	Prior Years	17-18	18-19	19-20	20-21	21-22	22-23	TOTAL
1. Federal Grant-HSIP			85,500	500,310				585,810
TOTAL FUNDING			85,500	500,310				585,810

PROJECT COSTS

External Services

1. Other Professional Services

Project: Alisal Corridor Complete Sts Plan

Department: Engineering and Transportation

Prior Years

242,410

17-18

Project Number: 9263

Project Description and Location:

The City was awarded Sustainable Communities Grant under the State Transportation Planning Grant Program. The project develops a Complete Streets Plan for the East Alisal Corridor. The project is a subtask of the City's Alisal Vibrancy Plan.

Completion Schedule: Start Date 01 FEB 2017 Completion Date 30 JUN 2019

20-21

Estimated Annual Operating Budget Cost/Savings								
Personnel	Equipment/Supplies	Maintenance	Other					
	l Costs <savings>: avings> Will Occur:</savings>							

Fiscal Impact:

19-20

Total estimated cost for the planning activities is \$294,578. The grant provides State funds in the amount of \$260,782. A minimum local match of \$33,796 is required. The local match will be transferred from CIP 9607 Bicycle Lane Installations funded by Measure G.

21-22

22-23

Internal Services 1. Regular Pay	33,796				33,796
Construction/Acquistion 1. Improvements	18,372				18,372
Other Project Costs					
TOTAL COST	294,578				294,578

18-19

PROJECT FUNDING	Prior Years	17-18	18-19	19-20	20-21	21-22	22-23	TOTAL
Spec Const Asst Fund-State & Fed Other S Measure G Fund Transactions and Use Tax	260,782 33,796							260,782 33,796
TOTAL FUNDING	294,578							294,578

TOTAL

242,410

Project: Freight Building Renovation

Department: Engineering and Transportation

Project Number: 9265

Project Description and Location:

Renovation work at City-Owned Freight Building to allow for California Welcome Center and other potential tenants, including bathroom construction.

Completion Schedule: Start Date 01 JUL 2017 Completion Date 30 JUN 2018

Estimated Annual Operating Budget Cost/Savings	Fiscal Impact:
Personnel Equipment/Supplies Maintenance Other	
Estimated Annual Costs < Savings > : Date Costs < Savings > Will Occur:	

PROJECT COSTS	Prior Years	17-18	18-19	19-20	20-21	21-22	22-23	TOTAL
External Services								
Internal Services								
Construction/Acquistion 1. Building Improvements		226,600						226,600
Other Project Costs 1. Contingencies 2. Administrative Overhead		9,410 38,990						9,410 38,990
TOTAL COST		275,000						275,000

PROJECT FUNDING	Prior Years	17-18	18-19	19-20	20-21	21-22	22-23	TOTAL
1. Steinbeck Center Sale Proceeds		275,000						275,000
TOTAL FUNDING		275,000						275,000

Project: Bridge Maintenance Program

Department: Engineering and Transportation

Project Number: 9266

Project Description and Location:
Routine maintenance of bridges throughout the City that are ineligible for federal funds.

Start Date **Completion Date** Completion Schedule: 01 JUL 2017 30 JUN 2024

Estimated Annual Operating Budget Cost/Savings		Fiscal Impact:
Personnel Equipment/Supplies Maintenance	Other	
Estimated Annual Costs < Savings > : Date Costs < Savings > Will Occur:		

PROJECT COSTS	Prior Years	17-18	18-19	19-20	20-21	21-22	22-23	TOTAL
External Services 1. Engineering Services		50,000		50,000		50,000		150,000
Internal Services 1. Regular Pay		10,000	10,000	10,000	10,000	10,000	10,000	60,000
Construction/Acquistion 1. Improvements			100,000		100,000		100,000	300,000
Other Project Costs 1. Contingencies 2. Administrative Overhead			10,000 15,000		10,000 15,000		10,000 15,000	30,000 45,000
TOTAL COST		60,000	135,000	60,000	135,000	60,000	135,000	585,000

PROJECT FUNDING	Prior Years	17-18	18-19	19-20	20-21	21-22	22-23	TOTAL
1. Gas Tax Impvt Fund-2105		60,000	135,000	60,000	135,000	60,000	135,000	585,000
TOTAL FUNDING		60,000	135,000	60,000	135,000	60,000	135,000	585,000

Project: Streetlight Installation

Department: Engineering and Transportation

Project Number: 9267

Project Description and Locatio	Project	Descrip	ption and	Location
---------------------------------	----------------	---------	-----------	----------

Analyze lighting in high crime areas. Follow the E Salinas Streetlight priority list.

Completion Schedule: Start Date 01 JUL 2017 Completion Date 30 JUN 2021

Estimated Annual Operating Budget Cost/Savings	Fiscal Impact:	
Personnel Equipment/Supplies Maintenance	Other	
Estimated Annual Costs < Savings > : Date Costs < Savings > Will Occur:		

PROJECT COSTS	Prior Years	17-18	18-19	19-20	20-21	21-22	22-23	TOTAL
External Services 1. Engineering Services		60,000	10,000	60,000	10,000			140,000
Internal Services 1. Regular Pay		15,000	30,000	15,000	30,000			90,000
Construction/Acquistion 1. Improvements			700,000		700,000			1,400,000
Other Project Costs 1. Contingencies 2. Administrative Overhead			70,000 70,000		70,000 70,000			140,000 140,000
TOTAL COST		75,000	880,000	75,000	880,000			1,910,000

PROJECT FUNDING	Prior Years	17-18	18-19	19-20	20-21	21-22	22-23	TOTAL
Measure X Transportation Safety Inv Gas Tax Impvt Fund-2105		75,000	780,000 100,000	75,000	780,000 100,000			1,710,000 200,000
TOTAL FUNDING		75,000	880,000	75,000	880,000			1,910,000

Project: T/S E Laurel and St Edwards

Department: Engineering and Transportation

Project Number: 9268

Project Description and Location:

Install traffic signal at E Laurel and St. Edwards with lighting, pedestrian ramps, crosswalks, bike lanes, new bus shelters and minor landscaping.

Completion Schedule: Start Date 01 JUL 2017 Completion Date 30 JUN 2018

Estimated Annual Operating Budget Cost/Savings	Fiscal Impact:
Personnel Equipment/Supplies Maintenance Oth	r
Estimated Annual Costs < Savings>: Date Costs < Savings> Will Occur:	

PROJECT COSTS	Prior Years	17-18	18-19	19-20	20-21	21-22	22-23	TOTAL
External Services								
Internal Services		110,000						110,000
1. Regular Pay		110,000						110,000
Construction/Acquistion								
Improvements Equipment		750,000 5,000						750,000 5,000
Other Project Costs								
Contingencies Administrative Overhead		75,000 110,000						75,000 110,000
TOTAL COST		1,050,000						1,050,000

PROJECT FUNDING	Prior Years	17-18	18-19	19-20	20-21	21-22	22-23	TOTAL
1. Measure X Transportation Safety Inv		1,050,000						1,050,000
TOTAL FUNDING		1,050,000						1,050,000

Project: Bardin Road & Sanitary Sewer Impvts

Department: Engineering and Transportation

Project Number: 9277

Project Description and Location:
Design and construction Bardin Road (Williams to Sycamore). Repair faulty storm and sanitary sewer lines.

Start Date **Completion Date** Completion Schedule: 01 JUL 2017 30 JUN 2019

Estimated Annual Operating Budget Cost/Savings		Fiscal Impact:
Personnel Equipment/Supplies Maintenance	Other	
Estimated Annual Costs < Savings > : Date Costs < Savings > Will Occur:		

PROJECT COSTS	Prior Years	17-18	18-19	19-20	20-21	21-22	22-23	TOTAL
External Services 1. Engineering Services		100,000						100,000
Internal Services 1. Regular Pay 2. Computer Aided Design		60,000 5,000	30,000					90,000 5,000
Construction/Acquistion 1. Improvements			2,800,000					2,800,000
Other Project Costs 1. Contingencies 2. Administrative Overhead			300,000 30,000					300,000
TOTAL COST		165,000	3,160,000					3,325,000

PROJECT FUNDING	Prior Years	17-18	18-19	19-20	20-21	21-22	22-23	TOTAL
1. Measure X Transportation Safety Inv		165,000	3,160,000					3,325,000
TOTAL FUNDING		165,000	3,160,000					3,325,000

Project: N Main St/Boronda Rd Impvts

Department: Engineering and Transportation

Project Number: 9278

Project Description and Location:

The project funds capacity improvements along North Main Street associated with mitigation for the Northridge Mall expansion. Includes street configuration changes at the Boronda/N Main Intersection and N Main/Alvin Drive intersection. Includes upgrade of signals for corridor progression.

Completion Schedule: Start Date 01 JAN 2018 Completion Date 30 SEP 0218

Estimated Annual Operating Budget Cost/Savings	Fiscal Impact: Costs are funded by the City's Traffic Fee Program.
Personnel Equipment/Supplies Maintenance Oth	
Estimated Annual Costs < Savings > : Date Costs < Savings > Will Occur:	

PROJECT COSTS	Prior Years	17-18	18-19	19-20	20-21	21-22	22-23	TOTAL
External Services								
Internal Services		40.000	10.000					50,000
Regular Pay Regular Pay		43,000 7,000	16,000					59,000 7,000
Construction/Acquistion								
Equipment Improvements		180,000	454,000					180,000 454,000
Other Project Costs								
TOTAL COST		230,000	470,000					700,000

PROJECT FUNDING	Prior Years	17-18	18-19	19-20	20-21	21-22	22-23	TOTAL
1. Street/Traffic Impact Fees		230,000	470,000					700,000
TOTAL FUNDING		230,000	470,000					700,000

Date Costs < Savings > Will Occur:

Project: Natividad Creek Pk Maint Bldg

Department: Engineering and Transportation

Project Number: 9347

Project Description and Location:

Build maintenance building facility at Natividad Creek Park to house maintenance equipment, materials and provide break room for staff.

Completion Schedule: Start Date 01 JUL 2003 Completion Date 30 JUN 2019

Estimated A	nnual Operating Budge	t Cost/Savings	
X Personnel	X Equipment/Supplies	Maintenance	χ Other
Estimated Annua	al Costs < Savings>:		

Fisca	1 1		_4.
risca	ıım	Da	CT:

Design is completed. Construction will begin when funds are available.

PROJECT COSTS	Prior Years	17-18	18-19	19-20	20-21	21-22	22-23	TOTAL
External Services 1. Engineering Services				30,000				30,000
Internal Services 1. Regular Pay	40,000			20,000				60,000
Construction/Acquistion 1. Buildings	35,000			550,000				585,000
Other Project Costs 1. Contingencies 2. Administrative Overhead	10,000			50,000 50,000				50,000 60,000
TOTAL COST	85,000			700,000				785,000

PROJECT FUNDING	Prior Years	17-18	18-19	19-20	20-21	21-22	22-23	TOTAL
1. Dev Fees Fund-Parks	85,000			700,000				785,000
TOTAL FUNDING	85,000			700,000				785,000

Project: Development Impact Fee Study

Department: Engineering and Transportation

Project Number: 9370

Project Description and Location:

Evaluation of the cost of sewer, storm drain, park, street trees and library facility needs to be used in adjusting development impact fees to meet AB1600 requirements. Evaluation of Police, Fire and other facility needs to be used in developing fees to fund these requirements. In addition it is necessary to complete an overhaul of our current fee structure to meet General Plan objectives.

Completion Schedule: Start Date 3 OCT 2012 Completion Date 30 JUN 2018

Estimated Annual Operating Budget Cost/Savings	Fiscal Impact: The funding of \$170,000 was the result of carryover funds to FY 2013-2014.
Personnel Equipment/Supplies Maintenance Other	The fallaling of \$17,0,000 was the focult of our your fallacto fit 2010 2011.
Estimated Annual Costs <savings>: Date Costs <savings> Will Occur:</savings></savings>	

PROJECT COSTS	Prior Years	17-18	18-19	19-20	20-21	21-22	22-23	TOTAL
External Services 1. Other Professional Services	135,000							135,000
Internal Services 1. Regular Pay 2. Computer Aided Design	30,000 5,000							30,000 5,000
Construction/Acquistion								
Other Project Costs								
TOTAL COST	170,000							170,000

PROJECT FUNDING	Prior Years	17-18	18-19	19-20	20-21	21-22	22-23	TOTAL
Dev Fees Fund-Parks Dev Fees Fund-Sewer & Storm Dr	60,000 110,000							60,000 110,000
TOTAL FUNDING	170,000							170,000

Project: School Safety Enhancements

Department: Engineering and Transportation

Project Number: 9391

Project Description and Location:

This project provides for the upgrade and installation of traffic signs, markings and other minor improvements to enhance elementary school sites throughout the City.

Completion Schedule: Start Date 01 JUL 2011 Completion Date 30 JUN 2023

Estimated Annual Operating Budget Cost/Savings	Fiscal Impact:
Personnel Equipment/Supplies Maintenance Other	
Estimated Annual Costs < Savings > : Date Costs < Savings > Will Occur:	

PROJECT COSTS	Prior Years	17-18	18-19	19-20	20-21	21-22	22-23	TOTAL
External Services								
Internal Services								
Construction/Acquistion								
1. Improvements	290,000	40,000	40,000	40,000	40,000	40,000	40,000	530,000
Other Project Costs								
TOTAL COST	290,000	40,000	40,000	40,000	40,000	40,000	40,000	530,000

PROJECT FUNDING	Prior Years	17-18	18-19	19-20	20-21	21-22	22-23	TOTAL
1. Gas Tax Fund 2. Gas Tax Fund-2106 3. State Gas Tax - 7360	150,000 100,000 40,000	40,000	40,000	40,000	40,000	40,000	40,000	150,000 340,000 40,000
TOTAL FUNDING	290,000	40,000	40,000	40,000	40,000	40,000	40,000	530,000

Project: Traffic Signal Coordination

Department: Engineering and Transportation

Project Number: 9431

Project Description and Location:

Planning and construction of improvements to improve operation efficiencies at the Front St./Market St. Underpass. Improvements include upgrades of cabinets, controllers and detection systems at four signalized intersections. This project will also include development of signal timing plans and explore the feasability of traffic signal coordination that will better serve the Front St. and Market St. corridors.

Completion Schedule: Start Date 01 JUL 2017 Completion Date 31 DEC 2019

Estimated Annual Operating Budget Cost/Savings	Fiscal Impact: The project will be funded with transportation grant funds and emissions reduction
Personnel Equipment/Supplies Maintenance	
Estimated Annual Costs < Savings>: Date Costs < Savings> Will Occur:	

PROJECT COSTS	Prior Years	17-18	18-19	19-20	20-21	21-22	22-23	TOTAL
External Services 1. Engineering Services			20,000					20,000
Internal Services 1. Regular Payroll Costs 2. Administrative Overhead			30,000 45,000					30,000 45,000
Construction/Acquistion 1. Improvements			300,000					300,000
Other Project Costs 1. Contingencies			30,000					30,000
TOTAL COST			425,000					425,000

PROJECT FUNDING	Prior Years	17-18	18-19	19-20	20-21	21-22	22-23	TOTAL
1. Transportation Grants2. Air District Grants			370,000 55,000					370,000 55,000
TOTAL FUNDING			425,000					425,000

Project: Annual City Sts Rehab Program

Department: Engineering and Transportation

Project Number: 9438

Project Description and Location:

The City has an ongoing pavement maintenance program to reseal City streets. The resurfacing of streets prolongs the life of the streets by decreasing deterioration.

Completion Schedule:Start Date 01 JUL 1995Completion Date 30 JUN 2023

Estimated Annual Operating Budg	et Cost/Savings		Fiscal Impact: Motor Vehicle Fuel Tax - 7360 funding i
Personnel Equipment/Supplies	Maintenance	Other	and \$90,000 for FY 2018-19 through FY
Estimated Annual Costs < Savings>: Date Costs < Savings> Will Occur:			

i iscai iiiipact.	
Motor Vehicle Fuel Tax - 7360 funding in the amount of \$655,000 for FY 2017-18	
and \$90,000 for FY 2018-19 through FY 2021-22.	
-	
	ı

PROJECT COSTS	Prior Years	17-18	18-19	19-20	20-21	21-22	22-23	TOTAL
External Services								
Internal Services								
1. Regular Pay 2. Regular Pay	91,500 91,000	10,000 20,000	30,000 60,000	30,000 60,000	30,000 60,000	30,000 60,000	30,000 60,000	251,500 411,000
3. Computer Aided Design	40,500	10,000	30,000	30,000	30,000	30,000	30,000	200,500
Construction/Acquistion								
1. Improvements	4,295,000	460,000	1,725,000	1,175,000	1,175,000	1,075,000	1,075,000	10,980,000
Other Project Costs								
Contingencies Administrative Overhead	161,000 217,400	50,000 50,000	60,000 168,800	60,000 86,300	60,000 86,300	60,000 86,300	60,000 86,300	511,000 781,400
2.7	217,100	20,000	. 30,000	30,000	30,000	30,000	30,000	751,100
TOTAL COST	4,896,400	600,000	2,073,800	1,441,300	1,441,300	1,341,300	1,341,300	13,135,400

PROJECT FUNDING	Prior Years	17-18	18-19	19-20	20-21	21-22	22-23	TOTAL
1. Gas Tax Fund 2. State Traffic Relief (Prop 42) 3. Gas Tax Fund - 7360 4. 2014 Lease Purchase Agreement Proceeds 5. Measure X Transportation Safety Inv 6. Measure G Fund	485,000 2,111,400 1,100,000 1,200,000	600,000	823,800 650,000 600,000	751,300 90,000 600,000	751,300 90,000 600,000	751,300 90,000 500,000	751,300 90,000 500,000	3,829,000 485,000 3,121,400 1,100,000 3,400,000 1,200,000
TOTAL FUNDING	4,896,400	600,000	2,073,800	1,441,300	1,441,300	1,341,300	1,341,300	13,135,400

Project: Congestion Mgmt Agency City %

Department: Engineering and Transportation

Project Number: 9461

Project Description and Location:

This project provides for the City's proportionate share of the cost for the Congestion Management Program which is being conducted by the Congestion Management Agency.

Completion Schedule: Start Date 01 MAY 1991 Completion Date 30 JUN 2023

Estimated Annual Operating Budget Cost/Savings	Fiscal Impact:	
Personnel Equipment/Supplies Maintenance	Other	Cost of membership in the Congestion Management Agency is a Gas Tax eligible expenditure and the City's 18% share is based in proportion to Gas Tax Funds received by member agencies.
Estimated Annual Costs < Savings>: Date Costs < Savings> Will Occur:		
Date Costs \ Savings > Will Occur.		

PROJECT COSTS	Prior Years	17-18	18-19	19-20	20-21	21-22	22-23	TOTAL
External Services								
Internal Services								
Construction/Acquistion								
Other Project Costs 1. Other Contributions	479,100	57,000	57,000	57,000	57,000	57,000	57,000	821,100
TOTAL COST	479,100	57,000	57,000	57,000	57,000	57,000	57,000	821,100

PROJECT FUNDING	Prior Years	17-18	18-19	19-20	20-21	21-22	22-23	TOTAL
1. Gas Tax Fund 2. Measure G Fund 3. General Fund 4. Motor Vehicle Fuel Tax - 7360	371,600 51,500 56,000	57,000	57,000	57,000	57,000	57,000	57,000	656,600 51,500 56,000 57,000
TOTAL FUNDING	479,100	57,000	57,000	57,000	57,000	57,000	57,000	821,100

Project: E Boronda Rd Widening Impvts

Department: Engineering and Transportation

Project Number: 9510

Project Description and Location:

Widening road way to five lanes; bike lanes; raised median island; cape seal of existing lanes; landscape and irrigation; farmers ditch and retention basin; signing and striping; NPDES; traffic signal upgrades; and transitioning from five lanes to two lanes at Independence Blvd.

Completion Schedule: Start Date 01 JUL 2011 Completion Date 30 JUN 2020

Estimated Annual Operating Budget Cost/Savings		Fiscal Impact:
Personnel Equipment/Supplies Maintenance	Other	
Estimated Annual Costs < Savings>: Date Costs < Savings> Will Occur:		

PROJECT COSTS	Prior Years	17-18	18-19	19-20	20-21	21-22	22-23	TOTAL
External Services 1. Other Professional Services	300,000	1,000,000	1,905,600					3,205,600
Internal Services 1. Regular Pay 2. Regular Pay 3. Computer Aided Design		125,000	148,400 296,800 148,400					148,400 421,800 148,400
Construction/Acquistion 1. Improvements	5,935,000	2,000,000	20,375,000					28,310,000
Other Project Costs 1. Other Outside Services 2. Administrative Overhead			593,500 890,200					593,500 890,200
TOTAL COST	6,235,000	3,125,000	24,357,900					33,717,900

PROJECT FUNDING	Prior Years	17-18	18-19	19-20	20-21	21-22	22-23	TOTAL
City Traffic Impact Fee (TFO) Const Assist-Walmart Measure X Transportation Safety Inv	5,762,000 473,000	3,125,000	2,482,900 21,875,000					8,244,900 473,000 25,000,000
TOTAL FUNDING	6,235,000	3,125,000	24,357,900					33,717,900

Project: ADA Plans-Sidewalks & Ramps

Department: Engineering and Transportation

Project Number: 9618

Project Description and Location:

Prepare an ADA transition plan for City owned facilities; sidewalks and curb ramps throughout the City. Prepare a survey of the condition of each location, prepare a cost, and a plan to fund and schedule to construct. Plan to be approved by City Council.

Completion Schedule: Start Date 01 JUL 2010 Completion Date 30 JUN 2018

Estimated Annual Operating Budget Cost/Savings		Fiscal Impact: The ADA transition plan for City owned facilities (Buildings) will not qualify for Gas
Personnel Equipment/Supplies Maintenance	Other	Tax funds.
Estimated Annual Costs < Savings > : Date Costs < Savings > Will Occur:		

PROJECT COSTS	Prior Years	17-18	18-19	19-20	20-21	21-22	22-23	TOTAL
External Services 1. Engineering Services	160,700							160,700
Internal Services 1. Regular Pay 2. Computer Aided Design	138,300 5,000							138,300 5,000
Construction/Acquistion								
Other Project Costs 1. Administrative Overhead	3,500							3,500
TOTAL COST	307,500							307,500

PROJECT FUNDING	Prior Years	17-18	18-19	19-20	20-21	21-22	22-23	TOTAL
1. Gas Tax 2. General Fund	222,500 85,000							222,500 85,000
TOTAL FUNDING	307,500							307,500

Project: Traffic Fee Ordinance Update

Department: Engineering and Transportation

Project Number: 9662

	Project	Description	and	Location:
--	---------	-------------	-----	-----------

Update the Traffic Fee Ordinance

Completion Schedule: Start Date 01 JUL 2009 Completion Date 30 JUN 2018

Estimated Annual Operating Budget Cost/Savings	Fiscal Impact:
Personnel Equipment/Supplies Maintenance Otl	
Estimated Annual Costs < Savings>: Date Costs < Savings> Will Occur:	

PROJECT COSTS	Prior Years	17-18	18-19	19-20	20-21	21-22	22-23	TOTAL
External Services 1. Engineering Services	750,000							750,000
Internal Services 1. Regular Pay	50,000							50,000
Construction/Acquistion								
Other Project Costs								
TOTAL COST	800,000							800,000

PROJECT FUNDING	Prior Years	17-18	18-19	19-20	20-21	21-22	22-23	TOTAL
1. City Traffic Impact Fees (TFO)	800,000							800,000
TOTAL FUNDING	800,000							800,000

Project: Computer Aided Design System

Department: Engineering and Transportation

Project Number: 9667

Project Description and Location:

On-going upgrading of Public Works computers and network system including computer work stations. This project provides for the purchase of upgraded computers over the next two years, and maintaining the current network system to alleviate downtime during network glitches and training. Engineering staff to manage the scanning of files in vault, storage of hard copies in the future and build a retreival system on network to retrieve plans.

Start Date

Completion Date Completion Schedule: 01 JAN 2005 30 JUN 2023

Estimated Annual Operating Budget Cost/Savings		Fiscal Impact: Computer Aided Design costs are recovered through charges to various capital
Personnel Equipment/Supplies Maintenance	Other	projects at \$12.00 per hour.
Estimated Annual Costs < Savings>: Date Costs < Savings> Will Occur:		

PROJECT COSTS	Prior Years	17-18	18-19	19-20	20-21	21-22	22-23	TOTAL
External Services 1. Other Outside Serv 2. Training	298,600 158,800	25,000	25,000	25,000	25,000	25,000	25,000	448,600 158,800
Internal Services 1. Regular Pay 2. Other Payroll Costs	183,600 3,800	10,000	10,000	10,000	10,000	10,000	10,000	243,600 3,800
Construction/Acquistion 1. Computer Equipment 2. Computer Software 3. Special Dept Supplies	460,800 140,300 56,000	30,000	30,000	30,000	30,000	30,000	30,000	460,800 320,300 56,000
Other Project Costs 1. Rents & Leases 2. Cost Recovery	505,200 -1,807,100	-65,000	-65,000	-65,000	-65,000	-65,000	-65,000	505,200 -2,197,100
TOTAL COST								

PROJECT FUNDING	Prior Years	17-18	18-19	19-20	20-21	21-22	22-23	TOTAL
TOTAL FUNDING								

Project: Pavement Management System

Department: Engineering and Transportation

Project Number: 9672

Project Description and Location:

Re-instate the pavement management system to properly manage the street rehab program arterials and collector streets and residential streets.

Completion Schedule: Start Date 01 JUL 2014 Completion Date 30 JUN 2019

Estimated Annual Operating Budget Cost/Savings		Fiscal Impact:
Personnel Equipment/Supplies Maintenance	Other	
Estimated Annual Costs <savings>: Date Costs <savings> Will Occur:</savings></savings>		

PROJECT COSTS	Prior Years	17-18	18-19	19-20	20-21	21-22	22-23	TOTAL
External Services 1. Engineering Services	75,000	50,000						125,000
Internal Services 1. Regular Pay 2. Regular Pay-Inspection	25,000 5,000							25,000 5,000
Construction/Acquistion								
Other Project Costs 1. Contingencies	20,000	50,000						70,000
TOTAL COST	125,000	100,000						225,000

PROJECT FUNDING	Prior Years	17-18	18-19	19-20	20-21	21-22	22-23	TOTAL
1. Gas Tax Impvt Fund-2106	125,000	100,000						225,000
TOTAL FUNDING	125,000	100,000						225,000

Project: Water Re-Use Feasibility Study

Department: Engineering and Transportation

Project Number: 9709

Project Description and Location:

To prepare a feasibility study on the potential development and use of non-potable water sources within the greater Salinas area.

Completion Schedule: Start Date 01 JUL 2016 Completion Date 30 JUN 2018

Estimated Annual Operating Budget Cost/Savings		Fiscal Impact:
Personnel Equipment/Supplies Maintenance	Other	
Estimated Annual Costs < Savings>: Date Costs < Savings> Will Occur:		

PROJECT COSTS	Prior Years	17-18	18-19	19-20	20-21	21-22	22-23	TOTAL
External Services 1. Professional Services	60,000							60,000
Internal Services 1. Regular Pay 2. Administrative Overhead	6,000 9,000							6,000 9,000
Construction/Acquistion								
Other Project Costs 1. Contingencies	6,000							6,000
TOTAL COST	81,000							81,000

PROJECT FUNDING	Prior Years	17-18	18-19	19-20	20-21	21-22	22-23	TOTAL
1. General Fund	81,000							81,000
TOTAL FUNDING	81,000							81,000

Project: US 101 Imp thru Salinas

Department: Engineering and Transportation

Project Number: 9893

Project Description and Location:

This project(TFO #32) includes the analysis of General Plan Buildout traffic along the US 101 corridor through Salinas (Russell/Espinosa to Harris Road), determination of mainline improvements to address long-term needs and construction of improvements. 1st. project US 101/Boronda improvements.

Completion Schedule: Start Date 01 JUN 2006 Completion Date 30 JUN 2018

Estimated Annual Operating Budget Cost/Savings	Fiscal Impact: State or Federal grants funding this project have not been secured.
Personnel Equipment/Supplies Maintenance Other	Totals of Foundating and Project have not been coomed.
Estimated Annual Costs < Savings >: Date Costs < Savings > Will Occur:	

PROJECT COSTS	Prior Years	17-18	18-19	19-20	20-21	21-22	22-23	TOTAL
External Services 1. Engineering Services	324,950							324,950
Internal Services 1. Regular Pay-Design 2. Regular Pay-Inspection 3. Computer Aided Design 4. Other Payroll Costs	57,900 24,950 20,000 17,300							57,900 24,950 20,000 17,300
Construction/Acquistion 1. Improvements	1,597,700							1,597,700
Other Project Costs 1. Administrative Overhead	57,200							57,200
TOTAL COST	2,100,000							2,100,000

PROJECT FUNDING	Prior Years	17-18	18-19	19-20	20-21	21-22	22-23	TOTAL
1. City Traffic Impact Fees	2,100,000							2,100,000
TOTAL FUNDING	2,100,000							2,100,000

Project: Transit Improvements

Department: Engineering and Transportation

Project Number: 9922

Project Description and Location:

Planning and construction of transit improvements to support Transit Oriented Development (TOD). Improvements are focused along corridors that suppport medium to high density transit friendly development. Prior year funds provide for improvements to the pedestrian pathway and provisions for the bus facilities along East Alisal (Front St. to Main St.), Front St. (East San Luis to East Alisal St.) and

Bernal Drive/N. Main Street.

Completion Schedule:

Start Date
01 JUL 2007

Completion Date
30 JUN 2018

Estimated Annual Operating Budget Cost/Savings	Fiscal Impact: Funding comes from Transportation for Livable Communities Grant Program. Funds
Personnel Equipment/Supplies Maintenance Other	are available for use with the approval of building permits for the Lupine Gardens Project and Tynan Village development projects.
Estimated Annual Costs < Savings>:	
Date Costs < Savings > Will Occur:	

PROJECT COSTS	Prior Years	17-18	18-19	19-20	20-21	21-22	22-23	TOTAL
External Services 1. Engineering Services	30,000							30,000
Internal Services 1. Regular Pay 2. Administrative Overhead	19,831 37,000							19,831 37,000
Construction/Acquistion 1. Improvements	115,116							115,116
Other Project Costs 1. Contingencies	63,003							63,003
TOTAL COST	264,950							264,950

PROJECT FUNDING	Prior Years	17-18	18-19	19-20	20-21	21-22	22-23	TOTAL
1. Regional Surface Transportation (RSTP)	264,950							264,950
TOTAL FUNDING	264,950							264,950
TOTAL TONDING	204,950							204,950

Project: Davis(Blanco-Reservation)

Department: Engineering and Transportation

Project Number: 9923

Project Description and Location:

Design and construction of capacity improvements to Davis Road (Blanco Road to Reservation Road) and Reservation Road (Davis Road to Intergarrison Road). The Project provides for the widening of Davis Road and Reservation Road from two lanes to four lanes and bike lanes. The Project addresses deficiencies along the corridor that links Salinas to the Monterey Peninsula. The Salinas Traffic Improvement Program identifies this need under (TFO #41).

Completion Date

Completion Schedule: Start Date 30 JUN 2023 Completion Date 30 JUN 2023

Estimated Annual Operating Budge	Fiscal Impact:	
Personnel Equipment/Supplies	Maintenance Other	Fiscal Impact: Estimated total project jurisdiction, regional fu improvements recognize is also a contribution fro
Estimated Annual Costs < Savings>:		is also a contribution fro
Date Costs <savings> Will Occur:</savings>		J

stimated total project cost is \$18 million. As this project is located in the County's urisdiction, regional funding will be used. The improvements provide capacity mprovements recognized as necessary by the Salinas General Plan. Therefore, there is also a contribution from City Traffic Impact Fees (TFO #41).

PROJECT COSTS	Prior Years	17-18	18-19	19-20	20-21	21-22	22-23	TOTAL
External Services 1. Engineering Services			90,000	90,000	90,000	360,000		630,000
Internal Services 1. Regular Pay			10,000	10,000	10,000	40,000		70,000
Construction/Acquistion 1. Improvements			650,000	550,000	550,000	2,300,000		4,050,000
Other Project Costs 1. Contingencies			50,000	50,000	50,000	200,000		350,000
TOTAL COST			800,000	700,000	700,000	2,900,000		5,100,000

PROJECT FUNDING	Prior Years	17-18	18-19	19-20	20-21	21-22	22-23	TOTAL
1. Traffic Impact Fees			800,000	700,000	700,000	2,900,000		5,100,000
TOTAL FUNDING			800,000	700,000	700,000	2,900,000		5,100,000

Project: E Laurel Dr Improvements

Department: Engineering and Transportation

Project Number: 9924

Project Description and Location:

Planning, design and construction of improvements on E. Laurel Drive that will include widening to 6 lanes (Constitution Boulevard to Sanborn) per 2005 Traffic Improvement Program (TFO#45), add left-turning channelization east of Constitution; pedestrian facilities (sidewalks, street lighting, ADA-compliant ramps and refuge islands); and bicycle facilities (bike lanes).

Completion Schedule: Start Date 01 JUL 2018 Completion Date 30 JUN 2020

Estimated Annual Operating Budget Cost/Savings	Fiscal Impact: Project will be funded with Federal and State Grants, Bicycle Facility Funds, Gas Tax
Personnel Equipment/Supplies Maintenance	Other Funds and Traffic Impact Fees.
Estimated Annual Costs < Savings > : Date Costs < Savings > Will Occur:	

PROJECT COSTS	Prior Years	17-18	18-19	19-20	20-21	21-22	22-23	TOTAL
External Services 1. Engineering Services			700,000					700,000
Internal Services 1. Regular Pay-Design 2. Regular Pay-Inspection 3. Computer Aided Design 4. Administrative Overhead Construction/Acquistion 1. Improvements			350,000 350,000 100,000 1,100,000 5,350,000	1,650,000				350,000 350,000 100,000 1,100,000 7,000,000
Other Project Costs 1. Contingencies			500,000					500,000
TOTAL COST			8,450,000	1,650,000				10,100,000

PROJECT FUNDING	Prior Years	17-18	18-19	19-20	20-21	21-22	22-23	TOTAL
Gas Tax Fund Construction Assistance (State & Fed) Regional Surface Transportation Program Traffic Impact Fees			6,325,000 125,000 2,000,000					1,650,000 6,325,000 125,000 2,000,000
TOTAL FUNDING			8,450,000	1,650,000				10,100,000

Project: Vale St, Happ PI, Palmetto & New St

Department: Engineering and Transportation

Project Number: 9934

Project Description and Location:

The project provides for street improvements for Vale Street, Happ Place, Palmetto Street and New Street. The work includes: street reconstruction and overlay; new City trees; new curb and gutter; new sidewalk; new commercial driveways; striping and signing.

Completion Schedule: Start Date 01 JUL 2018 Completion Date 30 JUN 2019

Estimated Annual Operating Budget Cost/Savings		Fiscal Impact: Vale Street (\$190,000); Happ Place (\$190,000); Palmetto Street (\$190,000); New
Personnel Equipment/Supplies Maintenance	Other	Street (\$190,000), Happ Flace (\$190,000), Faimetto Street (\$190,000), New
Estimated Annual Costs < Savings>: Date Costs < Savings> Will Occur:		

PROJECT COSTS	Prior Years	17-18	18-19	19-20	20-21	21-22	22-23	TOTAL
External Services								
Internal Services								
Regular Pay-Design Regular Pay-Inspection			50,800 56,400					50,800 56,400
3. Computer Áided Design			33,600					33,600
Construction/Acquistion								
1. Improvements			562,800					562,800
Other Project Costs								
1. Contingencies			56,400					56,400
TOTAL COST			760,000					760,000

PROJECT FUNDING	Prior Years	17-18	18-19	19-20	20-21	21-22	22-23	TOTAL
1. Gas Tax Fund			760,000					760,000
TOTAL FUNDING								
TOTAL FUNDING			760,000					760,000

Project: Constitution Blvd Roadway Repair

Department: Engineering and Transportation

Project Number: 9981

Project Description and Location:

Roadway repair of portions of Constitution Blvd between E. Laurel Dr. and Boronda. The project includes removal and replacement of failed portions of existing roadway sections, patch and repair of the roadway, 1 1/2" overlay, signing and striping.

Completion Schedule: Start Date 01 JUL 2010 Completion Date 30 JUN 2019

Estimated Annual Operating Budget Cost/Savings		Fiscal Impact: Staff is researching State or Federal Grants that could fund this project.
Personnel Equipment/Supplies Maintenance	Other	Starr is resourching state or reactar Grants that could raile this project.
Estimated Annual Costs < Savings > : Date Costs < Savings > Will Occur:		

PROJECT COSTS	Prior Years	17-18	18-19	19-20	20-21	21-22	22-23	TOTAL
External Services								
Internal Services								
Regular Pay Other Payroll Costs	9,700 300	100,000 50,000						109,700 50,300
Construction/Acquistion 1. Improvements	150,513	1,800,000						1,950,513
Other Project Costs								
 Contingencies Administrative Overhead 		180,000 50,000						180,000 50,000
TOTAL COST	160,513	2,180,000						2,340,513

PROJECT FUNDING	Prior Years	17-18	18-19	19-20	20-21	21-22	22-23	TOTAL
Measure X Transportation Safety Inv Federal Economic Stimulus (Streets) SB1 Road Maint & Rehab	160,513	1,067,000 1,113,000						1,067,000 160,513 1,113,000
TOTAL FUNDING	160,513	2,180,000						2,340,513

Project: Sherwood Park Tennis Court Imp

Department: Engineering and Transportation

Project Number: 9993

Project Description and Location:


Repair and resurface the six tennis courts, add lighting to court #2 and improve lighting on courts 3 to 6, and replace failing retaining wall.

Completion Schedule: Start Date 01 JUL 2013 Completion Date 30 JUN 2019

Estimated Annual Operating Budget Cost/Savings	Fiscal Impact: Project to be funded by donations from the community. Project cannot start until
Personnel Equipment/Supplies Maintenance Other	donations are secured.
Estimated Annual Costs <savings>: Date Costs <savings> Will Occur:</savings></savings>	

PROJECT COSTS	Prior Years	17-18	18-19	19-20	20-21	21-22	22-23	TOTAL
External Services								
Internal Services								
Regular Pay-Design Regular Pay-Inspection Computer Aided Design	10,000 20,000 10,000							10,000 20,000 10,000
Construction/Acquistion								
Other Project Costs 1. Contingencies 2. Administrative Overhead	10,000 42,000							10,000 42,000
TOTAL COST	92,000							92,000

PROJECT FUNDING	Prior Years	17-18	18-19	19-20	20-21	21-22	22-23	TOTAL
Donations and/or Grant Dev Fees Fund-Parks	29,000 63,000							29,000 63,000
TOTAL FUNDING	92,000							92,000



Facilities Maintenance

Fund / CIP - Project Name	PrevYrs.	17-18	18-19	19-20	20-21	21-22	22-23	Total Years
9184 - Energy-Related Impvts City Facilities	26,003,500				289,200	289,200	289,200	26,871,100
9261 - City Hall Sanitary Sewer Pumps	20,000							20,000
9356 - Asbestos/Mold Remediation	25,000		60,000	60,000				145,000
9383 - City Facilities Doors & Exits	60,000							60,000
9533 - Electric Locking System			20,000					20,000
9612 - City Hall Improvements	100,000		2,000,000					2,100,000
9712 - Sherwood Hall Repairs-Carpet	57,500		2,000,000					2,057,500
9718 - Reroof Public Buildings	275,000		85,000					360,000
9875 - City Facilities Repainting	105,000		50,000					155,000
9961 - Energy Miser Appliances/Lights			215,000					215,000
9966 - Double Pane Windows			750,000					750,000
9967 - Weatherization City Facilities			3,000,000					3,000,000
Grand Total	26,646,000		8,180,000	60,000	289,200	289,200	289,200	35,753,600

Project: Energy-Related Impvts City Facilities

Department: Facilities Maintenance Division

Project Number: 9184

Project Description and Location:

Building solar PV installations at Hitchcock Road Animal Shelter, Industrial Waste Treatment Plant, Salinas Municipal Airport, Permit Center, Sherwood Hall and the Sewer Lift Station site off of Works Street. Additionally, the project includes LED interior and Exterior lighting upgrades at most City facilities, Industrial process upgrades; heating cooling upgrades at various City facilities; and LED street, parking lot and park lighting fixture replacements.

Completion Schedule: Start Date 21 OCT 2014 Completion Date 30 JUN 2023

Estimated Annual Operating Budget Cost/Savings		Fiscal Impact: Project is funded by the General Fund, rebates from Pacific Gas and Electric, a low
Personnel Equipment/Supplies Maintenance	e Other	interest loan from Banc of America and leasing land to the Monterey Regional Water Pollution Control Agency MRWPCA.
Estimated Annual Costs <savings>: Date Costs <savings> Will Occur:</savings></savings>		

PROJECT COSTS	Prior Years	17-18	18-19	19-20	20-21	21-22	22-23	TOTAL
External Services 1. Outside Services 2. Other Professional Services 3. Engineering Services	719,600 781,300 24,482,600				269,200	269,200	269,200	1,527,200 781,300 24,482,600
Internal Services 1. Regular Pay	20,000				20,000	20,000	20,000	80,000
Construction/Acquistion								
Other Project Costs								
TOTAL COST	26,003,500				289,200	289,200	289,200	26,871,100

PROJECT FUNDING	Prior Years	17-18	18-19	19-20	20-21	21-22	22-23	TOTAL
Spec Const Asst Fund-Others Rebates/Refu Spec Const Asst Fund-Others Construction Energy Impvts Lease/Purchase	781,300 739,600 24,482,600				289,200	289,200	289,200	781,300 1,607,200 24,482,600
TOTAL FUNDING	26,003,500				289,200	289,200	289,200	26,871,100

Project: City Hall Sanitary Sewer Pumps

Department: Facilities Maintenance Division

Project Number: 9261

City Hall two Sanitary Sewer Pumps rebuild.

Completion Schedule: Start Date 01 MAR 2017 Completion Date 30 JUN 2018

Estimated Annual Operating Budget Cost/Savings		Fiscal Impact:
Personnel Equipment/Supplies Maintenance	Other	
Estimated Annual Costs < Savings>: Date Costs < Savings> Will Occur:		

PROJECT COSTS	Prior Years	17-18	18-19	19-20	20-21	21-22	22-23	TOTAL
External Services 1. Outside Services	20,000							20,000
Internal Services								
Construction/Acquistion								
Other Project Costs								
TOTAL COST	20,000							20,000

PROJECT FUNDING	Prior Years	17-18	18-19	19-20	20-21	21-22	22-23	TOTAL
1. General Fund	20,000							20,000
TOTAL FUNDING	20,000							20,000

Project: Asbestos/Mold Remediation

Department: Facilities Maintenance Division

Project Number: 9356

Project Description and Location:

Provide for an initial survey of asbestos in City buildings and yearly asbestos management. Project also provides for removal and remediation of environmental concerns in City buildings due to asbestos, mold and lead-based paints.

Completion Schedule: Start Date 01 JUL 2002 Completion Date 30 JUN 2021

Estimated Annual Operating Budget Cost/Savings	Fiscal Impact:
Personnel Equipment/Supplies Maintenance 0	Shared costs from General Fund and Block Grant Funds where eligible projects exist. Project funding reduced due to lack of General Fund resources. \$19,000 will carryover to FY 2011-12.
Estimated Annual Costs <savings>: Date Costs <savings> Will Occur:</savings></savings>	
Date Costs < Savings > Will Occur:	

PROJECT COSTS	Prior Years	17-18	18-19	19-20	20-21	21-22	22-23	TOTAL
External Services 1. Engineering Services	10,000		50,000	50,000				110,000
Internal Services 1. Regular Pay			10,000	10,000				20,000
Construction/Acquistion 1. Building Improvements	15,000							15,000
Other Project Costs								
TOTAL COST	25,000		60,000	60,000				145,000

PROJECT FUNDING	Prior Years	17-18	18-19	19-20	20-21	21-22	22-23	TOTAL
General Fund Block Grant Fund	25,000		60,000	60,000				25,000 120,000
TOTAL FUNDING	25,000		60,000	60,000				145,000

Project: City Facilities Doors & Exits

Department: Facilities Maintenance Division

Project Number: 9383

Project Description and Location:

Repairs to doors, installation of lighted exit signs and panic bars at various City buildings.

Completion Schedule: Start Date 01 JUL 2016 Completion Date 30 JUN 2018

Estimated Annual Operating Budget Cost/Savings	Fiscal Impact:
Personnel Equipment/Supplies Maintenance Oth	
Estimated Annual Costs <savings>: Date Costs <savings> Will Occur:</savings></savings>	

PROJECT COSTS	Prior Years	17-18	18-19	19-20	20-21	21-22	22-23	TOTAL
External Services 1. Engineering Services 2. Other Professional Services	5,000 5,000							5,000 5,000
Internal Services								
Construction/Acquistion 1. Improvements	50,000							50,000
Other Project Costs								
TOTAL COST	60,000							60,000

PROJECT FUNDING	Prior Years	17-18	18-19	19-20	20-21	21-22	22-23	TOTAL
1. General Fund	60,000							60,000
TOTAL FUNDING	60,000							60,000

Project: Electric Locking System

Department: Facilities Maintenance Division

Project Number: 9533

Project Description and Location:
Project provides for electric locking and card readers for four door openings at City Hall.

Start Date **Completion Date** Completion Schedule: 01 JUL 2018 30 JUN 2019

Estimated Annual Operating Budget Cost/Savings		Fiscal Impact: Project delayed due to lack of General Fund resources.
Personnel Equipment/Supplies Maintenance	Other	
Estimated Annual Costs < Savings > : Date Costs < Savings > Will Occur:		

PROJECT COSTS	Prior Years	17-18	18-19	19-20	20-21	21-22	22-23	TOTAL
External Services								
Internal Services								
Construction/Acquistion 1. Equipment			15,000					15,000
Other Project Costs 1. Contingencies			5,000					5,000
TOTAL COST			20,000					20,000

PROJECT FUNDING	Prior Years	17-18	18-19	19-20	20-21	21-22	22-23	TOTAL
1. General Fund			20,000					20,000
TOTAL FUNDING			20,000					20,000

Project: City Hall Improvements

Department: Facilities Maintenance Division

Project Number: 9612

Project Description and Location:

Project provides for the rehabilation of City Hall, Rotunda and Public Safety Building to include painting, carpeting, replacing ceiling tiles, replacing elevator and furbishing alterations necessary to accommodate the relocation of office staff after the new Police facility is complete. Improvements would satisfy City Hall space needs for the foreseeable future.

Completion Schedule: Start Date 01 JUL 2018 Completion Date 30 JUN 2019

Estimated Annual Operating Budget Cost/Savings	Fiscal Impact: Project would require bond financing supported by a dedicated revenue source.
Personnel Equipment/Supplies Maintenance Other	The second control of
Estimated Annual Costs <savings>: Date Costs <savings> Will Occur:</savings></savings>	

PROJECT COSTS	Prior Years	17-18	18-19	19-20	20-21	21-22	22-23	TOTAL
External Services								
Internal Services 1. Regular Pay			50,000					50,000
Construction/Acquistion 1. Remodeling & Alteration	100,000		1,800,000					1,900,000
Other Project Costs 1. Contingencies			150,000					150,000
TOTAL COST	100,000		2,000,000					2,100,000

PROJECT FUNDING	Prior Years	17-18	18-19	19-20	20-21	21-22	22-23	TOTAL
Bond Financing General Fund	100,000		2,000,000					2,000,000
TOTAL FUNDING	100,000		2,000,000					2,100,000

Project: Sherwood Hall Repairs-Carpet

Department: Facilities Maintenance Division

Project Number: 9712

Project Description and Location:

Project provides for the rehabilation of the Community Center and Sherwood Hall to include painting, carpet, replacing the boilers, replacing theatre lighting control system and replacing the stage subflooring and tiles.

Completion Schedule: Start Date 01 JUL 2016 Completion Date 30 JUN 2019

Estimated Annual Operating Budget Cost/Savings	Fiscal Impact:
Personnel Equipment/Supplies Maintenance Other	Project would require bond financing supported by a dedicated revenue source. Recreation-Parks division has requested that Sherwood Hall carpet (\$100,000) be replaced and upgrades totaling \$68,300 be funded including curtains, lighting and
Estimated Annual Costs < Savings>:	sound system.
Date Costs < Savings > Will Occur:	

PROJECT COSTS	Prior Years	17-18	18-19	19-20	20-21	21-22	22-23	TOTAL
External Services 1. Engineering Services			100,000					100,000
Internal Services 1. Regular Pay			50,000					50,000
Construction/Acquistion 1. Remodeling & Alteration 2. Remodeling & Alteration	57,500		1,800,000					1,800,000 57,500
Other Project Costs 1. Contingencies			50,000					50,000
TOTAL COST	57,500		2,000,000					2,057,500

PROJECT FUNDING	Prior Years	17-18	18-19	19-20	20-21	21-22	22-23	TOTAL
Bond Financing Measure V Fund	57,500		2,000,000					2,000,000 57,500
TOTAL FUNDING	57,500		2,000,000					2,057,500

Project: Reroof Public Buildings

Department: Facilities Maintenance Division

Project Number: 9718

Project Description and Location:
Repair or replace leaking roofs at City Hall, City Yard, Police Depatment and other City facilities.

Start Date **Completion Date** Completion Schedule: 01 JUL 2015 30 JUN 2019

Estimated Annual Operating Budget Cost/Savings	Fiscal Impact:
Personnel Equipment/Supplies Maintenance	er
Estimated Annual Costs < Savings>: Date Costs < Savings> Will Occur:	

PROJECT COSTS	Prior Years	17-18	18-19	19-20	20-21	21-22	22-23	TOTAL
External Services 1. Engineering Services	10,000		5,000					15,000
Internal Services 1. Regular Pay	6,000		3,000					9,000
Construction/Acquistion 1. Remodeling & Alteration 2. Remodeling & Alteration	195,000 60,000		75,000					270,000 60,000
Other Project Costs 1. Contingencies	4,000		2,000					6,000
TOTAL COST	275,000		85,000					360,000

PROJECT FUNDING	Prior Years	17-18	18-19	19-20	20-21	21-22	22-23	TOTAL
 General Fund Measure V Fund Measure G Fund 	45,000 60,000 170,000		85,000					45,000 60,000 255,000
TOTAL FUNDING	275,000		85,000					360,000

Project: City Facilities Repainting

Department: Facilities Maintenance Division

Project Number: 9875

Project Description and Location:

Exterior painting of various park structures and City buildings. In FY 2017-18 the projects includes interior painting at Hebbron (teen lounge area, hallway and two small conference rooms).

Completion Schedule: Start Date 01 APR 2008 Completion Date 30 JUN 2019

Estimated Annual Operating Budget Cost/Savings	Fiscal Impact: Future project costs have been deferred due to lack of General Fund resources.
Personnel Equipment/Supplies Maintenance Othe	Tutule project costs have been deteried due to lack of deficial runa resources.
Estimated Annual Costs < Savings > : Date Costs < Savings > Will Occur:	

PROJECT COSTS	Prior Years	17-18	18-19	19-20	20-21	21-22	22-23	TOTAL
External Services								
Internal Services								
Construction/Acquistion								
1. Remodeling & Alteration	105,000		50,000					155,000
Other Project Costs								
TOTAL COST	105,000		50,000					155,000

PROJECT FUNDING	Prior Years	17-18	18-19	19-20	20-21	21-22	22-23	TOTAL
General Fund Measure V Fund Measure G Fund	50,000 5,000 50,000		50,000					50,000 5,000 100,000
TOTAL FUNDING	105,000		50,000					155,000

Project: Energy Miser Appliances/Lights

Department: Facilities Maintenance Division

Project Number: 9961

Project Description and Location:

Provide for energy efficient appliances in City facilities and automated lighting controls for City Hall and Community Center.

Completion Schedule: Start Date 01 JUL 2018 Completion Date 30 JUN 2019

Estimated Annual Operating Budget Cost/Savings	Fiscal Impact: Upgrading will reduce energy consumption and costs.
Personnel Equipment/Supplies Maintenance Otl	opgrading will reduce energy concumption and costs.
Estimated Annual Costs <savings>: Date Costs <savings> Will Occur:</savings></savings>	

PROJECT COSTS	Prior Years	17-18	18-19	19-20	20-21	21-22	22-23	TOTAL
External Services								
Internal Services								
Construction/Acquistion 1. Improvements 2. Equipment			15,000 200,000					15,000 200,000
Other Project Costs								
TOTAL COST			215,000					215,000

PROJECT FUNDING	Prior Years	17-18	18-19	19-20	20-21	21-22	22-23	TOTAL
1. State or Federal Grants			215,000					215,000
TOTAL FUNDING			215,000					215,000

Project: Double Pane Windows

Department: Facilities Maintenance Division

Project Number: 9966

Project Description and Location:
Project provides for double pane windows and/or skylights at appropriate facilities.

Start Date **Completion Date** Completion Schedule: 30 JUN 2019 01 JUL 2018

Estimated Annual Operating Budget Cost/Savings	Fiscal Impact:
Personnel Equipment/Supplies Maintenance Other	Installation of double pane windows will provide insulation properties to reduce energy loss. Skylights will provide ambient light to reduce the reliance on artificial lighting.
Estimated Annual Costs <savings>:</savings>	
Date Costs <savings> Will Occur:</savings>	

PROJECT COSTS	Prior Years	17-18	18-19	19-20	20-21	21-22	22-23	TOTAL
External Services 1. Other Professional Services			500,000					500,000
Internal Services								
Construction/Acquistion 1. Improvements			250,000					250,000
Other Project Costs								
TOTAL COST			750,000					750,000

PROJECT FUNDING	Prior Years	17-18	18-19	19-20	20-21	21-22	22-23	TOTAL
1. State or Federal Grants			750,000					750,000
TOTAL FUNDING			750,000					750,000

Project: Weatherization City Facilities

Department: Facilities Maintenance Division

Project Number: 9967

Project Description and Location	Pro	iect	Descri	ption	and	Location
---	-----	------	--------	-------	-----	----------


Project provides for weatherization and insulation of City facilities.

Completion Schedule: Start Date 01 JUL 2018 Completion Date 30 JUN 2019

Estimated Annual Operating Budget Cost/Savings	Fiscal Impact: Retrofitting will reduce energy consumption and costs.	
Personnel Equipment/Supplies Maintenance Other	Retrolltling will reduce energy consumption and costs.	
Estimated Annual Costs < Savings >: Date Costs < Savings > Will Occur:		

PROJECT COSTS	Prior Years	17-18	18-19	19-20	20-21	21-22	22-23	TOTAL
External Services								
Internal Services								
Construction/Acquistion 1. Improvements			3,000,000					3,000,000
Other Project Costs								
TOTAL COST			3,000,000					3,000,000

PROJECT FUNDING	Prior Years	17-18	18-19	19-20	20-21	21-22	22-23	TOTAL
1. State or Federal Grants			3,000,000					3,000,000
TOTAL FUNDING			3,000,000					3,000,000



Fleet/Equipment Maintenance

Fund / CIP - Project Name	PrevYrs.	17-18	18-19	19-20	20-21	21-22	22-23	Total Years
9045 - CEDD Vehicle Replacement	120,000							120,000
9210 - Fire Command/Staff Vehicles	181,000	155,000	150,000					486,000
9226 - Fleet Consolidation & Replacement	250,000	70,000	250,000		100,000	100,000	250,000	1,020,000
9269 - Facilities Vehicles Repl.			20,900	20,900	20,900	20,900	20,900	104,500
9270 - Parks Vehicles Replacement			26,950	26,950	26,950	26,950	26,950	134,750
9271 - Urban Forestry Equip Replacement			149,490	149,490	149,490	149,490	149,490	747,450
9273 - Fleet Vehicles Replacement			4,950	4,950	4,950	4,950	4,950	24,750
9274 - Wastewater Equipment			18,810	18,810	18,810	18,810	18,810	94,050
9525 - Fleet Replacement	310,000	150,000		150,000		150,000	150,000	910,000
9540 - Fire Apparatus Repl Leases	3,259,200	806,100	806,100	806,400	568,900	424,200	340,100	7,011,000
9579 - Police Vehicle Replacement	2,615,600	650,000	650,000	650,000	650,000	650,000	650,000	6,515,600
9588 - Fire Vehicles	781,440							781,440
Grand Total	7,517,240	1,831,100	2,077,200	1,827,500	1,540,000	1,545,300	1,611,200	17,949,540

Project: CEDD Vehicle Replacement

Department: Fleet Replacement & Maint

Project Number: 9045

Project Description and Location:

Purchase of new vehicles to replace existing antiquated vehicles with an emphasis on reduction of emissions.

Completion Schedule: Start Date 01 JUL 2013 Completion Date 30 JUN 2018

Estimated Annual Operating Budget Cost/Savings							
cvclePersonnel	Equipment/Supplies	Maintenance	Other				
	I Costs <savings>: avings> Will Occur:</savings>						

Fiscal Impact:

Replacement vehicles are needed for the Building and Planning Divisions. Permit Center revenue for both the Building and Current Planning can be utilized to assist in the maintenance of the vehicles. Because the increase in the number of Code Enforcement Officers (6 in total), most of the vehicles in prior years went to Code Enforcement. Aging vehicles will be replaced as they reach the end of their life

00				120,000
00				120,000
	000			

PROJECT FUNDING	Prior Years	17-18	18-19	19-20	20-21	21-22	22-23	TOTAL
1. Measure G Fund	120,000							120,000
TOTAL FUNDING	120,000							120,000

PROJECT COSTS

Project: Fire Command/Staff Vehicles

Department: Fleet Replacement & Maint

Prior Years

17-18

Project Number: 9210

Project Description and Location:

Project provides for the replacement of two command vehicles, acquisition of two squad vehicles for emergency response, three fire prevention staff vehicles, and three utility pick-up trucks.

Completion Schedule: Start Date 01 JUL 2016 Completion Date 30 JUN 2019

20-21

Estimated Annual Operating Budget Cost/Savings							
Personnel	Equipment/Supplies	Maintenance	Other				
	l Costs <savings>: avings> Will Occur:</savings>						

Fiscal Impact:

19-20

FY 16/17 will acquire two squad/rescue vehicles for implementation of a squad response program as well as replace two command vehicles and three fire prevention vehicles. FY 17/18 will replace three utility vehicles which, coupled with Projects 9540 & 9588 will complete the process of bringing SFD apparatus into a state of good repair.

21-22

22-23

External Services						
Internal Services						
Construction/Acquistion 1. Rolling Equipment 2. Rolling Equipment	181,000	155,000	150,000			336,000 150,000
Other Project Costs						
TOTAL COST	181,000	155,000	150,000			486,000

18-19

PROJECT FUNDING	Prior Years	17-18	18-19	19-20	20-21	21-22	22-23	TOTAL
Measure G Fund Fire Mitigation	181,000	155,000	150,000					336,000 150,000
TOTAL FUNDING	181,000	155,000	150,000					486,000

TOTAL

Project: Fleet Consolidation & Replacement

Department: Fleet Replacement & Maint

Project Number: 9226

Project Description and Location:

Six year project to replace and consolidate vehicles fleets of Public Works Police and Fire under a centralized fleet management activity.

Completion Schedule: Start Date 01 JUL 2016 Completion Date 15 JUN 2023

Estimated Annual Operating Budget Cost/Savings		Fiscal Impact: As vehicle are replaced, a usage and maintenance fee will be assessed the
Personnel Equipment/Supplies Maintenance	Other	department to provide for vehicle replacement at appropriate intervals.
Estimated Annual Costs <savings>: Date Costs <savings> Will Occur:</savings></savings>		

PROJECT COSTS	Prior Years	17-18	18-19	19-20	20-21	21-22	22-23	TOTAL
External Services 1. Other Professional Services	100,000							100,000
Internal Services								
Construction/Acquistion 1. Mach, Furniture & Equip	150,000	70,000	250,000		100,000	100,000	250,000	920,000
Other Project Costs 1. Contingencies								
TOTAL COST	250,000	70,000	250,000		100,000	100,000	250,000	1,020,000

PROJECT FUNDING	Prior Years	17-18	18-19	19-20	20-21	21-22	22-23	TOTAL
1. Measure G Fund	250,000	70,000	250,000		100,000	100,000	250,000	1,020,000
TOTAL FUNDING	250,000	70,000	250,000		100,000	100,000	250,000	1,020,000

Project: Facilities Vehicles Repl.

Department: Fleet Replacement & Maint

Project Number: 9269

Replace facilities mechanics vehicles.

Completion Schedule: Start Date 01 JUL 2017 Completion Date 30 JUN 2023

Estimated Annual Operating Budget Cost/Savings	Fiscal Impact:
Personnel Equipment/Supplies Maintenance Oth	
Estimated Annual Costs < Savings>: Date Costs < Savings> Will Occur:	

PROJECT COSTS	Prior Years	17-18	18-19	19-20	20-21	21-22	22-23	TOTAL
External Services								
Internal Services								
Construction/Acquistion								
1. Rolling Equipment			19,000	19,000	19,000	19,000	19,000	95,000
Other Project Costs								
1. Contingencies			1,900	1,900	1,900	1,900	1,900	9,500
TOTAL COST			20,900	20,900	20,900	20,900	20,900	104,500

PROJECT FUNDING	Prior Years	17-18	18-19	19-20	20-21	21-22	22-23	TOTAL
1. Measure G Fund			20,900	20,900	20,900	20,900	20,900	104,500
TOTAL FUNDING			20,900	20,900	20,900	20,900	20,900	104,500

Project: Parks Vehicles Replacement

Department: Fleet Replacement & Maint

Project Number: 9270

Project	Description	and	Location:
---------	--------------------	-----	-----------

Vehcile Replacement

Completion Schedule: Start Date 01 JUL 2017 Completion Date 30 JUN 2023

Estimated Annual Operating Budget Cost/Savings		Fiscal Impact:
Personnel Equipment/Supplies Maintenance	Other	
Estimated Annual Costs < Savings>: Date Costs < Savings> Will Occur:		

PROJECT COSTS	Prior Years	17-18	18-19	19-20	20-21	21-22	22-23	TOTAL
External Services								
Internal Services								
Construction/Acquistion 1. Rolling Equipment			24,500	24,500	24,500	24,500	24,500	122,500
Other Project Costs 1. Contingencies			2,450	2,450	2,450	2,450	2,450	12,250
TOTAL COST			26,950	26,950	26,950	26,950	26,950	134,750

PROJECT FUNDING	Prior Years	17-18	18-19	19-20	20-21	21-22	22-23	TOTAL
1. Measure G Fund			26,950	26,950	26,950	26,950	26,950	134,750
TOTAL FUNDING			26,950	26,950	26,950	26,950	26,950	134,750

Project: Urban Forestry Equip Replacement

Department: Fleet Replacement & Maint

Project Number: 9271

Project Description and Location:
Replace Urban Forestry Aerial Lifts, Brush Chippers, Chipper Trucks and Auxiliary Pickup.

Start Date **Completion Date** Completion Schedule: 01 JUL 2017 30 JUN 2023

Estimated Annual Operating Budget Cost/Savings	Fiscal Impact:
Personnel Equipment/Supplies Maintenance Oth	
Estimated Annual Costs <savings>: Date Costs <savings> Will Occur:</savings></savings>	

PROJECT COSTS	Prior Years	17-18	18-19	19-20	20-21	21-22	22-23	TOTAL
External Services								
Internal Services								
Construction/Acquistion								
1. Rolling Equipment			135,900	135,900	135,900	135,900	135,900	679,500
Other Project Costs								
1. Contingencies			13,590	13,590	13,590	13,590	13,590	67,950
TOTAL COST			149,490	149,490	149,490	149,490	149,490	747,450

PROJECT FUNDING	Prior Years	17-18	18-19	19-20	20-21	21-22	22-23	TOTAL
1. Measure G Fund			149,490	149,490	149,490	149,490	149,490	747,450
TOTAL FUNDING			149,490	149,490	149,490	149,490	149,490	747,450

Project: Fleet Vehicles Replacement

Department: Fleet Replacement & Maint

Project Number: 9273

Proje	ct	Des	cription	and	Location:

Trip vehicle replacement.

Completion Schedule: Start Date 01 JUL 2017 Completion Date 30 JUN 2023

Estimated Annual Operating Budget Cost/Savings	Fiscal Impact:	
Personnel Equipment/Supplies Maintenance	Other	
Estimated Annual Costs < Savings>: Date Costs < Savings> Will Occur:		

Prior Years	17-18	18-19	19-20	20-21	21-22	22-23	TOTAL
		4,500	4,500	4,500	4,500	4,500	22,500
		450	450	450	450	450	2,250
		4.950	4.950	4.950	4.950	4,950	24,750
	Prior Years	Prior Years 17-18	4,500	4,500 4,500	4,500 4,500 4,500 450 450	4,500 4,500 4,500 4,500 4,500 450	4,500 4,500 4,500 4,500 4,500 4,500 450 450

PROJECT FUNDING	Prior Years	17-18	18-19	19-20	20-21	21-22	22-23	TOTAL
1. Measure G Fund			4,950	4,950	4,950	4,950	4,950	24,750
TOTAL FUNDING			4,950	4,950	4,950	4,950	4,950	24,750

Project: Wastewater Equipment

Department: Fleet Replacement & Maint

Project Number: 9274

Project	Description	and	Location:
---------	-------------	-----	-----------

Replace wastewater vehicles and six-inch pump equipment.

Completion Schedule: Start Date 01 JUL 2017 Completion Date 30 JUN 2023

Estimated Annual Operating Budget Cost/Savings	Fiscal Impact:	
Personnel Equipment/Supplies Maintenance	Other	
Estimated Annual Costs < Savings > : Date Costs < Savings > Will Occur:		

PROJECT COSTS	Prior Years	17-18	18-19	19-20	20-21	21-22	22-23	TOTAL
External Services								
Internal Services								
Construction/Acquistion 1. Rolling Equipment			17,100	17,100	17,100	17,100	17,100	85,500
Other Project Costs 1. Contingencies			1,710	1,710	1,710	1,710	1,710	8,550
TOTAL COST			18,810	18,810	18,810	18,810	18,810	94,050

PROJECT FUNDING	Prior Years	17-18	18-19	19-20	20-21	21-22	22-23	TOTAL
Measure G Fund Sewer Fund			18,810	18,810	18,810	18,810	18,810	94,050
TOTAL FUNDING			18,810	18,810	18,810	18,810	18,810	94,050

Project: Fleet Replacement

Department: Fleet Replacement & Maint

Project Number: 9525

Project Description and Location:

Project provides for the replacement of light/medium duty sedans, small trucks & dump trucks over the next six years.

Completion Schedule: Start Date 13 FEB 2007 Completion Date 30 JUN 2023

Estimated Annual Operating Budget Cost/Savings	Fiscal Impact:
Personnel Equipment/Supplies Maintenance Oth	
Estimated Annual Costs <savings>: Date Costs <savings> Will Occur:</savings></savings>	

PROJECT COSTS	Prior Years	17-18	18-19	19-20	20-21	21-22	22-23	TOTAL
External Services								
Internal Services								
Construction/Acquistion								
1. Rolling Equipment	310,000	150,000		150,000		150,000	150,000	910,000
Other Project Costs								
TOTAL COST	310,000	150,000		150,000		150,000	150,000	910,000

PROJECT FUNDING	Prior Years	17-18	18-19	19-20	20-21	21-22	22-23	TOTAL
General Fund Measure G Fund	60,000 250,000	150,000		150,000		150,000	150,000	60,000 850,000
TOTAL FUNDING	310,000	150,000		150,000		150,000	150,000	910,000

Project: Fire Apparatus Repl Leases

Department: Fleet Replacement & Maint

Project Number: 9540

Project Description and Location:

Project provides for the acquisition of two (2) aerial ladder trucks, four (4) fire engines, and an Aircraft Rescue Firefighting Vehicle.

Completion Schedule: Start Date 01 JUL 2006 Completion Date 30 JUN 2023

Estimated An	nual Operating Budge	et Cost/Savings	
Personnel	Equipment/Supplies	Maintenance	Other
	l Costs <savings>: avings> Will Occur:</savings>		

Fiscal Impact:

In FY 2013-14 a lease purchase of one Tiller Ladder Truck and one Fire Engine Apparatus (\$1,623,705) and one Aircraft Firefighting vehicle (\$359,534) was approved. Airport funds one-half of Rosenbauer Airwolf lease (\$72,340). In FY 2014-15 funding a lease/purchase of an additional Tiller Ladder truck and one Fire Engine. FY 16/17 provided one (1) fire engine.

PROJECT COSTS	Prior Years	17-18	18-19	19-20	20-21	21-22	22-23	TOTAL
External Services								
Internal Services								
Construction/Acquistion								
Other Project Costs								
1. Principal on Loans/Leases 2. Interest on Loans/Leases	2,966,600 292,600	691,400 114,700	716,900 89,200	738,500 67,900	523,600 45,300	392,200 32,000	318,800 21,300	6,348,000 663,000
2. morest on Estino/Estados	232,000	114,700	33,200	37,300	10,000	32,000	21,000	333,000
TOTAL COST	3,259,200	806,100	806,100	806,400	568,900	424,200	340,100	7,011,000

PROJECT FUNDING	Prior Years	17-18	18-19	19-20	20-21	21-22	22-23	TOTAL
 General Fund Fire Mitigation Fee Airport Fund Measure G Fund 	689,300 1,791,900 89,800 688,200	28,500 777,600	150,000 29,100 627,000	190,700 29,700 586,000	538,600 30,300	424,200	340,100	689,300 3,435,500 207,400 2,678,800
TOTAL FUNDING	3,259,200	806,100	806,100	806,400	568,900	424,200	340,100	7,011,000

Project: Police Vehicle Replacement

Department: Fleet Replacement & Maint

Project Number: 9579

Project Description and Location:

Project provides for replacement of police vehicles and mobile computers. Annual appropriation (\$500,000) funds the replacement of up to ten patrol vehicles per year.

Completion Schedule: Start Date 01 JUL 2006 Completion Date 30 JUN 2023

Estimated Annual Operating Budget Cost/Savings	Fiscal Impact: Project also provides for replacement of mobile computer terminals as required.
Personnel Equipment/Supplies Maintenance Ot	Troject also provides for replacement of mobile computer terminals as required.
Estimated Annual Costs < Savings>: Date Costs < Savings> Will Occur:	

PROJECT COSTS	Prior Years	17-18	18-19	19-20	20-21	21-22	22-23	TOTAL
External Services								
Internal Services								
1. Professional Services	94,100							94,100
Construction/Acquistion 1. Rolling Equipment	2,020,900	650,000	650,000	650,000	650,000	650,000	650,000	5,920,900
Parking Scooters	125,000	030,000	050,000	050,000	030,000	050,000	050,000	125,000
Other Project Costs								
1. Refunds & Reimb Damages	375,600							375,600
TOTAL COST	2,615,600	650,000	650,000	650,000	650,000	650,000	650,000	6,515,600

PROJECT FUNDING	Prior Years	17-18	18-19	19-20	20-21	21-22	22-23	TOTAL
JAG Recovery California Energy Commission Measure V Fund Measure G Fund	940,600 125,000 120,000 1,430,000	650,000	650,000	650,000	650,000	650,000	650,000	940,600 125,000 120,000 5,330,000
TOTAL FUNDING	2,615,600	650,000	650,000	650,000	650,000	650,000	650,000	6,515,600

Project: Fire Vehicles

Department: Fleet Replacement & Maint

Project Number: 9588

Project Description and Location:

FY 2016-2017 provides for the replacement of a 2004 Hazmat Unit with a new Hazmat/Light/Air Rescue Unit.

Completion Schedule: Start Date 01 JUL 2006 Completion Date 30 JUN 2017


Estimated Annual Operating Budget Cost/Savings							
Personnel	Equipment/Supplies	Maintenance	Other				
	al Costs <savings>: Savings> Will Occur:</savings>						

Fiscal Impact:

FY 2016-17 provides the Department with a new Hazmat/Light/Air Unit. The Department applied for a \$240,000 grant from UASI to offset the cost to the City. The City would have to contribute the balance of \$547,173.

PROJECT COSTS	Prior Years	17-18	18-19	19-20	20-21	21-22	22-23	TOTAL
External Services								
Internal Services								
Construction/Acquistion								
Rolling Equipment	781,440							781,440
Other Project Costs								
TOTAL COST	781,440							781,440

PROJECT FUNDING	Prior Years	17-18	18-19	19-20	20-21	21-22	22-23	TOTAL
UASI Grant Funding Measure G Fund	234,240 547,200							234,240 547,200
TOTAL FUNDING	781,440							781,440



Fire

Fund / CIP - Project Name	PrevYrs.	17-18	18-19	19-20	20-21	21-22	22-23	Total Years
9213 - Fire Radio Comm/Mobile Data Comp	58,000	8,000	30,000	30,000	30,000	30,000	30,000	216,000
9235 - Fire Station Renovations	891,000	900,000	935,000	628,500				3,354,500
9377 - Fire EMS & Safety Equipment	1,512,600	140,000	105,000	105,000	105,000	105,000	105,000	2,177,600
9384 - Fire Hose & Nozzle Replacement	196,900	18,000	45,000	45,000	45,000	45,000	45,000	439,900
9411 - Fire Hydrant Repairs	118,000	45,000	45,000	30,000	30,000	30,000	30,000	328,000
9527 - Fire Safety Gear & Equipment	455,000	120,000	70,000	70,000	70,000	70,000	70,000	925,000
9541 - Fire Stations Repairs	515,900	75,000						590,900
9626 - Fire Station 7							11,175,000	11,175,000
9984 - Fire Training Tower	60,000					10,000	10,000	80,000
9985 - Mobile Command Veh Recur Cost	18,000	18,000	28,000	18,000	18,000	18,000	18,000	136,000
9987 - Fire Sta. Alerting Sys Update	60,000	50,000	20,000	20,000	20,000	20,000	20,000	210,000
9989 - Self-Contained Breathing Apparatus	1,040,366		9,000	9,000	9,000	9,000	9,000	1,085,366
9992 - Commercial Washer & Dryer	76,000							76,000
Grand Total	5,001,766	1,374,000	1,287,000	955,500	327,000	337,000	11,512,000	20,794,266

Project: Fire Radio Comm/Mobile Data Comp

Department: Fire Department

Project Number: 9213

Project Description and Location:
Project provides for 16 portable radios over replacement of mobile data computers in all fire apparatus.

Start Date **Completion Date** Completion Schedule: 01 JUL 2016 30 JUN 2023

Estimated Annual Operating Budget Cost/Savings	Fiscal Impact:
Personnel Equipment/Supplies Maintenance Other	FY 16/17 & FY 17/18 will acquire eight (8) portable radios per fiscal cycle for new employees. 5 mobile data computers will be replaced annually starting in FY 16/17.
Estimated Annual Costs < Savings > : Date Costs < Savings > Will Occur:	

PROJECT COSTS	Prior Years	17-18	18-19	19-20	20-21	21-22	22-23	TOTAL
External Services								
Internal Services								
Construction/Acquistion								
Radio Equipment Fire Equipment	30,000 28,000	8,000	30,000	30,000	30,000	30,000	30,000	180,000 36,000
Other Project Costs								
TOTAL COST	58,000	8,000	30,000	30,000	30,000	30,000	30,000	216,000

PROJECT FUNDING	Prior Years	17-18	18-19	19-20	20-21	21-22	22-23	TOTAL
1. Measure G Fund	58,000	8,000	30,000	30,000	30,000	30,000	30,000	216,000
TOTAL FUNDING	58,000	8,000	30,000	30,000	30,000	30,000	30,000	216,000

cycle for new

Project: Fire Station Renovations

Department: Fire Department

Project Number: 9235

Project Description and Location:

Project provides for fire station renovations of all 6 Fire Stations. Project also provides for emergency generators and fueling stations and much needed improvements like women's restrooms, kithcen remodeling, new roofs, parking lot resurfacing, fencing and painting.

Completion Schedule: Start Date 01 JUL 2015 Completion Date 30 JUN 2019

Estimated Annual Operating Budget Cost/Savings	Fiscal Impact: FY 16/17 will provide for renovations for Fire Station 3. FY 17/18 & 18/19 will
Personnel Equipment/Supplies Maintenance Other	provide for renovations for Stations 1,2,4, and 6.
Estimated Annual Costs < Savings > : Date Costs < Savings > Will Occur:	

PROJECT COSTS	Prior Years	17-18	18-19	19-20	20-21	21-22	22-23	TOTAL
External Services								
Internal Services								
Construction/Acquistion								
Improvements Improvements Improvements Improvements	891,000	153,500 361,500 385,000	153,500 428,500 353,000	200,000 428,500				1,398,000 1,218,500 738,000
Other Project Costs								
TOTAL COST	004.000	000 000	005.000	200 500				0.054.500
TOTAL COST	891,000	900,000	935,000	628,500				3,354,500

PROJECT FUNDING	Prior Years	17-18	18-19	19-20	20-21	21-22	22-23	TOTAL
1. Measure G Fund	891,000	900,000	935,000	628,500				3,354,500
TOTAL FUNDING	891,000	900,000	935,000	628,500				3,354,500

Project: Fire EMS & Safety Equipment

Department: Fire Department

Project Number: 9377

Project Description and Location:

Project provides for acquisition, replacement and maintenance of mandated safety equipment.

Completion Schedule: Start Date 01 JUL 1995 Completion Date 30 JUN 2022

Estimated Annual Operating Budget Cost/Savings		Fiscal Impact: CSA-74 funds are allocated annually for EMS equipment, maintenance, and supplies.
Personnel Equipment/Supplies Maintenance	Other	SO, C, T Turius are anocated armadily for EMO equipment, maintenance, and supplies.
Estimated Annual Costs < Savings > : Date Costs < Savings > Will Occur:		

PROJECT COSTS	Prior Years	17-18	18-19	19-20	20-21	21-22	22-23	TOTAL
External Services								
Internal Services								
Construction/Acquistion								
1. Other Mach, Furn, & Equip 2. Other Mach, Furn, & Equip	1,382,600 50,000	140,000	105,000	105,000	105,000	105,000	105,000	2,047,600 50,000
3. Other Mach, Furn & Equip	80,000							80,000
Other Project Costs								
TOTAL COST	1,512,600	140,000	105,000	105,000	105,000	105,000	105,000	2,177,600

PROJECT FUNDING	Prior Years	17-18	18-19	19-20	20-21	21-22	22-23	TOTAL
 County CSA 74 General Fund Measure V Fund 	1,422,200 10,400 80,000	140,000	105,000	105,000	105,000	105,000	105,000	2,087,200 10,400 80,000
TOTAL FUNDING	1,512,600	140,000	105,000	105,000	105,000	105,000	105,000	2,177,600

Project: Fire Hose & Nozzle Replacement

Department: Fire Department

Project Number: 9384

Project Description and Location:

Project provides for the replacement/upgrade of nozzles and fire hoses. The department's 5" hose is reaching the manufacture's life expectancy of 10 years.

Completion Schedule: Start Date 01 JUL 2006 Completion Date 30 JUN 2023

Estimated Annual Operating Budget Cost/Savings									
Maintenance	Other								
	get Cost/Savings Maintenance								

Fiscal Impact:

Replacement of nozzles and hose will minimize repairs and maintenance of aging equipment. This will allow personnel to commit to other fire department projects and/or assignments. \$30,000 over 3 years will replace all 5" hose, this will eliminate a one-time purchase of \$90,000 to replace all 5" hose. In FY 2015-16 project will also replace 1 1/2" and 2 1/2" hose.

PROJECT COSTS	Prior Years	17-18	18-19	19-20	20-21	21-22	22-23	TOTAL
External Services								
Internal Services								
internal Services								
Construction/Acquistion								
1. Other Mach, Furn, & Equip 2. Other Mach, Furn, & Equip	64,900 132,000	10,000 8,000	15,000 30,000	15,000 30,000	15,000 30,000	15,000 30,000	15,000 30,000	149,900 290,000
Other Project Costs								
TOTAL COOT								
TOTAL COST	196,900	18,000	45,000	45,000	45,000	45,000	45,000	439,900

PROJECT FUNDING	Prior Years	17-18	18-19	19-20	20-21	21-22	22-23	TOTAL
General Fund Measure G Fund	96,900 100,000	18,000	45,000	45,000	45,000	45,000	45,000	96,900 343,000
TOTAL FUNDING	196,900	18,000	45,000	45,000	45,000	45,000	45,000	439,900

Project: Fire Hydrant Repairs

Department: Fire Department

Project Number: 9411

Project Description and Location:

Project provides for repairs of fire hydrants in the Alco Water service areas within the City of Salinas. Project also provides for replacement of existing old style hydrants in Alco Water service areas within the City of Salinas with the current city fire hydrant specified.

Completion Schedule: Start Date 31 DEC 2005 Completion Date 30 JUN 2023

Estimated Ar	nual Operating Budge	et Cost/Savings	
Personnel	Equipment/Supplies	Maintenance	Other
	l Costs <savings>: avings> Will Occur:</savings>		

Fiscal Impact:

The City's franchise agreement with Alco Water does not provide for repairs or replacement of hydrants by Alco Water. Continued general fund allocations are necessary. There are currently 10 fire hydrants that are out of service in the ALCO water area that will have a direct impact on firefighting operations. Avergae repairs cost \$3000-\$5000 per hydrant.

Prior Years	17-18	18-19	19-20	20-21	21-22	22-23	TOTAL
118,000	45,000	45,000	30,000	30,000	30,000	30,000	328,000
118.000	45.000	45.000	30.000	30.000	30.000	30.000	328,000
		118,000 45,000	118,000 45,000 45,000	118,000 45,000 45,000 30,000	118,000 45,000 45,000 30,000 30,000	118,000 45,000 45,000 30,000 30,000 30,000	118,000 45,000 45,000 30,000 30,000 30,000

PROJECT FUNDING	Prior Years	17-18	18-19	19-20	20-21	21-22	22-23	TOTAL
General Fund Measure V Fund	88,000 30,000	45,000	45,000	30,000	30,000	30,000	30,000	298,000 30,000
TOTAL FUNDING	118,000	45,000	45,000	30,000	30,000	30,000	30,000	328,000

Project: Fire Safety Gear & Equipment

Department: Fire Department

Project Number: 9527

Project Description and Location:

Project provides for the annual replacement of fire safety turnout gear, Personal Protective Equipment (PPE) and safety equipment.

Completion Schedule: Start Date 13 FEB 2007 Completion Date 30 JUN 2023

Estimated An	nual Operating Budge	t Cost/Savings	
Personnel	Equipment/Supplies	Maintenance	Other
	Costs <savings>:</savings>		

Fiscal Impact:

Safety gear is replaced annually as the CIP is funded, unfortunately, mandated cleaning after exposure to fire by-products and bio-hazards require that safety gear and PPE be professionally cleaned. FY 16/17 & 17/18 require additional funding acquire new PPE for new employees to implement the squad program and replace positions becoming vacant through attrition.

PROJECT COSTS	Prior Years	17-18	18-19	19-20	20-21	21-22	22-23	TOTAL
External Services								
Internal Services								
Construction/Acquistion								
Special Dept Supplies EMS PPE	295,000 45,000	45,000 15,000	55,000 15,000	55,000 15,000	55,000 15,000	55,000 15,000	55,000 15,000	615,000 135,000
3. Special Dept Supplies	115,000	60,000	.0,000	.0,000	.0,000	. 5,555	.0,000	175,000
Other Project Costs								
TOTAL COST	455,000	120,000	70,000	70,000	70,000	70,000	70,000	925,000

PROJECT FUNDING	Prior Years	17-18	18-19	19-20	20-21	21-22	22-23	TOTAL
 General Fund Fire Mitigation Fee Measure V Fund Measure G Fund 	245,000 100,000 80,000 30,000	120,000	20,000 50,000	20,000 50,000	20,000 50,000	20,000 50,000	20,000 50,000	465,000 350,000 80,000 30,000
TOTAL FUNDING	455,000	120,000	70,000	70,000	70,000	70,000	70,000	925,000

Project: Fire Stations Repairs

Department: Fire Department

Project Number: 9541

Project Description and Location:

Project provides for infrastructure repairs of fire stations and grounds, replacement of 25 year old office work stations, and replacement and repair of roll up apparatus doors. FY 15/16 & FY 16/17 provides for new mattresses and chairs for all six fire stations.

Completion Schedule: Start Date 01 JUL 2007 Completion Date 30 JUN 2018

Estimated Annual Operating Budget Cost/Savings	Fiscal Impact: EV 1/1/15 provided for roof replacement at Station // and roof repairs and wind
Personnel Equipment/Supplies Maintenance Other	FY 14/15 provided for roof replacement at Station 4 and roof repairs and wind replacement at Station 2 & 3. FY 16/17 & 17/18 will provide replacement of fire station roll up doors.
Estimated Annual Costs < Savings>:	
Date Costs <savings> Will Occur:</savings>	

PROJECT COSTS	Prior Years	17-18	18-19	19-20	20-21	21-22	22-23	TOTAL
External Services								
Internal Services								
Construction/Acquistion 1. Remodeling & Alteration 2. Remodeling & Alteration	490,900 25,000	75,000						565,900 25,000
Other Project Costs								
TOTAL COST	515,900	75,000						590,900

PROJECT FUNDING	Prior Years	17-18	18-19	19-20	20-21	21-22	22-23	TOTAL
General Fund Measure G Fund	440,900 75,000	75,000						440,900 150,000
TOTAL FUNDING	515,900	75,000						590,900

Project: Fire Station 7

Department: Fire Department

Project Number: 9626

Project Description and Location:

Fire Station 7 will be located in the new residential areas north of Boronda Road. Fire Station 7 will provide emergency services for the single-family and multi-family dwellings, commercial development and educational facilities planned in the northeast future growth area.

Completion Schedule: Start Date 01 JUL 2020 Completion Date 30 JUN 2022

Estimated Annual Operating Budget Cost/Savings	Fiscal Impact: Project assumes land acquisition (about one acre) and construction (about 12,000 to
Personnel Equipment/Supplies Maintenance Other	14,000 sq.ft.) of Fire Station 7 will be funded by developers. Annual operating costs will approach \$2,000,000.
Estimated Annual Costs <savings>: Date Costs <savings> Will Occur:</savings></savings>	

PROJECT COSTS	Prior Years	17-18	18-19	19-20	20-21	21-22	22-23	TOTAL
External Services 1. Architectural Services							175,000	175,000
Internal Services 1. Regular Pay-Inspection							125,000	125,000
Construction/Acquistion 1. New Buildings 2. Land							10,000,000 275,000	10,000,000 275,000
Other Project Costs 1. Furniture 2. Fire Equipment							100,000 500,000	100,000 500,000
TOTAL COST							11,175,000	11,175,000

PROJECT FUNDING	Prior Years	17-18	18-19	19-20	20-21	21-22	22-23	TOTAL
1. Development Impact Fees							11,175,000	11,175,000
TOTAL FUNDING							11,175,000	11,175,000

Project: Fire Training Tower

Department: Fire Department

Project Number: 9984

Project Description and Location:

Project provides for upgrades to the training tower and facilities at Fire Station 3 and the airport training site. Items include expansion of live fire training simulators at the airport training site and rehabilitation and construction of enahnced training props for rescue, firefighting, and hazardous materials.

Completion Schedule: Start Date 01 JUL 2016 Completion Date 30 JUN 2023

Estimated Annual Operating Budget Cost/Savings		Fiscal Impact: The peed to expend existing training facilities to meet the training mendates for all
Personnel Equipment/Supplies Maintenance	Other	The need to expand existing training facilities to meet the training mandates for all employees is critical to firefighter safety and exceeding service level expecations to the community. FY 16/17 will begin the enhancement of these much needed
Estimated Annual Costs < Savings > : Date Costs < Savings > Will Occur:		facilities.

PROJECT COSTS	Prior Years	17-18	18-19	19-20	20-21	21-22	22-23	TOTAL
External Services 1. Engineering Services 2. Other Professional Services	50,000 10,000					10,000	10,000	50,000 30,000
Internal Services								
Construction/Acquistion								
Other Project Costs								
TOTAL COST	60,000					10,000	10,000	80,000

PROJECT FUNDING	Prior Years	17-18	18-19	19-20	20-21	21-22	22-23	TOTAL
1. Measure G Fund	60,000					10,000	10,000	80,000
TOTAL FUNDING	60,000					10,000	10,000	80,000

Project: Mobile Command Veh Recur Cost

Department: Fire Department

Project Number: 9985

Project Description and Location:

This CIP would serve secure ongoing subscription services for satellite broadband, communications connectivity and ongoing hardware technology upgrades and support. The initial costs for these services were grant funded and ongoing grant funding is unsecured. This asset directly supports the City's EOC.

Completion Schedule: Start Date 01 JAN 2016 Completion Date 30 JUN 2023

Estimated Annual Operating Budget Cost/Savings								
Personnel	Equipment/Supplies	Maintenance	Other					
	Costs <savings>: avings> Will Occur:</savings>							

Fiscal Impact:

The Mobile Command Vehicle is a regional asset and is deployable to Monterey County public safety agencies as a "mutual aid resource". However, the unit is deployable and reimbursable through statewide agreements and is also reimbursable for regional "planned events". As this is the goal of the program, secured funding for recurring costs is necessary to avoid interruption and continuity of services.

PROJECT COSTS	Prior Years	17-18	18-19	19-20	20-21	21-22	22-23	TOTAL
External Services 1. Other Professional Services	18,000	18,000	18,000	18,000	18,000	18,000	18,000	126,000
Internal Services								
Construction/Acquistion 1. Equipment			10,000					10,000
Other Project Costs								
TOTAL COST	18,000	18,000	28,000	18,000	18,000	18,000	18,000	136,000

PROJECT FUNDING	Prior Years	17-18	18-19	19-20	20-21	21-22	22-23	TOTAL
1. Measure G Fund	18,000	18,000	28,000	18,000	18,000	18,000	18,000	136,000
TOTAL FUNDING	18,000	18,000	28,000	18,000	18,000	18,000	18,000	136,000

Project: Fire Sta. Alerting Sys Update

Department: Fire Department

Project Number: 9987

Project Description and Location:

The project builds on the upgrades completed at fire station #1 in FY 2009. Timely relay of critical dispatch information aids to reduce overall response times, reduce errors in dispatch and provide a layer of redundancy for critical dispatch communications systems. The current fire station alerting systems are over 30 years old and rely on antiquated voice technology.

Completion Schedule: Start Date 01 JUL 2015 Completion Date 30 JUN 2023

Estimated Annual Operating Budget Cost/Savings								
Personnel	Equipment/Supplies	Maintenance	Other					
	l Costs <savings>: avings> Will Occur:</savings>							

Fiscal Impact:

FY 2014-2015 provides for the purchase of a software interface from the County of Monterey CAD system to provide fire station alerting and CAD data to the fire stations as well as the upgrade of one station. This is proposed to coincide with the deployment of the Monterey County NGEN radio system. FY 2014-2015 upgrades one station; FY 2015-2016 upgrades two stations.

PROJECT COSTS	Prior Years	17-18	18-19	19-20	20-21	21-22	22-23	TOTAL
External Services 1. Other Professional Services		30,000						30,000
Internal Services								
Construction/Acquistion 1. Equipment	60,000	20,000	20,000	20,000	20,000	20,000	20,000	180,000
Other Project Costs								
TOTAL COST	60,000	50,000	20,000	20,000	20,000	20,000	20,000	210,000

PROJECT FUNDING	Prior Years	17-18	18-19	19-20	20-21	21-22	22-23	TOTAL
1. Measure G Fund	60,000	50,000	20,000	20,000	20,000	20,000	20,000	210,000
TOTAL FUNDING	60,000	50,000	20,000	20,000	20,000	20,000	20,000	210,000

Project: Self-Contained Breathing Apparatus

Department: Fire Department

Project Number: 9989

Project Description and Location:

Project replaced SCBA's that were rapidly reaching the end of service life expectancy of 10 years; Project provides for required annual maintenance by an outside source.

Completion Schedule: Start Date 01 JUL 2010 Completion Date 30 JUN 2023

Estimated Annual Operating Budget Cost/Savings	Fiscal Impact:
Personnel Equipment/Supplies Maintenance	\$536,360 was required to replace all SCBA units. A 2014 FEMA Grant provided 90% (\$482,724) of the cost to replacement SCBA's. \$9,000 is allocated for annual servicing and repairs.
Estimated Annual Costs <savings>: Date Costs <savings> Will Occur:</savings></savings>	
Date Costs \ Javings > Will Occur.	

PROJECT COSTS	Prior Years	17-18	18-19	19-20	20-21	21-22	22-23	TOTAL
External Services 1. Other Professional Services 2. Sales Tax 3. Equipment Maintenance	11,967 66,695 3,985		9,000	9,000	9,000	9,000	9,000	56,967 66,695 3,985
Internal Services 1. Special Dept Supplies	12,695							12,695
Construction/Acquistion 1. PASS Devices 2. SCBA's 3. Compressor	18,317 869,893 56,814							18,317 869,893 56,814
Other Project Costs								
TOTAL COST	1,040,366		9,000	9,000	9,000	9,000	9,000	1,085,366

PROJECT FUNDING	Prior Years	17-18	18-19	19-20	20-21	21-22	22-23	TOTAL
 Fire Mitigation Fee Assistance to Firefighter Grant 	230,016 810,350		9,000	9,000	9,000	9,000	9,000	275,016 810,350
TOTAL FUNDING	1,040,366		9,000	9,000	9,000	9,000	9,000	1,085,366

Project: Commercial Washer & Dryer

Department: Fire Department

Project Number: 9992

Project Description and Location:

Install commercial washer and dryer at Fire Station #2 to have an additional laundering facility. New OSHA mandates require turn out safety gear be cleaned after exposure to fire byproducts. A dryer would expidite the drying process and availability of the gear.

Completion Schedule: Start Date 01 JUL 2012 Completion Date 30 JUN 2018

Estimated Annual Operating Budget Cost/Savings										
Personnel	Equipment/Supplies	Maintenance	Other							
	I Costs <savings>: avings> Will Occur:</savings>									

Fiscal Impact:

FY 2012-2013 provided \$12,000 for a washer and \$5,000 for a dryer at station #1. FY 2013-2014 provided a washer and dryer for station #3. FY 2015-2016 provides a washer and dryer for station #2. Washing turnout safety gear as recommended by the manufacturer will prolong the life of the gear, which would eliminate premature wear and tear and early replacement.

PROJECT COSTS	Prior Years	17-18	18-19	19-20	20-21	21-22	22-23	TOTAL
External Services 1. Other Professional Services	5,000							5,000
Internal Services								
Construction/Acquistion 1. Other Mach, Furn, & Equip	71,000							71,000
Other Project Costs								
TOTAL COST	76,000							76,000

PROJECT FUNDING	Prior Years	17-18	18-19	19-20	20-21	21-22	22-23	TOTAL
General Fund Measure G Fund	59,000 17,000							59,000 17,000
TOTAL FUNDING	76,000							76,000

Industrial Waste

Fund / CIP - Project Name	PrevYrs.	17-18	18-19	19-20	20-21	21-22	22-23	Total Years
9794 - IW Treatment Facility Repairs	5,129,800	754,400	1,395,600					7,279,800
9941 - IW Conveyance Sys/Treat Fac Impvt	2,875,000			1,500,000				4,375,000
Grand Total	8,004,800	754,400	1,395,600	1,500,000				11,654,800

Project: IW Treatment Facility Repairs

Department: Industrial Waste Division

Project Number: 9794

Project Description and Location:

Wastewater Treatment Facility; sludge removal at the aeration basin and the three ponds; aeration basin DO controls/automation; drying beds rehab; levee road repairs; treatment ponds improvements; various IWTF upgrades; improvements in a 5 year plan.

Completion Schedule: Start Date 01 JUL 2004 Completion Date 30 JUN 2019

Estimated Annual Operating Budget Cost/Savings										
Personnel	Equipment/Supplies	Maintenance	Other							
	l Costs <savings>: avings> Will Occur:</savings>									

Fiscal Impact:

A bond issue, grant or loan will be required to fund facility improvements. A State Water Quality Control Grant (SWQCB) has been applied for. Project timetable can be moved up when the grant or loan is secured or the the bonds are issued. Timetable will depend on the ground water recharge project (GWR) with MRWPCA.

PROJECT COSTS	Prior Years	17-18	18-19	19-20	20-21	21-22	22-23	TOTAL
External Services 1. Engineering Services	1,099,600	150,000						1,249,600
Internal Services 1. Regular Pay 2. Computer Aided Design	289,200 20,000	50,000 10,000						339,200 30,000
Construction/Acquistion 1. Improvements	3,126,700	394,400	1,395,600					4,916,700
Other Project Costs 1. Contingencies 2. Administrative Overhead	400,000 194,300	100,000 50,000						500,000 244,300
TOTAL COST	5,129,800	754,400	1,395,600					7,279,800

PROJECT FUNDING	Prior Years	17-18	18-19	19-20	20-21	21-22	22-23	TOTAL
1. Industrial Waste Fund	5,129,800	754,400	1,395,600					7,279,800
TOTAL FUNDING	5,129,800	754,400	1,395,600					7,279,800

Project: IW Conveyance Sys/Treat Fac Impvt

Department: Industrial Waste Division

Project Number: 9941

Project Description and Location:


This capital project is to be completed in full in 2015, and constitutes design and construction of industrial wastewater sewer lines, including the lift station to serve the proposed Uni-Kool Industrial Business Park (south of Harris Road/west of Abbott Street). Segment 3, force main and lift station will be constructed in future years.

Completion Schedule: Start Date 01 JUL 2008 Completion Date 30 JUN 2020

Estimated Annual Operating Budget Cost/Savings	Fiscal Impact:	
Personnel Equipment/Supplies Maintenance	Other	This project represents the City Match of Project #9942 and is funded by the Industrial Waste Fund.
Estimated Annual Costs <savings>: Date Costs <savings> Will Occur:</savings></savings>		

PROJECT COSTS	Prior Years	17-18	18-19	19-20	20-21	21-22	22-23	TOTAL
External Services 1. Engineering Services	753,000			150,000				903,000
Internal Services 1. Regular Pay	377,000			60,000				437,000
Construction/Acquistion 1. Improvements	850,000			1,000,000				1,850,000
Other Project Costs 1. Contingencies 2. Administrative Overhead	825,000 70,000			200,000 90,000				1,025,000 160,000
TOTAL COST	2,875,000			1,500,000				4,375,000

PROJECT FUNDING	Prior Years	17-18	18-19	19-20	20-21	21-22	22-23	TOTAL
1. Industrial Waste Fund	2,875,000			1,500,000				4,375,000
TOTAL FUNDING	2,875,000			1,500,000				4,375,000



Library

Fund / CIP - Project Name	PrevYrs.	17-18	18-19	19-20	20-21	21-22	22-23	Total Years
9166 - New El Gabilan Library	995,000	1,400,000	4,080,000	5,140,000				11,615,000
9195 - Computers Upgrade LCSD	67,118	90,000	50,000					207,118
9258 - City Urbanization History	50,000	50,000	50,000					150,000
9716 - Steinbeck Lib Upgrades	164,355							164,355
9970 - El Gabilan Expansion	150,000							150,000
Grand Total	1,426,473	1,540,000	4,180,000	5,140,000				12,286,473

Project: New El Gabilan Library

Department: Library

Project Number: 9166

Project Description and Location:

This project calls to demolish the existing library and construct a new 18,000 sf. Library. The project includes a community planning process to determine specific needs for project components.

Completion Schedule: Start Date 01 JUL 2016 Completion Date 31 DEC 2019

Estimated Annual Operating Budget Cost/Savings	Fiscal Impact: Fund project over 3 consecutive years to build fund account.
Personnel Equipment/Supplies Maintenance Other	Tana project ever e conscionative years to bana rana account.
Estimated Annual Costs <savings>: Date Costs <savings> Will Occur:</savings></savings>	

PROJECT COSTS	Prior Years	17-18	18-19	19-20	20-21	21-22	22-23	TOTAL
External Services 1. Other Professional Services	900,000							900,000
Internal Services 1. Regular Pay 2. Regular Pay-Inspection 3. Computer Aided Design	50,000 25,000 20,000		50,000 50,000	30,000				130,000 75,000 20,000
Construction/Acquistion 1. Improvements		1,400,000	3,100,000	5,040,000				9,540,000
Other Project Costs 1. Contingencies 2. Administrative Overhead			450,000 50,000	450,000				900,000 50,000
TOTAL COST	995,000	1,400,000	3,700,000	5,520,000				11,615,000

PROJECT FUNDING	Prior Years	17-18	18-19	19-20	20-21	21-22	22-23	TOTAL
 Credit Union Lease Measure V Fund Loan Proceeds 	995,000	1,400,000	1,080,000 3,000,000	5,140,000				1,400,000 2,075,000 8,140,000
TOTAL FUNDING	995,000	1,400,000	4,080,000	5,140,000				11,615,000

Project: Computers Upgrade LCSD

Department: Library

Project Number: 9195

Project Description and Location:

The project will include the purchase of RFID tags, self-check units and security gates for all three library facilities.

Completion Schedule: Start Date 01 JUL 2017 Completion Date 30 JUN 2019

Estimated A	nnual Operating Budge	et Cost/Savings	
017-1Rersonnel	Equipment/Supplies	Maintenance	Other
	al Costs <savings>: Savings> Will Occur:</savings>		

Fiscal Impact:

Self-service technology will decrease the need for staff to perform many repetitive, manual tasks such as checking library materials in and out. As a result, the as library workload expands and changes staff may be shifted to more meaningful customer service activities and programming. Funds left and available from Project #9201, "MV Carryover FY 2012-13" (\$29,352) were transferred to this project in FY

PROJECT COSTS		17-18	18-19	19-20	20-21	21-22	22-23	TOTAL
External Services 1. Professional Services 2. Special Dept Supplies 3. Outside Services	7,000 3,600 5,000							7,000 3,600 5,000
Internal Services								
Construction/Acquistion								
1. Computer Equipment	51,518	90,000	50,000					191,518
Other Project Costs								
TOTAL COST	67,118	90,000	50,000					207,118

PROJECT FUNDING	Prior Years	17-18	18-19	19-20	20-21	21-22	22-23	TOTAL
1. Measure V Fund	67,118	90,000	50,000					207,118
TOTAL FUNDING	67,118	90,000	50,000					207,118

Project: City Urbanization History

Department: Library

Project Number: 9258

Project Description and Location:

This is a joint history project, in partnership with other local educational institutions and nonprofit partners concerning the urbanizations of Salinas, covering the post-WWII era to the present.

Start Date **Completion Date** Completion Schedule: 30 JUN 2019 01 JUL 2016

Estimated Annual Operating Budget Cost/Savings	Fiscal Impact:
Personnel Equipment/Supplies Maintenance Oth	
Estimated Annual Costs <savings>: Date Costs <savings> Will Occur:</savings></savings>	

PROJECT COSTS	Prior Years	17-18	18-19	19-20	20-21	21-22	22-23	TOTAL
External Services 1. Other Professional Services	50,000	50,000	50,000					150,000
Internal Services								
Construction/Acquistion								
Other Project Costs								
TOTAL COST	50,000	50,000	50,000					150,000

PROJECT FUNDING	Prior Years	17-18	18-19	19-20	20-21	21-22	22-23	TOTAL
1. Measure V Fund	50,000	50,000	50,000					150,000
TOTAL FUNDING	50,000	50,000	50,000					150,000

Personnel

Project: Steinbeck Lib Upgrades

Maintenance

Department: Library

Project Number: 9716

Estimated Annual Operating Budget Cost/Savings

Equipment/Supplies

Project Description and Location:

The project will provide consulting services for library space planning and interior design services for the John Steinbeck Library. In addition, preliminary planning to redesign the public restrooms to improve safety will be included. Funds from project #9386 "Library Planning & Improvements" (\$9,693) and from project #9969 "Steinbeck & Chavez Roof Repair (\$63,310) were transferred into this project in FY

2017-18.

Fiscal Impact:

Start Date

Completion Date

		#
Completion Schedule:	01 JUL 2017	30 JUN 2019

The current space allocation of John Steinbeck Library limits usage for many purposes such as group study, adult and children's programming and technology.

Usage. Maximizing the use of existing space without extensive renovation or construction will lengthen the life-span of the current building, as well as ensuring

Estimated Annual Costs < Savings > : Date Costs < Savings > Will Occur:			that it is	ell as ensuring mming.				
PROJECT COSTS	Prior Years	17-18	18-19	19-20	20-21	21-22	22-23	TOTAL
External Services 1. Professional Services	145,000							145,000
Internal Services								
Construction/Acquistion								
1. Improvements	19,355							19,355
Other Project Costs								
TOTAL COST	164,355							164,355

Other

PROJECT FUNDING	Prior Years	17-18	18-19	19-20	20-21	21-22	22-23	TOTAL
1. Measure V Fund	164,355							164,355
TOTAL FUNDING	101.055							101.055
TOTAL FUNDING	164,355							164,355

Project: El Gabilan Expansion

Department: Library

Project Number: 9970

Project Description and Location:

Preliminary engineering, site plan, due diligence and site planning services to determine costs and feasibility for the expansion of Gabilan Library.

Completion Schedule: Start Date 01 JUL 2014 Completion Date 30 MAR 2018

Estimated Annual Operating Budget Cost/Savings		Fiscal Impact:
Personnel Equipment/Supplies Maintenance	Other	Public-Private Partnership Co = Developing the Site-and LOI on file agreeing to split costs \$25,000 from City Development Library.
Estimated Annual Costs < Savings>: Date Costs < Savings> Will Occur:		

PROJECT COSTS	Prior Years	17-18	18-19	19-20	20-21	21-22	22-23	TOTAL
External Services 1. Professional Services 2. Engineering Services 3. Engineering Services	20,000 100,000 10,000							20,000 100,000 10,000
Internal Services 1. Regular Pay	20,000							20,000
Construction/Acquistion								
Other Project Costs								
TOTAL COST	150,000							150,000

PROJECT FUNDING	Prior Years	17-18	18-19	19-20	20-21	21-22	22-23	TOTAL
 Dev Fees Fund-Library Measure V Fund Private Development Partner 	25,000 100,000 25,000							25,000 100,000 25,000
TOTAL FUNDING	150,000							150,000

Parks and Community Services

Fund / CIP - Project Name	PrevYrs.	17-18	18-19	19-20	20-21	21-22	22-23	Total Years
9092 - Park Nexus Study	70,000							70,000
9165 - Hebbron & Breadbox Needs Assess.	200,000						1,900,000	2,100,000
9346 - Natividad Creek Community Park	5,492,000		82,500	82,500	82,500	82,500	82,500	5,904,500
9379 - Sherwood Tennis Center Imp	10,000	350,000						360,000
9380 - Park & Open Space Master Plan	515,400	16,000						531,400
9454 - Lower Natividad Creek Park	1,147,500							1,147,500
9535 - Rec Facility @ Muni Pool	1,392,060		425,000					1,817,060
9670 - El Dorado Park Improvements	956,400							956,400
9737 - Athletic Field Repairs	70,000		35,000	35,000	35,000	35,000	35,000	245,000
9769 - Rec Courts Resurface	3,400		130,000	400,000	400,000	200,000		1,133,400
9793 - Park Drinking Fountain Repl.	30,000							30,000
9840 - Irrigation Contrl.Sys.Retrofit	70,000							70,000
9854 - Prevention Initiative	225,000	30,000	30,000	30,000	30,000	30,000	30,000	405,000
Grand Total	10,181,760	396,000	702,500	547,500	547,500	347,500	2,047,500	14,770,260

Project: Park Nexus Study

Department: Parks and Community Services

Project Number: 9092

Project Description and Location:

We need a new Park Nexus Study in order to ensure development fees are feasible and support the City's park needs. Because of the Future Growth Area, a new Park Nexus Study is particularly needed.

Completion Schedule: Start Date 01 JUL 2016 Completion Date 30 JUN 2018

Estimated Annual Operating Budget Cost/Savings	Fiscal Impact:
Personnel Equipment/Supplies Maintenance Other	
Estimated Annual Costs < Savings > : Date Costs < Savings > Will Occur:	
	· •

PROJECT COSTS	Prior Years	17-18	18-19	19-20	20-21	21-22	22-23	TOTAL
External Services 1. Other Professional Services	70,000							70,000
Internal Services								
Construction/Acquistion								
Other Project Costs								
TOTAL COST	70,000							70,000

PROJECT FUNDING	Prior Years	17-18	18-19	19-20	20-21	21-22	22-23	TOTAL
1. Dev Fees Park Fund	70,000							70,000
TOTAL FUNDING	70,000							70,000

Project: Hebbron & Breadbox Needs Assess.

Department: Parks and Community Services

Project Number: 9165

Project Description and Location:

Upgrades to Hebbron Family Center. Needs assessment program development for Hebbron and Breadbox; construction of facility.

Completion Schedule: Start Date 01 JUL 2015 Completion Date 30 JUN 2020

Estimated Annual Operating Budget Cost/Savings		Fiscal Impact:
Personnel Equipment/Supplies Maintenance	Other	Fund project over 3 consecutive years to build fund account; Funding with Measure G funds.
Estimated Annual Costs <savings>: Date Costs <savings> Will Occur:</savings></savings>		

PROJECT COSTS	Prior Years	17-18	18-19	19-20	20-21	21-22	22-23	TOTAL
External Services 1. Other Professional Services	200,000						450,000	650,000
Internal Services 1. Regular Pay							100,000	100,000
Construction/Acquistion 1. Improvements							1,160,000	1,160,000
Other Project Costs 1. Contingencies 2. Administrative Overhead							100,000 90,000	100,000 90,000
TOTAL COST	200,000						1,900,000	2,100,000

PROJECT FUNDING	Prior Years	17-18	18-19	19-20	20-21	21-22	22-23	TOTAL
1. Measure G Fund	200,000						1,900,000	2,100,000
TOTAL FUNDING	200,000						1,900,000	2,100,000

Project: Natividad Creek Community Park

Department: Parks and Community Services

Project Number: 9346

Project Description and Location:

The first major phase of the project has been completed. The next few minor projects include rehab existing restroom and add new restroom near Skate Park/Tennis Ctr. Completion of habitat restoration within the lower Natividad Creek area between Las Casitas and Laurel Drives, including the N/E detention basin habitat restoration.

Completion Schedule:Start Date 01 FEB 2017Completion Date 30 JUN 2023

Estimated	Annual	Operating	Budget	Cost/Savings
-----------	---------------	------------------	---------------	--------------

X Personnel Equipment/Supplies

x Maintenance

Other

Estimated Annual Costs < Savings >: 100,000

Date Costs < Savings > Will Occur: 01 JUL 1995

Fiscal Impact:

Annual allocation of Park Development fees will help augment other resources, such as community volunteer programs, to continue park development. Increased maintenance costs will be minimal relating to anticipated improvements.

PROJECT COSTS	Prior Years	17-18	18-19	19-20	20-21	21-22	22-23	TOTAL
External Services 1. Engineering Services	461,000							461,000
Internal Services 1. Regular Pay	1,057,000		75,000	75,000	75,000	75,000	75,000	1,432,000
Construction/Acquistion 1. Land 2. Improvements	37,400 3,874,100							37,400 3,874,100
Other Project Costs 1. Contingencies 2. Administrative Overhead	20,000 42,500		7,500	7,500	7,500	7,500	7,500	20,000 80,000
TOTAL COST	5,492,000		82,500	82,500	82,500	82,500	82,500	5,904,500

PROJECT FUNDING	Prior Years	17-18	18-19	19-20	20-21	21-22	22-23	TOTAL
 Dev Fees Fund-Parks Fees Spec Const Asst Fund-Others Assessment Districts Fund 	4,732,000 460,000 300,000		82,500	82,500	82,500	82,500	82,500	5,144,500 460,000 300,000
TOTAL FUNDING	5,492,000		82,500	82,500	82,500	82,500	82,500	5,904,500

Project: Sherwood Tennis Center Imp

Department: Parks and Community Services

Project Number: 9379

Project Description and Location:

Renovation of Sherwood Tennis complex in phases: Phase I repair of lower courts foundation, drainage systems; retaining wall repairs and courts. Phase II Repaid of upper courts, site accesibility, replace any damage wall. Phase III building, rehab restrooms to be ADA compliant and misc building improvements.

Completion Schedule: Start Date 01 JUL 2017 Completion Date 30 JUN 2018

Estimated Annual Operating Budget Cost/Savings	Fiscal Impact:
Personnel Equipment/Supplies Maintenance Oth	
Estimated Annual Costs < Savings>: Date Costs < Savings> Will Occur:	

PROJECT COSTS	Prior Years	17-18	18-19	19-20	20-21	21-22	22-23	TOTAL
External Services 1. Engineering Services	10,000	20,000						30,000
Internal Services 1. Regular Pay		10,000						10,000
Construction/Acquistion 1. Improvements		250,000						250,000
Other Project Costs 1. Contingencies 2. Administration/Contingencies		20,000 50,000						20,000 50,000
TOTAL COST	10,000	350,000						360,000

PROJECT FUNDING	Prior Years	17-18	18-19	19-20	20-21	21-22	22-23	TOTAL
Measure V Fund Measure G Fund	10,000	350,000						10,000 350,000
TOTAL FUNDING	10,000	350,000						360,000

Project: Park & Open Space Master Plan

Department: Parks and Community Services

Project Number: 9380

Project Description and Location:

General Plan Policy identifies the need to develop a park and open space master plan. This project would carry out that objective and would assist the Council in establishing priorties and funding programs for these projects.

Completion Schedule: Start Date 01 JUL 2007 Completion Date 30 JUN 2018

Estimated Annual Operating Budget Cost/Savings	Fiscal Impact:
Personnel Equipment/Supplies Maintenance Other	Funds left available in Project #9107 "Open Space Improvements" in the amount of \$50,000 were transferred into this project in FY 2017-18.
Estimated Annual Costs < Savings>: Date Costs < Savings> Will Occur:	

PROJECT COSTS	Prior Years	17-18	18-19	19-20	20-21	21-22	22-23	TOTAL
External Services 1. Engineering Services	320,100							320,100
Internal Services 1. Regular Pay 2. Other Payroll Costs	86,000 44,000	16,000						102,000 44,000
Construction/Acquistion 1. Improvements	35,000							35,000
Other Project Costs 1. Administrative Overhead 2. Contingencies	25,300 5,000							25,300 5,000
TOTAL COST	515,400	16,000						531,400

PROJECT FUNDING	Prior Years	17-18	18-19	19-20	20-21	21-22	22-23	TOTAL
Dev Fees Fund-Parks Measure G Fund	355,400 160,000	16,000						371,400 160,000
TOTAL FUNDING	515,400	16,000						531,400

Project: Lower Natividad Creek Park

Department: Parks and Community Services

Project Number: 9454

Project Description and Location:

In FY 2002-03 construction of improvements for storm drainage mitigation in lower Natividad Creek Park were completed. Habitat restoration was completed in FY 2006-07. Make other improvements that result from the new master plan.

Completion Schedule: Start Date 01 JUL 2002 Completion Date 30 JUN 2017

Estimated Annual Operating Budget Cost/Savings	Fiscal Impact:
Personnel Equipment/Supplies Maintenance	Other
Estimated Annual Costs < Savings>: Date Costs < Savings> Will Occur:	

PROJECT COSTS	Prior Years	17-18	18-19	19-20	20-21	21-22	22-23	TOTAL
External Services 1. Architectural Services	20,000							20,000
Internal Services 1. Regular Pay	120,000							120,000
Construction/Acquistion 1. Improvements 2. Buildings	912,500							912,500
Other Project Costs 1. Contingencies 2. Administrative Overhead	20,000 75,000							20,000 75,000
TOTAL COST	1,147,500							1,147,500

PROJECT FUNDING	Prior Years	17-18	18-19	19-20	20-21	21-22	22-23	TOTAL
Dev Fees Fund-Parks Assessment District 88-4 Dev Fees Fund-Storm	419,800 327,700 400,000							419,800 327,700 400,000
TOTAL FUNDING	1,147,500							1,147,500

Project: Rec Facility @ Muni Pool

Department: Parks and Community Services

Project Number: 9535

Project Description and Location:

This project will be constructed in three phases: Phase 1 - conversion of old municipal pool facility into a multi-use recreational facility. Work includes leveling pool site, installing concrete floor/slab flooring, multi-game court flooring and furnishing all the necessary accessories for the multi-game court. Also modify existing facility to meet ADA requirements; and lighting requirements. Phase 2 - Reroofing; and Phase 3 - HVAC and added improvements.

Start Date

Completion Date

Completion Schedule: 01 JUL 2014 Completion Date
30 JUN 2019

Estimated Annual Operating Budget Cost/Saving	S	Fiscal Impact: Funds left available in project #9756 "Central Park Improvements" in the amount of
Personnel Equipment/Supplies Maintenan	ce Other	\$280,000 were transferred into this poroject in FY 2017-18.
Estimated Annual Costs < Savings>: Date Costs < Savings> Will Occur:		

PROJECT COSTS	Prior Years	17-18	18-19	19-20	20-21	21-22	22-23	TOTAL
External Services 1. Engineering Services	35,000		40,000					75,000
Internal Services	20,000		10.000					40.000
Regular Payroll Costs Computer Aided Design Regular Pay-Inspection	30,000 10,000 15,000		10,000 5,000 10,000					40,000 15,000 25,000
Construction/Acquistion 1. Building Improvements 2. Remodeling & Alteration 3. Improvements	1,007,060 230,000 25,000		325,000					1,332,060 230,000 25,000
Other Project Costs 1. Contingencies	40,000		35,000					75,000
TOTAL COST	1,392,060		425,000					1,817,060

PROJECT FUNDING	Prior Years	17-18	18-19	19-20	20-21	21-22	22-23	TOTAL
Block Grant Funds Measure G Fund	1,012,060 380,000		425,000					1,437,060 380,000
TOTAL FUNDING	1,392,060		425,000					1,817,060

Project: El Dorado Park Improvements

Department: Parks and Community Services

Project Number: 9670

Project Description and Location:
Phase 1: Repair AC Park Pathways and overlay. Phase 2: Miscellaneous park improvements.

Start Date **Completion Date** Completion Schedule: 01 JUL 2008 30 JUN 2018

Estimated Annual Operating Budget Cost/Sa	ings	Fis	Fiscal Impact:
Personnel Equipment/Supplies Main	nance Other		
Estimated Annual Costs < Savings>: Date Costs < Savings> Will Occur:			

PROJECT COSTS	Prior Years	17-18	18-19	19-20	20-21	21-22	22-23	TOTAL
External Services 1. Architectural Services 2. Engineering Services	25,000 2,600							25,000 2,600
Internal Services 1. Regular Pay 2. Other Payroll Costs 3. Computer Aided Design	31,000 3,300 1,100							31,000 3,300 1,100
Construction/Acquistion 1. Remodeling & Alteration 2. Improvements	836,200 7,200							836,200 7,200
Other Project Costs 1. Contingencies	50,000							50,000
TOTAL COST	956,400							956,400

PROJECT FUNDING	Prior Years	17-18	18-19	19-20	20-21	21-22	22-23	TOTAL
 General Fund State Bond Act Funds Dev Fees Fund-Parks & Playgrd Measure G Fund 	110,200 146,700 199,500 500,000							110,200 146,700 199,500 500,000
TOTAL FUNDING	956,400							956,400

Project: Athletic Field Repairs

Department: Parks and Community Services

Project Number: 9737

Project Description and Location:

Repairs to various city athletic fields, repairs to include surface renovations and structural repairs to buildings, fences and dugouts. Prior year funds are to regrade and hydro seed the Soccer Field Complex (15 acres).

Completion Schedule: Start Date 01 JUL 2014 Completion Date 30 JUN 2023

Estimated Annual Operating Budget Cost/Savings	Fiscal Impact:
Personnel Equipment/Supplies Maintenance Othe	Project success anticipates volunteer labor provided by parents working with Department staff. Project reduced due to lack of General Fund resources.
Estimated Annual Costs < Savings > : Date Costs < Savings > Will Occur:	

PROJECT COSTS	Prior Years	17-18	18-19	19-20	20-21	21-22	22-23	TOTAL
External Services 1. Professional Services	16,000		8,000	8,000	8,000	8,000	8,000	56,000
Internal Services								
Construction/Acquistion 1. Improvements	54,000		27,000	27,000	27,000	27,000	27,000	189,000
Other Project Costs								
TOTAL COST	70,000		35,000	35,000	35,000	35,000	35,000	245,000

PROJECT FUNDING	Prior Years	17-18	18-19	19-20	20-21	21-22	22-23	TOTAL
1. Measure G Fund	70,000		35,000	35,000	35,000	35,000	35,000	245,000
TOTAL FUNDING	70,000		35,000	35,000	35,000	35,000	35,000	245,000

Project: Rec Courts Resurface

Department: Parks and Community Services

Project Number: 9769

Project Description and Location:
This project provides for repair/resurface of various tennis courts, basketball courts and other athletic surfaces throughout the City.

Start Date **Completion Date** Completion Schedule: 01 JUL 2013 30 JUN 2022

Estimated Annual Operating Budget Cost/Savings Personnel Equipment/Supplies Maintenance Other		Fiscal Impact:
Personnel Equipment/Supplies Maintenance	Other	
Estimated Annual Costs < Savings>: Date Costs < Savings> Will Occur:		

PROJECT COSTS	Prior Years	17-18	18-19	19-20	20-21	21-22	22-23	TOTAL
External Services								
Internal Services 1. Regular Pay			20,000	10,000	10,000	5,000		45,000
Construction/Acquistion 1. Improvements	3,400		100,000	360,000	360,000	180,000		1,003,400
Other Project Costs 1. Contingencies			10,000	30,000	30,000	15,000		85,000
TOTAL COST	3,400		130,000	400,000	400,000	200,000		1,133,400

PROJECT FUNDING	Prior Years	17-18	18-19	19-20	20-21	21-22	22-23	TOTAL
Const Assist-Donations State or Federal Grants Block Grant Fund	3,400		130,000	400,000	400,000	200,000		3,400 1,000,000 130,000
TOTAL FUNDING	3,400		130,000	400,000	400,000	200,000		1,133,400

Project: Park Drinking Fountain Repl.

Department: Parks and Community Services

Project Number: 9793

Project Description and Location	Proje	ct Des	cription	and	Location
---	--------------	--------	----------	-----	----------

Project will replace inoperable drinking fountains at various City parks and facilities.

Completion Schedule: Start Date 01 JUL 2016 Completion Date 31 DEC 2017

Estimated Annual Operating Budget Cost/Savings	Fiscal Impact:	
Personnel Equipment/Supplies Maintenance	Other	
Estimated Annual Costs < Savings>: Date Costs < Savings> Will Occur:		

PROJECT COSTS	Prior Years	17-18	18-19	19-20	20-21	21-22	22-23	TOTAL
External Services								
Internal Services								
Construction/Acquistion								
1. Improvements	30,000							30,000
Other Project Costs								
TOTAL COST	30,000							30,000

PROJECT FUNDING	Prior Years	17-18	18-19	19-20	20-21	21-22	22-23	TOTAL
1. Measure G Fund	30,000							30,000
TOTAL FUNDING	30,000							30,000

Project: Irrigation Contrl.Sys.Retrofit

Department: Parks and Community Services

Project Number: 9840

Project Description and Location:

To retrofit and upgrade the all irrigation control systems throughout the City to allow for control from a central management system with auto rain shut-offs and auto flow control shut-offs when leaks occur.

Completion Schedule: Start Date 01 JUL 2016 Completion Date 30 JUN 2019

Estimated Annual Operating Budget Cost/Savings		Fiscal Impact:
Personnel Equipment/Supplies Maintenance	Other	
Estimated Annual Costs < Savings>: Date Costs < Savings> Will Occur:		

PROJECT COSTS	Prior Years	17-18	18-19	19-20	20-21	21-22	22-23	TOTAL
External Services 1. Professional Services	20,000							20,000
Internal Services 1. Regular Pay	20,000							20,000
Construction/Acquistion 1. Improvements	30,000							30,000
Other Project Costs 1. Contingencies								
TOTAL COST	70,000							70,000

PROJECT FUNDING	Prior Years	17-18	18-19	19-20	20-21	21-22	22-23	TOTAL
1. Measure G Fund	70,000							70,000
TOTAL FUNDING	70,000							70,000

Project: Prevention Initiative

Department: Parks and Community Services

Project Number: 9854

Project Description and Location:

Project provides funds to begin community safety prevention initiatives. During April 2008, Council allocated \$200,000 of these funds to the Municipal pool construction project. Starting in FY 2010-11 \$30,000 is allocated to fund staff salaries working on prevention.

Completion Schedule: Start Date 01 JUL 2007 Completion Date 30 JUN 2023

Estimated Annual Operating Budget Cost/Savings	Fiscal Impact: The Recreation Parks Fund collects revenue received from an admission fee imposed	
Personnel Equipment/Supplies Maintenance	Other	on events held at the Rodeo Grounds stadium. The City Council has designated these funds for park and recreation purposes.
Estimated Annual Costs < Savings > : Date Costs < Savings > Will Occur:		
Date Costs \ Savings > Will Occur.		

PROJECT COSTS	Prior Years	17-18	18-19	19-20	20-21	21-22	22-23	TOTAL
External Services								
Internal Services								
1. Temporary Payroll	135,000	15,000	15,000	15,000	15,000	15,000	15,000	225,000
2. PERS 3. OASDI	4,500 3,000	1,500 1,000	1,500 1,000	1,500 1,000	1,500 1,000	1,500 1,000	1,500 1,000	13,500 9,000
4. Medicare	750	250	250	250	250	250	250	2,250
Construction/Acquistion								
1. Prevention Programs	45,000							45,000
04 8 4 0 4								
Other Project Costs								
TOTAL COST	225,000	30,000	30,000	30,000	30,000	30,000	30,000	405,000

PROJECT FUNDING	Prior Years	17-18	18-19	19-20	20-21	21-22	22-23	TOTAL
1. Recreation Parks Fund	225,000	30,000	30,000	30,000	30,000	30,000	30,000	405,000
TOTAL FUNDING	225,000	30,000	30,000	30,000	30,000	30,000	30,000	405,000

Police

Fund / CIP - Project Name	PrevYrs.	17-18	18-19	19-20	20-21	21-22	22-23	Total Years
9214 - PD Records Management System	1,880,000	756,893	150,000	160,000	170,000	170,000	170,000	3,456,893
9244 - New Police Facility Financing	4,877,000	4,677,000	4,677,000	4,677,000	4,677,000	4,677,000	4,677,000	32,939,000
9250 - Police Body Worn Cameras	316,800		20,000	20,000	20,000	20,000	20,000	416,800
9304 - Abbott St Safety Building	1,675,400	215,000	215,000	215,000	215,000	215,000	215,000	2,965,400
9344 - Safety Radio-2007 COPS (NGEN)	5,631,600	105,200						5,736,800
9904 - New Police Facility	2,800,000		50,474,900					53,274,900
Grand Total	17,180,800	5,754,093	55,536,900	5,072,000	5,082,000	5,082,000	5,082,000	98,789,793

Project: PD Records Management System

Department: Police Department

Project Number: 9214

Project	Descri	ption	and	Location:
		~ ~	~	

Project provides for a new Records Management System for the Police Department.

Completion Schedule: Start Date 01 AUG 2015 Completion Date 01 APR 2023

Estimated Annual Operating Budget Cost/Savings			Fiscal Impact:
Personnel Equipment/Supplies Main	nance Other		
Estimated Annual Costs < Savings>: Date Costs < Savings> Will Occur:			

PROJECT COSTS	Prior Years	17-18	18-19	19-20	20-21	21-22	22-23	TOTAL
External Services 1. Software Maintenance	250,000	356,893	150,000	160,000	170,000	170,000	170,000	1,426,893
Internal Services								
Construction/Acquistion 1. Computer Software 2. Computer Equipment 3. Other Mach, Furn, & Equip	788,000 383,000 459,000	400,000						1,188,000 383,000 459,000
Other Project Costs								
TOTAL COST	1,880,000	756,893	150,000	160,000	170,000	170,000	170,000	3,456,893

PROJECT FUNDING	Prior Years	17-18	18-19	19-20	20-21	21-22	22-23	TOTAL
1. Measure G Fund	1,880,000	756,893	150,000	160,000	170,000	170,000	170,000	3,456,893
TOTAL FUNDING	1,880,000	756,893	150,000	160,000	170,000	170,000	170,000	3,456,893

Project: New Police Facility Financing

Department: Police Department

Project Number: 9244

Project Description and Location:

Principal and interest annual payment of debt service related to the construction of a new police facility with a total estimated cost of \$60 million.

Completion Schedule: Start Date 01 JUL 2015 Completion Date 30 JUN 2030

Estimated Annual Operating Budget Cost/Savings	Fiscal Impact:
Personnel Equipment/Supplies Maintenance	er
Estimated Annual Costs < Savings>: Date Costs < Savings> Will Occur:	

PROJECT COSTS	Prior Years	17-18	18-19	19-20	20-21	21-22	22-23	TOTAL
External Services								
Internal Services								
Construction/Acquistion								
Other Project Costs	1 000 000	1 000 000	1 000 000	1 000 000	1 000 000	1 000 000	1 000 000	7 000 000
Bond-Interest Bond-Principal	1,000,000 3,877,000	1,000,000 3,677,000	1,000,000 3,677,000	1,000,000 3,677,000	1,000,000 3,677,000	1,000,000 3,677,000	1,000,000 3,677,000	7,000,000 25,939,000
		_						
TOTAL COST	4,877,000	4,677,000	4,677,000	4,677,000	4,677,000	4,677,000	4,677,000	32,939,000

PROJECT FUNDING	Prior Years	17-18	18-19	19-20	20-21	21-22	22-23	TOTAL
1. Measure G Fund	4,877,000	4,677,000	4,677,000	4,677,000	4,677,000	4,677,000	4,677,000	32,939,000
TOTAL FUNDING	4,877,000	4,677,000	4,677,000	4,677,000	4,677,000	4,677,000	4,677,000	32,939,000

Project: Police Body Worn Cameras

Department: Police Department

Project Number: 9250

Project Description and Location:

Purchase of forty-one (41) Taxer Axon body worn cameras through a five-year contract with Taser International, at a total cost of \$216,101.27. Additional funding from the State received in FY 2015-16 in the amount of \$100,595 will be used to purchase additional cameras.

Completion Schedule: Start Date 18 AUG 2015 Completion Date 31 DEC 2023

Estimated Annual Operating Budget Cost/Savings	Fiscal Impact: Project mostly funded with salary savings of vacant postions funded by Measure G
Personnel Equipment/Supplies Maintenance Other	in addition to Supplemental Law Enforcement funds.
Estimated Annual Costs <savings>: Date Costs <savings> Will Occur:</savings></savings>	

PROJECT COSTS	Prior Years	17-18	18-19	19-20	20-21	21-22	22-23	TOTAL
External Services 1. Outside Services			20,000	20,000	20,000	20,000	20,000	100,000
Internal Services								
Construction/Acquistion 1. Police Equipment	301,100							301,100
Other Project Costs 1. Taxes	15,700							15,700
TOTAL COST	316,800		20,000	20,000	20,000	20,000	20,000	416,800

PROJECT FUNDING	Prior Years	17-18	18-19	19-20	20-21	21-22	22-23	TOTAL
Measure G Fund Supplemental Law Enforcement	216,200 100,600		20,000	20,000	20,000	20,000	20,000	316,200 100,600
TOTAL FUNDING	316,800		20,000	20,000	20,000	20,000	20,000	416,800

Project: Abbott St Safety Building

Department: Police Department

Project Number: 9304

Project Description and Location:

Project provides for the lease of 801 Abbott Street for Police evidence storage, Fire training and Maintenance equipment storage.

Completion Schedule: Start Date 01 JUL 2005 Completion Date 30 JUN 2022

Estimated Annual Operating Budget Cost/Savings	Fiscal Impact: Beginning in July 1, 2008, lease term is 10 years with two 5 years extensions,
Personnel Equipment/Supplies Maintenance Other	including an option to purchase the building in 5 years.
Estimated Annual Costs < Savings >: Date Costs < Savings > Will Occur:	

PROJECT COSTS	Prior Years	17-18	18-19	19-20	20-21	21-22	22-23	TOTAL
External Services 1. Other Professional Services 2. Temporary Payroll	15,000 23,000							15,000 23,000
Internal Services 1. Utilities 2. Building Maintenance 3. Regular Pay	38,400 23,400 23,200	6,600 3,700	6,600 3,700	6,600 3,700	6,600 3,700	6,600 3,700	6,600 3,700	78,000 45,600 23,200
Construction/Acquistion 1. Building Rent	1,417,100	186,500	186,500	186,500	186,500	186,500	186,500	2,536,100
Other Project Costs 1. Taxes	135,300	18,200	18,200	18,200	18,200	18,200	18,200	244,500
TOTAL COST	1,675,400	215,000	215,000	215,000	215,000	215,000	215,000	2,965,400

PROJECT FUNDING	Prior Years	17-18	18-19	19-20	20-21	21-22	22-23	TOTAL
1. General Fund	1,675,400	215,000	215,000	215,000	215,000	215,000	215,000	2,965,400
TOTAL FUNDING	1,675,400	215,000	215,000	215,000	215,000	215,000	215,000	2,965,400

Project: Safety Radio-2007 COPS (NGEN)

Department: Police Department

Project Number: 9344

Project Description and Location:

Project provides for the replacement of the county-wide radio communications system. This next generation (NGEN) radio system will cost an estimated \$22 million. Federal Communication Commission (FCC) regulations require the project be completed by January 2013. The cost of the project is to be shared by agencies county-wide based upon the agreed cost allocation (number of mobile/portable radio equipment used by each agency. The City's share is about 15% Completion Date

Completion Schedule: 01 JUL 2006 01 JAN 2018

Estimated Annual Operating Budget Cost/Savings	Fiscal Impact:				
Personnel Equipment/Supplies Maintenance Other	During September 2007, a Federal COPs grant (\$3.0 million) was awarded Salinas requiring matching funds of \$1.0 million. Lease financing is required to furpolice, fire and maintenance services portable and vehicle radios.				
Estimated Annual Costs < Savings>:					
Date Costs < Savings > Will Occur:					

PROJECT COSTS	Prior Years	17-18	18-19	19-20	20-21	21-22	22-23	TOTAL
External Services 1. Engineering Services 2. Infrastructure-County 3. Infrastructure-City	5,000 2,330,000 120,000							5,000 2,330,000 120,000
Internal Services								
Construction/Acquistion								
Radio Equipment Radio Equipment-City Radio Equipment-Fire Agencies Capital Leases	562,600 802,500 253,000 1,338,000							562,600 802,500 253,000 1,338,000
Other Project Costs 1. Training/Conferences/Meetings 2. Principal on Loans/Leases 3. Interest on Loans/Leases	10,100 202,700 7,700	105,200						10,100 307,900 7,700
TOTAL COST	5,631,600	105,200						5,736,800

PROJECT FUNDING	Prior Years	17-18	18-19	19-20	20-21	21-22	22-23	TOTAL
General Fund General COPS 2007 Grant Fire Agencies Match Measure G Fund	2,172,400 2,845,950 63,250 550,000	105,200						2,277,600 2,845,950 63,250 550,000
TOTAL FUNDING	5,631,600	105,200						5,736,800

Project: New Police Facility

Department: Police Department

Project Number: 9904

Project Description and Location:


Construction of a new Public Safety Facility at 312 E. Alisal Street and 7 Murphy Street. This plans for a 2-story building having a footprint of approximately 33,000 square feet, and assumes all at-grade parking. This also includes appraisal, and land acquisition for 312 E. Alisal and 7 Murphy Street.

Completion Schedule: Start Date 01 JUL 2017 Completion Date 30 JUN 2019

Estimated Annual Operating Budget Cost/Savings	Fiscal Impact: For fiscal impact and financing see CIP No. 9244.
Personnel Equipment/Supplies Maintenance Other	
Estimated Annual Costs <savings>: Date Costs <savings> Will Occur:</savings></savings>	

PROJECT COSTS	Prior Years	17-18	18-19	19-20	20-21	21-22	22-23	TOTAL
External Services 1. Architectural Services 2. Other Professional Services 3. Legal Services	59,300 191,200 6,500		3,000,000 1,000,000					3,059,300 1,191,200 6,500
Internal Services 1. Regular Pay 2. Regular Pay-Inspection 3. Temporary Payroll 4. Computer Aided Design	26,800		250,000 500,000 50,000 30,000					276,800 500,000 50,000 30,000
Construction/Acquistion 1. New Buildings 2. Land	2,075,000 441,200		41,594,900					43,669,900 441,200
Other Project Costs 1. Contingencies 2. Administrative Overhead			4,000,000 50,000					4,000,000 50,000
TOTAL COST	2,800,000		50,474,900					53,274,900

PROJECT FUNDING	Prior Years	17-18	18-19	19-20	20-21	21-22	22-23	TOTAL
Measure G Fund Proceeds from Bond Financing	2,800,000		50,474,900					2,800,000 50,474,900
TOTAL FUNDING	2,800,000		50,474,900					53,274,900



Sanitary Sewer

Fund / CIP - Project Name	PrevYrs.	17-18	18-19	19-20	20-21	21-22	22-23	Total Years
9124 - Lift Stations Backup Generator	310,000		350,000	350,000				1,010,000
9221 - Sanitary Sewer Lines Evaluation	289,000		500,000					789,000
9283 - Sanitary Sewer Mgmt System	784,200	75,000	75,000	75,000	75,000	75,000	75,000	1,234,200
9348 - WDR-Grease Traps	286,100							286,100
9725 - Sanitary Sewer Equipment			295,000					295,000
9742 - Sewer Pipe & Manhole Repairs	1,250,000	750,000	750,000	750,000				3,500,000
9743 - Repairs to Lift Stations	625,000			100,000	100,000	100,000	100,000	1,025,000
9853 - Priority 1 Sanitary Sewer Line	1,900,000	1,600,000	500,000	450,000	2,000,000	340,000		6,790,000
9962 - Sanitary Sewer GIS Mapping	150,000				50,000	50,000	50,000	300,000
Grand Total	5,594,300	2,425,000	2,470,000	1,725,000	2,225,000	565,000	225,000	15,229,300

Project: Lift Stations Backup Generator

Department: Sanitary Sewer Division

Project Number: 9124

Project Description and Location:

Install emergency backup generators and flow meters at sanitary sewer lift stations. This is a multi-year program which will reduce potential sewer overflows during power outages.

Completion Schedule: Start Date 01 JUL 2016 Completion Date 30 JUN 2019

Estimated Annual Operating Budget Cost/Savings	Fiscal Impact:	
Personnel Equipment/Supplies Maintenance	Other	
Estimated Annual Costs < Savings > : Date Costs < Savings > Will Occur:		

PROJECT COSTS	Prior Years	17-18	18-19	19-20	20-21	21-22	22-23	TOTAL
External Services 1. Engineering Services	30,000		30,000	30,000				90,000
Internal Services 1. Regular Pay	10,000		20,000	20,000				50,000
Construction/Acquistion 1. Improvements	220,000		250,000	250,000				720,000
Other Project Costs 1. Contingencies 2. Administrative Overhead	20,000 30,000		20,000	20,000				60,000 90,000
TOTAL COST	310,000		350,000	350,000				1,010,000

PROJECT FUNDING	Prior Years	17-18	18-19	19-20	20-21	21-22	22-23	TOTAL
1. Sewer Fund	310,000		350,000	350,000				1,010,000
TOTAL FUNDING	310,000		350,000	350,000				1,010,000

Project: Sanitary Sewer Lines Evaluation

Department: Sanitary Sewer Division

Project Number: 9221

Project Description and Location:

Evaluation and detailed design of the various sanitary sewer lines recommended to be upgraded/upsized as stated on the 2011 Sanitary Sewer System Master Plan.

Completion Schedule: Start Date 01 JUL 2015 Completion Date 15 JUN 2019

Estimated Annual Operating Budget Cost/Savings	Fiscal Impact: Sanitary Sewer Development Fund
Personnel Equipment/Supplies Maintenance Other	Cantally Control Bottolopinone Fana
Estimated Annual Costs <savings>: Date Costs <savings> Will Occur:</savings></savings>	

PROJECT COSTS	Prior Years	17-18	18-19	19-20	20-21	21-22	22-23	TOTAL
External Services 1. Other Professional Services	180,000							180,000
Internal Services 1. Regular Pay 2. Temporary Payroll 3. Computer Aided Design	40,000 10,000 8,000							40,000 10,000 8,000
Construction/Acquistion 1. Improvements			500,000					500,000
Other Project Costs 1. Contingencies 2. Administrative Overhead	15,000 36,000							15,000 36,000
TOTAL COST	289,000		500,000					789,000

PROJECT FUNDING	Prior Years	17-18	18-19	19-20	20-21	21-22	22-23	TOTAL
1. Sanitary Sewer Fund	289,000		500,000					789,000
TOTAL FUNDING	289,000		500,000					789,000

Project: Sanitary Sewer Mgmt System

Department: Sanitary Sewer Division

Project Number: 9283

Project Description and Location:

This project provides for the Sanitary Sewer Collection System Management and Capacity, Management, Operations and Maintenance (SSMP). The purpose of this program is to comply with California Regional Water Quality Control Board, Waste Discharge Requirments, Clean Water Act and GASB34 City Wide. Also provides for miscellaneous equipment, computers, software, supplies and professional services.

Completion Schedule: Start Date 01 JUL 2003 Completion Date 30 JUN 2022

Estimated Annual Operating Budget Cost/Savings		Fiscal Impact:
Personnel Equipment/Supplies Maintenance	Other	It may be necessary to increase the existing sanitary sewer surcharge fee at some future date depending on the requirements placed on the City for Capacity, Management, Operations and Maintenance (CMOM). Sewer Bond (1998) proceeds
Estimated Annual Costs <savings>:</savings>		have been spent.
Date Costs <savings> Will Occur:</savings>		

PROJECT COSTS	Prior Years	17-18	18-19	19-20	20-21	21-22	22-23	TOTAL
External Services 1. Professional Services	403,300	50,000	50,000	50,000	50,000	50,000	50,000	703,300
Internal Services 1. Regular Pay	59,700	5,000	5,000	5,000	5,000	5,000	5,000	89,700
Construction/Acquistion 1. Capital Outlay	195,000							195,000
Other Project Costs 1. Contingencies 2. Administrative Overhead 3. Computer Equipment	60,000 62,200 4,000	10,000 10,000	10,000 10,000	10,000 10,000	10,000 10,000	10,000 10,000	10,000 10,000	120,000 122,200 4,000
TOTAL COST	784,200	75,000	75,000	75,000	75,000	75,000	75,000	1,234,200

PROJECT FUNDING	Prior Years	17-18	18-19	19-20	20-21	21-22	22-23	TOTAL
1. Sewer Fund	784,200	75,000	75,000	75,000	75,000	75,000	75,000	1,234,200
TOTAL FUNDING	784,200	75,000	75,000	75,000	75,000	75,000	75,000	1,234,200

Project: WDR-Grease Traps

Department: Sanitary Sewer Division

Project Number: 9348

Project Description and Location:
Sanitary Sewer Management Plan permit requires the City to inspect grease traps through out the City.

Start Date **Completion Date** Completion Schedule: 01 JUL 2005 30 JUN 2018

Estimated Annual Operating Budget Cost/Savings	Fiscal Impact:
Personnel Equipment/Supplies Maintenance Other	On April 28, 2009, Council approved a grease trap inspection fee (\$200 per inspection), effective July 1, 2009.
Estimated Annual Costs <savings>:</savings>	
Date Costs < Savings > Will Occur:	

PROJECT COSTS	Prior Years	17-18	18-19	19-20	20-21	21-22	22-23	TOTAL
External Services 1. Other Professional Services	193,000							193,000
Internal Services 1. Regular Pay	50,900							50,900
Construction/Acquistion								
Other Project Costs 1. Administrative Overhead	42,200							42,200
TOTAL COST	286,100							286,100

PROJECT FUNDING	Prior Years	17-18	18-19	19-20	20-21	21-22	22-23	TOTAL
1. Sewer Fund	286,100							286,100
TOTAL FUNDING								
TOTAL FUNDING	286,100							286,100

Project: Sanitary Sewer Equipment

Department: Sanitary Sewer Division

Project Number: 9725

Project	Descri	ption	and	Location:

Purchase of a Pipe Hunter Jet-eye truck to perform sewer pipe maintenance in City's Sanitary Strom Pipe system.

Completion Schedule: Start Date 01 JUL 2018 Completion Date 30 JUN 2019

Estimated Annual Operating Budget Cost/Savings	Fiscal Impact:
Personnel Equipment/Supplies Maintenance Oth	
Estimated Annual Costs < Savings>: Date Costs < Savings> Will Occur:	

PROJECT COSTS	Prior Years	17-18	18-19	19-20	20-21	21-22	22-23	TOTAL
External Services								
Internal Services								
Construction/Acquistion 1. Other Mach, Furn, & Equip			295,000					295,000
Other Project Costs								
TOTAL COST			295,000					295,000

PROJECT FUNDING	Prior Years	17-18	18-19	19-20	20-21	21-22	22-23	TOTAL
1. Sanitary Sewer Bond Proceeds			295,000					295,000
TOTAL FUNDING			295,000					295,000

Project: Sewer Pipe & Manhole Repairs

Department: Sanitary Sewer Division

Project Number: 9742

Project Description and Location:

In order to stop serious deterioration in manholes and pipelines throughout the City, a liner will be installed in manholes each year to significantly reduce maintenance cost. This project also provides for the repair and/or replacement of sanitary sewer pipelines as necessary throughout the City.

Completion Schedule: Start Date 01 JUL 1995 Completion Date 30 JUN 2020

Estimated Annual Operating Budget Cost/Savings	Fiscal Impact: To be used in conjuction with CIP 9126 Sanitary Sewer Pipes Repair/Rehab.
Personnel Equipment/Supplies Maintenance Other	To be used in conjuction with on 3120 Samtary Sewer ripes neparmenas.
Estimated Annual Costs <savings>: Date Costs <savings> Will Occur:</savings></savings>	

PROJECT COSTS	Prior Years	17-18	18-19	19-20	20-21	21-22	22-23	TOTAL
External Services 1. Other Mach, Furn, & Equip	50,000	50,000	50,000	50,000				200,000
Internal Services 1. Regular Payroll Costs	75,000	15,000	15,000	15,000				120,000
Construction/Acquistion 1. Improvements	1,015,000	635,000	635,000	635,000				2,920,000
Other Project Costs 1. Administrative Overhead	110,000	50,000	50,000	50,000				260,000
TOTAL COST	1,250,000	750,000	750,000	750,000				3,500,000

PROJECT FUNDING	Prior Years	17-18	18-19	19-20	20-21	21-22	22-23	TOTAL
1. Sewer Fund	1,250,000	750,000	750,000	750,000				3,500,000
TOTAL FUNDING	1,250,000	750,000	750,000	750,000				3,500,000

Project: Repairs to Lift Stations

Department: Sanitary Sewer Division

Project Number: 9743

Project Description and Location:

This provides for replacements or upgrades to sanitary sewer lift stations including pump motors. Motor controllers, alarm dialers, variable speed drives, electrical panels, buildings or enclosures, install permanent lift station bypasses and other appurtenances.

Completion Schedule: Start Date 01 JUL 1995 Completion Date 30 JUN 2023

Estimated Annual Operating Budget Cost/Savings		Fiscal Impact:
Personnel Equipment/Supplies Maintenance	Other	
Estimated Annual Costs < Savings>: Date Costs < Savings> Will Occur:		

PROJECT COSTS	Prior Years	17-18	18-19	19-20	20-21	21-22	22-23	TOTAL
External Services 1. Professional Services	220,000			15,000	15,000	15,000	15,000	280,000
Internal Services 1. Regular Pay	35,000			7,000	7,000	7,000	7,000	63,000
Construction/Acquistion 1. Improvements	310,000			68,000	68,000	68,000	68,000	582,000
Other Project Costs 1. Administrative Overhead	60,000			10,000	10,000	10,000	10,000	100,000
TOTAL COST	625,000			100,000	100,000	100,000	100,000	1,025,000

PROJECT FUNDING	Prior Years	17-18	18-19	19-20	20-21	21-22	22-23	TOTAL
1. Sewer Fund	625,000			100,000	100,000	100,000	100,000	1,025,000
TOTAL FUNDING	625,000			100,000	100,000	100,000	100,000	1,025,000

Project: Priority 1 Sanitary Sewer Line

Department: Sanitary Sewer Division

Project Number: 9853

Project Description and Location:

Sewer line and manhole replacement in conjunction with 2011 CDM Sewer Master Plan and other as-needed sewer line replacements/upgrades, including E. Alisal Skyway Blvd. construction of 15 inch parallel line under new roundabout structure abd various locations as recommended by CDM Sewer Master Plan.

Completion Schedule: Start Date 01 JUL 2006 Completion Date 30 JUN 2022

Estimated Annual Operating Budget Cost/Savings	Fiscal Impact: The City may use a bond Measure to fund these pipelines improvements.	
Personnel Equipment/Supplies Maintenance	Other	The City may use a bond Measure to rund these pipelines improvements.
Estimated Annual Costs < Savings > : Date Costs < Savings > Will Occur:		

PROJECT COSTS	Prior Years	17-18	18-19	19-20	20-21	21-22	22-23	TOTAL
External Services 1. Engineering Services	160,000	200,000	50,000	40,000	200,000	200,000		850,000
Internal Services 1. Regular Pay 2. Regular Pay-Inspection	160,000	20,000 10,000	20,000 10,000	20,000 10,000	20,000 20,000	20,000 20,000		260,000 70,000
Construction/Acquistion 1. Improvements	1,435,000	1,270,000	400,000	350,000	1,700,000			5,155,000
Other Project Costs 1. Contingencies	145,000	100,000	20,000	30,000	60,000	100,000		455,000
TOTAL COST	1,900,000	1,600,000	500,000	450,000	2,000,000	340,000		6,790,000

PROJECT FUNDING	Prior Years	17-18	18-19	19-20	20-21	21-22	22-23	TOTAL
 Development Fees - Sewers Bond Measure 	1,900,000	1,600,000	500,000	450,000	2,000,000	340,000		1,900,000 4,890,000
TOTAL FUNDING	1,900,000	1,600,000	500,000	450,000	2,000,000	340,000		6,790,000

Project: Sanitary Sewer GIS Mapping

Department: Sanitary Sewer Division

Project Number: 9962

Project Description and Location:

This project will provide for GIS location and mapping of sanitary sewer facilities and infrastructure including manholes and sewer pipelines. Up to date map of collection system mapping is required by the Central Coast Regional Water Quality Control Board Waste Dishcharge Requirements (WDR) Permit.

Completion Schedule: Start Date 01 JUL 2013 Completion Date 30 JUN 2023

Estimated Annual Operating Budget Cost/Savings	Fiscal Impact:
Personnel Equipment/Supplies Maintenance	Other
Estimated Annual Costs < Savings>: Date Costs < Savings> Will Occur:	

PROJECT COSTS	Prior Years	17-18	18-19	19-20	20-21	21-22	22-23	TOTAL
External Services 1. Other Professional Services	65,000				30,000	30,000	30,000	155,000
Internal Services 1. Regular Pay	45,000				20,000	20,000	20,000	105,000
Construction/Acquistion								
Other Project Costs 1. Contingencies	40,000							40,000
TOTAL COST	150,000				50,000	50,000	50,000	300,000

PROJECT FUNDING	Prior Years	17-18	18-19	19-20	20-21	21-22	22-23	TOTAL
1. Sewer Fund	150,000				50,000	50,000	50,000	300,000
TOTAL FUNDING	150,000				50,000	50,000	50,000	300,000

NPDES Storm Drain Sewer

Fund / CIP - Project Name	PrevYrs.	17-18	18-19	19-20	20-21	21-22	22-23	Total Years
9058 - NPDES Permit Professional Services	710,000							710,000
9075 - S Salinas Dry Weather Storm Run Off	235,000	25,000	1,925,000					2,185,000
9086 - Natividad Creek Slit Removal		50,000	475,000					525,000
9138 - Corp Yd Storm Drain NPDES	200,000	50,000						250,000
9139 - Storm Sewer Drainage Repairs	604,500	39,000	250,000	511,000				1,404,500
9175 - Santa Rita Storm Channel	100,000	100,000						200,000
9436 - Storm Water Monitoring NPDES	1,625,000	135,000	125,000	125,000	125,000	225,000	225,000	2,585,000
9512 - NPDES Public Education	264,000	40,000	20,000	20,000	20,000	20,000	20,000	404,000
9513 - NPDES Storm System Mapping	130,000	62,000	168,000	120,000	120,000	120,000		720,000
9735 - Priority 1 Storm Sewer Lines	1,793,400	299,000	420,000	420,000	420,000	420,000	420,000	4,192,400
9935 - Misc. Storm Drain Improvements	650,200		670,000					1,320,200
9959 - NPDES Compliance Inspections	540,000		50,000	50,000	50,000	50,000	50,000	790,000
Grand Total	6,852,100	800,000	4,103,000	1,246,000	735,000	835,000	715,000	15,286,100

Project: NPDES Permit Professional Services

Department: NPDES Storm Drain Sewer Div

Project Number: 9058

Project Description and Location:

The City's NPDES Permit contains Program Development, Implementation and Program Assessments that require specific expertise to accomplish. This CIP is required to assist City staff in meeting the NPDES requirements that exceed available expertise of City staff to accomplish.

Completion Schedule: Start Date O1 JUL 2013 Completion Date 30 JUN 2019

Personnel Equipment/Supplies Maintenance Other	timated Annual Operating Budget Cost/Savings	Fiscal Impact:
Estimated Appual Costs / Covings >	Personnel Equipment/Supplies Maintenance Other	
Date Costs < Savings > Will Occur:	mated Annual Costs <savings>: ate Costs <savings> Will Occur:</savings></savings>	

PROJECT COSTS	Prior Years	17-18	18-19	19-20	20-21	21-22	22-23	TOTAL
External Services 1. Other Professional Services	620,000							620,000
Internal Services 1. Regular Pay	90,000							90,000
Construction/Acquistion								
Other Project Costs								
TOTAL COST	710,000							710,000

PROJECT FUNDING	Prior Years	17-18	18-19	19-20	20-21	21-22	22-23	TOTAL
Storm Water Fund Measure G Fund	510,000 200,000							510,000 200,000
TOTAL FUNDING	710,000							710,000

Project: S Salinas Dry Weather Storm Run Off

Department: NPDES Storm Drain Sewer Div

Project Number: 9075

Project Description and Location:

Direct Dry weather storm runoff from South Salinas into Blanco Drain basin at TP-1 to capture storm water, filter and pump to MRWPCA SS wet pit for farm irrigation re-use.

Completion Schedule: Start Date 01 JUL 2014 Completion Date 30 JUN 2020

Estimated Annual Operating Budget Cost/Savings		Fiscal Impact:
Personnel Equipment/Supplies Maintenance	Other	
Estimated Annual Costs < Savings > : Date Costs < Savings > Will Occur:		

PROJECT COSTS	Prior Years	17-18	18-19	19-20	20-21	21-22	22-23	TOTAL
External Services 1. Engineering Services	60,000							60,000
Internal Services 1. Regular Pay 2. Regular Pay-Inspection 3. Computer Aided Design	20,000 20,000 5,000		50,000 50,000 5,000					70,000 70,000 10,000
Construction/Acquistion 1. Improvements	100,000	25,000	1,690,000					1,815,000
Other Project Costs 1. Contingencies 2. Administrative Overhead	30,000		100,000 30,000					100,000 60,000
TOTAL COST	235,000	25,000	1,925,000					2,185,000

PROJECT FUNDING	Prior Years	17-18	18-19	19-20	20-21	21-22	22-23	TOTAL
1. NPDES 2. Spec Const Asst Prop 1 Grants	235,000	25,000	125,000 1,800,000					385,000 1,800,000
TOTAL FUNDING	235,000	25,000	1,925,000					2,185,000

Project: Natividad Creek Slit Removal

Department: NPDES Storm Drain Sewer Div

Project Number: 9086

Project Description and Location:

Remove slit from sections of Natividad Creek between Boronda Road to East Laurel Drive. Make repairs to banks and the water channel as required; and make repairs to any outfalls that tie in the creek. Project will be done in two phases: Phase 1 will call for channel assessment and design; and Phase 2 will call for the actual slit removal and repairs.

	Start Date	Completion Date
Completion Schedule:	01 JAN 2016	30 JUN 2019

Estimated Annual Operating Budget Cost/Saving	5	Fiscal Impact:
Personnel Equipment/Supplies Maintenan	ce Other	
Estimated Annual Costs < Savings > : Date Costs < Savings > Will Occur:		

PROJECT COSTS	Prior Years	17-18	18-19	19-20	20-21	21-22	22-23	TOTAL
External Services 1. Other Professional Services		25,000	75,000					100,000
Internal Services 1. Regular Pay 2. Regular Pay-Inspection 3. Computer Aided Design		20,000 5,000	25,000 30,000 5,000					45,000 35,000 5,000
Construction/Acquistion 1. Improvements			250,000					250,000
Other Project Costs 1. Contingencies 2. Administrative Overhead			40,000 50,000					40,000 50,000
TOTAL COST		50,000	475,000					525,000

PROJECT FUNDING	Prior Years	17-18	18-19	19-20	20-21	21-22	22-23	TOTAL
1. NPDES Fund		50,000	475,000					525,000
TOTAL FUNDING		50,000	475,000					525,000

Project: Corp Yd Storm Drain NPDES

Department: NPDES Storm Drain Sewer Div

Project Number: 9138

Project Description and Location:

Redesign drainage facility, at the City Yard, to obtain NPDES compliance. Connect to sanitary sewer. Prevent runoff from garbage storage area. NPDES requirement for FY 2012-13. Temporary measures currently in place. Permanent structures required by October 1, 2016.

Completion Schedule: Start Date 01 JUL 2013 Completion Date 30 JUN 2018

Estimated A	nnual Operating Budge	t Cost/Savings		Fiscal Impact: Future budget provides for NPDES facility upgrades including shelters for equipment,
Personnel	Equipment/Supplies	Maintenance	Other	Haz Mat shelter and solid waste containment, garbage disposal & street sweeper wash site improvements with connection to sanitary sewer.
	al Costs <savings>: Savings> Will Occur:</savings>			

PROJECT COSTS	Prior Years	17-18	18-19	19-20	20-21	21-22	22-23	TOTAL
External Services 1. Engineering Services	25,000							25,000
Internal Services 1. Regular Pay	30,000							30,000
Construction/Acquistion 1. Improvements	135,000	50,000						185,000
Other Project Costs 1. Contingencies	10,000							10,000
TOTAL COST	200,000	50,000						250,000

PROJECT FUNDING	Prior Years	17-18	18-19	19-20	20-21	21-22	22-23	TOTAL
Gas Tax General Fund Measure G Fund	50,000 50,000 100,000	50,000						50,000 50,000 150,000
TOTAL FUNDING	200,000	50,000						250,000

Project: Storm Sewer Drainage Repairs

Department: NPDES Storm Drain Sewer Div

Project Number: 9139

Project Description and Location:

Reconstruction of damaged facilities, including catch basins, manholes, storm sewer pipelines, curbs, gutters and access ramps as necessary.

Completion Schedule: Start Date 01 JUL 2003 Completion Date 30 JUN 2020

Estimated Annual Operating Budget Cost/Savings	Fiscal Impact: Approximately \$111,500 was carryover from FY 2013-14.
Personnel Equipment/Supplies Maintenance Other	Approximately \$111,000 was carryever from 11 2010 11.
Estimated Annual Costs < Savings > : Date Costs < Savings > Will Occur:	

PROJECT COSTS	Prior Years	17-18	18-19	19-20	20-21	21-22	22-23	TOTAL
External Services 1. Engineering Services	6,400							6,400
Internal Services 1. Regular Pay 2. Other Payroll Costs 3. Computer Aided Design	78,800 7,400 6,300		25,000	50,000				153,800 7,400 6,300
Construction/Acquistion 1. Improvements	480,600	39,000	200,000	411,000				1,130,600
Other Project Costs 1. Contingencies	25,000		25,000	50,000				100,000
TOTAL COST	604,500	39,000	250,000	511,000				1,404,500

PROJECT FUNDING	Prior Years	17-18	18-19	19-20	20-21	21-22	22-23	TOTAL
1. Gas Tax Fund 2. Gas Tax Impvt Fund-2106	604,500	39,000	250,000	511,000				1,365,500 39,000
TOTAL FUNDING	604,500	39,000	250,000	511,000				1,404,500

Personnel

Project: Santa Rita Storm Channel

Department: NPDES Storm Drain Sewer Div

Maintenance

Other

Project Number: 9175

Estimated Annual Operating Budget Cost/Savings

Equipment/Supplies

Project Description and Location:

Fiscal Impact:

This project provides for the repair of the storm water channel at Santa Rita Park. The storm water channel has been damaged by erosion due to multiple storm events in recent years. The project includes the widening of the concrete portion of the channel and a paved access driveway for maintenance vehicles as well as a re-grading of the channel slopes to include hydro seeding. The total reconstruction includes approximately 1,300 linear feet of the channel.

Start Date

Completion Date

Completion Schedule: OT JUL 2014 Completion Date
30 JUN 2018

Estimated Annual Costs < Savings>: Date Costs < Savings> Will Occur:								
PROJECT COSTS	Prior Years	17-18	18-19	19-20	20-21	21-22	22-23	TOTAL
External Services								
Internal Services 1. Regular Payroll Costs	20,000	10,000						30,000
Construction/Acquistion 1. Improvements	80,000	90,000						170,000
Other Project Costs								
TOTAL COST	100,000	100,000						200,000
PROJECT FUNDING	Prior Years	17-18	18-19	19-20	20-21	21-22	22-23	TOTAL
1. Gas Tax Fund	100,000	100,000	10 10	10 20				200,000
TOTAL FUNDING	100,000	100,000						200,000

Project: Storm Water Monitoring NPDES

Department: NPDES Storm Drain Sewer Div

Project Number: 9436

Project Description and Location:

This project provides for the on-going storm water discharge monitoring program required by the California Water Quality Control Board, the City's NPDES permit, and the EPA. Additional monitoring for pollutant reduction plan for Salinas outfall and monitoring for fecal coliform TMDL.

Completion Schedule: Start Date 01 JUL 1991 Completion Date 30 JUN 2023

Estimated Annual Operating Budget Cost/Savings	Fiscal Impact: Engineering provides for fessibility evaluations for Weter Quality Centrals (RMRS)
Personnel Equipment/Supplies Maintenance Other	Engineering provides for feasibility evaluations for Water Quality Controls (BMPS) and update drainage master plan to address runoff quality as well as flood control. Other professional services provide for storm water monitoring.
Estimated Annual Costs <savings>: Date Costs <savings> Will Occur:</savings></savings>	

PROJECT COSTS	Prior Years	17-18	18-19	19-20	20-21	21-22	22-23	TOTAL
External Services 1. Other Professional Services	1,265,000	100,000	100,000	100,000	100,000	200,000	200,000	2,065,000
Internal Services 1. Other Services	310,000	25,000	15,000	15,000	15,000	15,000	15,000	410,000
Construction/Acquistion								
Other Project Costs 1. Contingencies	50,000	10,000	10,000	10,000	10,000	10,000	10,000	110,000
TOTAL COST	1,625,000	135,000	125,000	125,000	125,000	225,000	225,000	2,585,000

PROJECT FUNDING	Prior Years	17-18	18-19	19-20	20-21	21-22	22-23	TOTAL
General Fund Storm Sewer (NPDES) Fund Measure G Fund	950,000 475,000 200,000	10,000 125,000	25,000 100,000	25,000 100,000	25,000 100,000	225,000	225,000	1,475,000 485,000 625,000
TOTAL FUNDING	1,625,000	135,000	125,000	125,000	125,000	225,000	225,000	2,585,000

Project: NPDES Public Education

Department: NPDES Storm Drain Sewer Div

Project Number: 9512

Project Description and Location:

This project provides for the Annual Public Education and School Outreach Program to meet requirements of the City's NPDES Permit.

Completion Schedule: Start Date 01 JUL 2006 Completion Date 30 JUN 2023

Estimated Annual Operating Budget Cost/Savings	Fiscal Impact: Future Project funding has not been secured. Staff continues to evaluate alternatives
Personnel Equipment/Supplies Maintenance Other	to recover costs associated with the NPDES federal mandate.
Estimated Annual Costs < Savings >: Date Costs < Savings > Will Occur:	

PROJECT COSTS	Prior Years	17-18	18-19	19-20	20-21	21-22	22-23	TOTAL
External Services 1. Other Professional Services	234,000	30,000	10,000	10,000	10,000	10,000	10,000	314,000
Internal Services 1. Regular Pay	30,000	10,000	10,000	10,000	10,000	10,000	10,000	90,000
Construction/Acquistion								
Other Project Costs								
TOTAL COST	264,000	40,000	20,000	20,000	20,000	20,000	20,000	404,000

PROJECT FUNDING	Prior Years	17-18	18-19	19-20	20-21	21-22	22-23	TOTAL
Storm Water Fund Measure G Fund	180,000 84,000	40,000	20,000	20,000	20,000	20,000	20,000	180,000 224,000
TOTAL FUNDING	264,000	40,000	20,000	20,000	20,000	20,000	20,000	404,000

Project: NPDES Storm System Mapping

Department: NPDES Storm Drain Sewer Div

Project Number: 9513

Project Description and Location:

This project will provide for GIS mapping of storm water permit requirements and information management systems development per City's NPDES Permit.

Completion Schedule: Start Date 01 JUL 2014 Completion Date 30 JUN 2022

Estimated Annual Operating Budget Cost/Savings	Fiscal Impact: Costs to utilize GIS staff now being charged to departments individually.
Personnel Equipment/Supplies Maintenance Other	Costs to utilize dis stall flow being charged to departments individually.
Estimated Annual Costs <savings>: Date Costs <savings> Will Occur:</savings></savings>	

PROJECT COSTS	Prior Years	17-18	18-19	19-20	20-21	21-22	22-23	TOTAL
External Services 1. Other Professional Services	45,000		80,000	40,000	40,000	40,000		245,000
Internal Services 1. Regular Pay 2. Computer Aided Design	45,000	48,000 4,700	58,000 4,700	58,000 4,700	58,000 4,700	58,000 4,700		325,000 23,500
Construction/Acquistion								
Other Project Costs 1. Contingencies 2. Administrative Overhead	40,000	9,300	25,300	17,300	17,300	17,300		40,000 86,500
TOTAL COST	130,000	62,000	168,000	120,000	120,000	120,000		720,000

PROJECT FUNDING	Prior Years	17-18	18-19	19-20	20-21	21-22	22-23	TOTAL
Storm Water Fund Measure G Fund	100,000 30,000	62,000	168,000	120,000	120,000	120,000		690,000 30,000
TOTAL FUNDING	130,000	62,000	168,000	120,000	120,000	120,000		720,000

Project: Priority 1 Storm Sewer Lines

Department: NPDES Storm Drain Sewer Div

Project Number: 9735

Project Description and Location:

Storm Sewer Line in conjunction with 2004 CDM Storm Sewer Master Plan and other as-needed storm sewer line replacements.

Completion Schedule: Start Date 01 JUL 1998 Completion Date 30 JUN 2023

Estimated Annual Operating Budget Cost/Savings	Fiscal Impact: Carryover funds from FY 2013-14 in combination with CIP #9139 was used to
Personnel Equipment/Supplies Maintenance Other	upsize storm main line.
Estimated Annual Costs < Savings>: Date Costs < Savings> Will Occur:	

PROJECT COSTS	Prior Years	17-18	18-19	19-20	20-21	21-22	22-23	TOTAL
External Services 1. Engineering Services	53,100							53,100
Internal Services 1. Regular Pay 2. Other Payroll Costs	170,500 30,600	30,000	30,000	30,000	30,000	30,000	30,000	350,500 30,600
Construction/Acquistion 1. Improvements 2. Computer Aided Design	1,382,100 16,300	239,000	360,000	360,000	360,000	360,000	360,000	3,421,100 16,300
Other Project Costs 1. Contingencies 2. Administrative Overhead	120,000 20,800	30,000	30,000	30,000	30,000	30,000	30,000	300,000 20,800
TOTAL COST	1,793,400	299,000	420,000	420,000	420,000	420,000	420,000	4,192,400

PROJECT FUNDING	Prior Years	17-18	18-19	19-20	20-21	21-22	22-23	TOTAL
1. Developer Fees - Storm	1,793,400	299,000	420,000	420,000	420,000	420,000	420,000	4,192,400
TOTAL FUNDING	1,793,400	299,000	420,000	420,000	420,000	420,000	420,000	4,192,400

Project: Misc. Storm Drain Improvements

Department: NPDES Storm Drain Sewer Div

Project Number: 9935

Project Description and Location:

Design and install larger inlets at various locations per CDM's priority 2-6 recommendations for table 5-1 of the Storm Sewer Master Plan and to construct storm main line and storm inlets on E. Laurel Drive from Highway 101 to Main Street.

Estimated Annual Operating Budget Cost/Savings	Fiscal Impact:
Personnel Equipment/Supplies Maintenance	er
Estimated Annual Costs < Savings>: Date Costs < Savings> Will Occur:	

PROJECT COSTS	Prior Years	17-18	18-19	19-20	20-21	21-22	22-23	TOTAL
External Services 1. Engineering Services	26,100		60,000					86,100
Internal Services 1. Regular Payroll Costs 2. Other Payroll Costs 3. Computer Aided Design	46,900 11,300 6,700		50,000 10,000					96,900 11,300 16,700
Construction/Acquistion 1. Improvements 2. Contract Inspection	499,900 50,000		500,000					999,900 50,000
Other Project Costs 1. Administrative Overhead	9,300		50,000					59,300
TOTAL COST	650,200		670,000					1,320,200

Prior Years	17-18	18-19	19-20	20-21	21-22	22-23	TOTAL
650,200		670,000					1,320,200
650,200		670,000					1,320,200
	650,200	650,200	650,200 670,000	650,200 670,000	650,200 670,000	650,200 670,000	650,200 670,000

Project: NPDES Compliance Inspections

Department: NPDES Storm Drain Sewer Div

Project Number: 9959

Project Description and Location:

Conduct NPDES compliance inspections at approximately 1,400 food service commercial businesses and 80 industrial facilities. Inspections required by the City's NPDES Permit.

Completion Schedule: Start Date 01 JUL 2009 Completion Date 30 JUN 2023


Estimated Annual Operating Budget Cost/Savings		Fi
Personnel Equipment/Supplies Maintenance	Other	In Bo in
Estimated Annual Costs <savings>:</savings>		C
Date Costs <savings> Will Occur:</savings>		

Fiscal Impact:

nspections required to meet the City's Central Coast Regional Water Quality Control Board NPDES Permit. These inspections are additional to the commercial business inspections conducted by the Maintenance Services Divisions's Environmental Compliance Inspector.

PROJECT COSTS	Prior Years	17-18	18-19	19-20	20-21	21-22	22-23	TOTAL
External Services 1. Other Professional Services	478,000		30,000	30,000	30,000	30,000	30,000	628,000
Internal Services 1. Regular Pay	28,000		15,000	15,000	15,000	15,000	15,000	103,000
Construction/Acquistion								
Other Project Costs 1. Administrative Overhead	34,000		5,000	5,000	5,000	5,000	5,000	59,000
TOTAL COST	540,000		50,000	50,000	50,000	50,000	50,000	790,000

PROJECT FUNDING	Prior Years	17-18	18-19	19-20	20-21	21-22	22-23	TOTAL
Storm Water Fund Measure G Fund	440,000 100,000		50,000	50,000	50,000	50,000	50,000	440,000 350,000
TOTAL FUNDING	540,000		50,000	50,000	50,000	50,000	50,000	790,000



Street Maintenance

Fund / CIP - Project Name	PrevYrs.	17-18	18-19	19-20	20-21	21-22	22-23	Total Years
9105 - Street Trees Planting	1,652,800	445,000	445,000	445,000	445,000	445,000	445,000	4,322,800
9128 - Williams Road Median Island Impvts	1,030,000							1,030,000
9133 - Sun / Market Intersection	190,000		200,000					390,000
9140 - Kern / 101 Ramps - Mobray	145,000		200,000					345,000
9141 - Front St/ East Alisal St Intersection			110,000	135,000				245,000
9145 - W Laurel Dr Improvements	1,593,000			3,270,000				4,863,000
9171 - E Bernal Drive Improvements	719,000							719,000
9173 - Davis Rd Imp East Laurel Dr to Rossi St	70,000		900,000	586,000				1,556,000
9237 - Street Tree Trimming	600,000	150,000	150,000	150,000	150,000	150,000	150,000	1,500,000
9508 - Rossi Alley Improvements	325,000							325,000
9598 - Street Maint Equipment	313,200							313,200
9607 - Bicycle Lane Installations	460,000	110,000	110,000	110,000	110,000	110,000	110,000	1,120,000
9631 - Airport Blvd Widening			580,000					580,000
9720 - Sidewalk & Drainage Repairs	4,363,300	2,075,000	2,425,000	2,425,000	2,425,000	2,425,000	2,425,000	18,563,300
9723 - E Romie Lane Widening	817,500							817,500
9775 - Street Median Landscaping	100,000	100,000	100,000					300,000
9867 - Martella St/Preston St Assessment Dist.			950,000					950,000
9878 - Davis Rd Widen (Mkt to Blanco)	250,000		1,750,000	4,000,000				6,000,000
9933 - Del Mar Drive Improvements		129,900						129,900
9976 - Circle Drive		1,000,000						1,000,000
Grand Total	12,628,800	4,009,900	7,920,000	11,121,000	3,130,000	3,130,000	3,130,000	45,069,700

Project: Street Trees Planting

Department: Street Maintenance Division

Project Number: 9105

Project Description and Location:

This project provides for the maintenance of street trees and planting of new street trees to replace stumps, empty wells and dead trees within the street right-of-way. The work will be done by in-house personnell (Four Urban Forestry Workers).

Estimated Annual Operating Budget Cost/Savings		Fiscal Impact:
X Personnel X Equipment/Supplies X Maintenance	Other	
Estimated Annual Costs <savings>: Date Costs <savings> Will Occur:</savings></savings>		

PROJECT COSTS	Prior Years	17-18	18-19	19-20	20-21	21-22	22-23	TOTAL
External Services								
Internal Services								
Regular Pay Special Dept Supplies	1,602,800 50,000	435,000 10,000	435,000 10,000	435,000 10,000	435,000 10,000	435,000 10,000	435,000 10,000	4,212,800 110,000
Construction/Acquistion								
Other Project Costs								
TOTAL COST	1,652,800	445,000	445,000	445,000	445,000	445,000	445,000	4,322,800

PROJECT FUNDING	Prior Years	17-18	18-19	19-20	20-21	21-22	22-23	TOTAL
Gas Tax Fund Measure X Transportation Safety Inv	1,652,800	345,000 100,000	345,000 100,000	345,000 100,000	345,000 100,000	345,000 100,000	345,000 100,000	3,722,800 600,000
TOTAL FUNDING	1,652,800	445,000	445,000	445,000	445,000	445,000	445,000	4,322,800

Project: Williams Road Median Island Impvts

Department: Street Maintenance Division

Project Number: 9128

Project Description and Location:

Street reconstruction, sewer and storm repair, sidewalk and pedestrian ramp construction, road improvements, new landscaping, median island construction, new street lights, pedestrian lights, traffic signal modifications, safer crosswalks, elimination of parking, property takes for u-turn, soil clean up at three potential locations. Budget is for Phase 1 from Alisal to Grandhaven. Phase 2 (From Grandhaven to Bardin) TBD later.

Estimated Annual Operating Budget Cost/Savings		Fiscal Impact: The developer of Monte Bella subdivision has contributed \$63,500 toward this
Personnel Equipment/Supplies Maintenance	Other	project. Traffic impact fees of \$1,000,000.
Estimated Annual Costs < Savings>: Date Costs < Savings> Will Occur:		

PROJECT COSTS	Prior Years	17-18	18-19	19-20	20-21	21-22	22-23	TOTAL
External Services 1. Engineering Services	186,000							186,000
Internal Services 1. Regular Pay 2. Regular Pay 3. Computer Aided Design	182,000							182,000
Construction/Acquistion 1. Improvements	500,000							500,000
Other Project Costs 1. Contingencies 2. Administrative Overhead	150,000 12,000							150,000 12,000
TOTAL COST	1,030,000							1,030,000

PROJECT FUNDING	Prior Years	17-18	18-19	19-20	20-21	21-22	22-23	TOTAL
1. Traffic Impact Fees2. Gas Tax	1,000,000							1,000,000 30,000
TOTAL FUNDING	1,030,000							1,030,000

Project: Sun / Market Intersection

Department: Street Maintenance Division

Project Number: 9133

Project Description and Location:

Monitor intersection for possible signalization or other possible traffic control related improvements. Signalize intersection when warranted by an engineering study. This includes Haciendas development contribution (\$10,850).

Estimated Annual Operating Budget Cost/Savings	Fiscal Impact: Project funded by Traffic Impact Fees.
Personnel Equipment/Supplies Maintenance 0	
Estimated Annual Costs < Savings>: Date Costs < Savings> Will Occur:	

Prior Years	17-18	18-19	19-20	20-21	21-22	22-23	TOTAL
190,000		200,000					390,000
190,000		200,000					390,000
		190,000	190,000 200,000	190,000 200,000	190,000 200,000	190,000 200,000	190,000 200,000

PROJECT FUNDING	Prior Years	17-18	18-19	19-20	20-21	21-22	22-23	TOTAL
1. Developer Contributions	190,000		200,000					390,000
TOTAL FUNDING	190,000		200,000					390,000
TOTAL FUNDING	190,000		200,000					390,000

DDO IFCT COCTO

Project: Kern / 101 Ramps - Mobray

Department: Street Maintenance Division

Project Number: 9140

Project Description and Location:

Monitor intersection for possible signalization or other possible traffic control related improvements. Signalize intersection when warranted by an engineering study. This includes Haciendas development contribution (\$2,437). For Fiscal Year 2017-18, Public Works will perform an intersection evaluation related to project 9956.

Estimated Annual Operating Budget Cost/Savings	Fiscal Impact: Project funded by Traffic Imapct Fees.
Personnel Equipment/Supplies Maintenance C	er
Estimated Annual Costs < Savings>: Date Costs < Savings> Will Occur:	

PROJECT COSTS	Prior Years	17-18	18-19	19-20	20-21	21-22	22-23	TOTAL
External Services								
Internal Services								
Construction/Acquistion 1. Improvements	145,000		200,000					345,000
Other Project Costs								
TOTAL 000T								
TOTAL COST	145,000		200,000					345,000

PROJECT FUNDING	Prior Years	17-18	18-19	19-20	20-21	21-22	22-23	TOTAL
1. Dev Fees Fund-Arterial Traffic Impact	145,000		200,000					345,000
TOTAL FUNDING	145,000		200,000					345,000

Project: Front St/ East Alisal St Intersection

Department: Street Maintenance Division

Project Number: 9141

Project Description and Location:

On Front Street provide a second left turn lane for the shoutbound lane and provide a right turn lane on the westbound East Alisal Street approach to Front Street. Includes signing upgrades, striping, patch and repair of roadway, traffic signal loops, cape seal and catch basin upgrades.

Estimated Annual Operating Budget Cost/Savings	Fiscal Impact: Project funded by Traffic Impact Fees.
Personnel Equipment/Supplies Maintenance 0	er
Estimated Annual Costs < Savings >: Date Costs < Savings > Will Occur:	

PROJECT COSTS	Prior Years	17-18	18-19	19-20	20-21	21-22	22-23	TOTAL
External Services								
Internal Services								
Construction/Acquistion 1. Improvements			100,000	120,000				220,000
Other Project Costs 1. Contingencies			10,000	15,000				25,000
TOTAL COST			110,000	135,000				245,000

PROJECT FUNDING	Prior Years	17-18	18-19	19-20	20-21	21-22	22-23	TOTAL
1. Dev Fees Fund-Traffic Impact			110,000	135,000				245,000
TOTAL FUNDING			110,000	135,000				245,000

Project: W Laurel Dr Improvements

Department: Street Maintenance Division

Project Number: 9145

Project Description and Location:

Pursuant to the TFO program (TFO 28A & 28B), this project provides for several improvements to W. Laurel Drive between N. Main Street and Davis Road. Phase 1 includes timing coordination of all the signals in that corridor. Phase 2 includes the widening of W. Laurel Drive between N. Main and Adam Streets, and Phase 3 will include the widening of Laurel at U.S. 101 from four lanes to six lanes.

Estimated Annual Operating Budget Cost/Savings	Fiscal Impact:
Personnel Equipment/Supplies Maintenance Other	
Estimated Annual Costs <savings>: Date Costs <savings> Will Occur:</savings></savings>	

PROJECT COSTS	Prior Years	17-18	18-19	19-20	20-21	21-22	22-23	TOTAL
External Services								
Internal Services								
Regular Pay Other Payroll Costs Computer Aided Design	100,000 40,000 30,000			150,000 75,000 30,000				250,000 115,000 60,000
Construction/Acquistion 1. Improvements 2. Land	650,000 618,000			2,500,000				3,150,000 618,000
Other Project Costs 1. Contingencies 2. Administrative Overhead	105,000 50,000			465,000 50,000				570,000 100,000
TOTAL COST	1,593,000			3,270,000				4,863,000

PROJECT FUNDING	Prior Years	17-18	18-19	19-20	20-21	21-22	22-23	TOTAL
1. Traffic Impact Fees	1,593,000			3,270,000				4,863,000
TOTAL FUNDING	1,593,000			3,270,000				4,863,000

Project: E Bernal Drive Improvements

Department: Street Maintenance Division

Project Number: 9171

Project Description and Location:

This project (TFO #33B) will provide for the widening of E. Bernal and the installation of sidewalks and a retaining wall on the north side of E. Bernal Drive between the new pool entrance and Sherwood Tennis Courts. Carryover approriations of approximately \$250,000 are for completion of environmental and preliminary design.

Estimated Annual Operating Budget Cost/Savings		Fiscal Impact:
Personnel Equipment/Supplies Maintenance	Other	
Estimated Annual Costs < Savings>: Date Costs < Savings> Will Occur:		

PROJECT COSTS	Prior Years	17-18	18-19	19-20	20-21	21-22	22-23	TOTAL
External Services 1. Engineering Services	124,000							124,000
Internal Services 1. Regular Payroll Costs	50,000							50,000
Construction/Acquistion 1. Improvements 2. Land	316,600 25,000							316,600 25,000
Other Project Costs 1. Contingencies 2. Administrative Overhead	133,400 70,000							133,400 70,000
TOTAL COST	719,000							719,000

PROJECT FUNDING	Prior Years	17-18	18-19	19-20	20-21	21-22	22-23	TOTAL
1. Traffic Impact Fee Fund	719,000							719,000
TOTAL FUNDING	719,000							719,000

Project: Davis Rd Imp East Laurel Dr to Rossi St

Department: Street Maintenance Division

Project Number: 9173

Project Description and Location:

This project is for the restriping of Davis Road to provide 6 lanes from East Laurel Drive to West Rossi Street; the installation of a pedestrian/bicycle path on the west side of Davis Road; the widening of pavement on the west side of Davis Road between Laurel Drive and Post Drive, raised median island improvements, new city standard street lights, upgrade of signs.

Estimated Annual Operating Budget Cost/Savings	Fiscal Impact: The developers of the Auto Mall contributed \$70,000 towards the intersection
Personnel Equipment/Supplies Maintenance Other	improvements at Davis & Post and Davis & Laurel.
Estimated Annual Costs < Savings > : Date Costs < Savings > Will Occur:	

PROJECT COSTS	Prior Years	17-18	18-19	19-20	20-21	21-22	22-23	TOTAL
External Services 1. Engineering Services	20,000		136,000					156,000
Internal Services 1. Regular Payroll Costs	50,000							50,000
Construction/Acquistion 1. Improvements 2. Lighting & Landscaping			414,000 250,000	586,000				1,000,000 250,000
Other Project Costs 1. Contingencies			100,000					100,000
TOTAL COST	70,000		900,000	586,000				1,556,000

PROJECT FUNDING	Prior Years	17-18	18-19	19-20	20-21	21-22	22-23	TOTAL
 Gas Tax Fund Developer Contributions Other Construction Assistance 	70,000		400,000 500,000	586,000				586,000 470,000 500,000
TOTAL FUNDING	70,000		900,000	586,000				1,556,000

Project: Street Tree Trimming

Department: Street Maintenance Division

Project Number: 9237

Project D	Description	n and	Location:
-----------	-------------	-------	-----------

Six year project to prune and trim all street trees.

Estimated Annual Operating Budget Cost/Savings		Fiscal Impact:
Personnel Equipment/Supplies Maintenance	Other	
Estimated Annual Costs < Savings>: Date Costs < Savings> Will Occur:		

PROJECT COSTS	Prior Years	17-18	18-19	19-20	20-21	21-22	22-23	TOTAL
External Services 1. Other Maintenance Service	600,000	150,000	150,000	150,000	150,000	150,000	150,000	1,500,000
Internal Services								
Construction/Acquistion								
Other Project Costs								
TOTAL COST	600,000	150,000	150,000	150,000	150,000	150,000	150,000	1,500,000

PROJECT FUNDING	Prior Years	17-18	18-19	19-20	20-21	21-22	22-23	TOTAL
1. Measure G Fund	600,000	150,000	150,000	150,000	150,000	150,000	150,000	1,500,000
TOTAL FUNDING	600,000	150,000	150,000	150,000	150,000	150,000	150,000	1,500,000

Project: Rossi Alley Improvements

Department: Street Maintenance Division

Project Number: 9508

Project D	Description	n and	Location:
-----------	-------------	-------	-----------

Project provides for reconstruction and upgrade of signs of the section of Rossi Alley between Market Way and East Rossi Street.

Estimated Annual Operating Budget Cost/Savings	Fiscal Impact:
Personnel Equipment/Supplies Maintenance Oth	
Estimated Annual Costs <savings>: Date Costs <savings> Will Occur:</savings></savings>	

PROJECT COSTS	Prior Years	17-18	18-19	19-20	20-21	21-22	22-23	TOTAL
External Services								
Later and Constitute								
Internal Services 1. Regular Pay-Design 2. Regular Pay-Inspection 3. Computer Aided Design	25,000 15,000 10,000							25,000 15,000 10,000
Construction/Acquistion 1. Improvements	175,000							175,000
Other Project Costs 1. Contingencies	100,000							100,000
TOTAL COST	325,000							325,000

PROJECT FUNDING	Prior Years	17-18	18-19	19-20	20-21	21-22	22-23	TOTAL
1. Gas Tax Fund	325,000							325,000
TOTAL FUNDING	325,000							325,000

Project: Street Maint Equipment

Department: Street Maintenance Division

Project Number: 9598

Project Description and Location:

Project provides for the replacement of street maintenance vehicles and equipment.

Completion Schedule: Start Date 01 JUL 2014 Completion Date 30 JUN 2017

Estimated Ar	nnual Operating Budge	et Cost/Savings	
Personnel	Equipment/Supplies	Maintenance	Other
	I Costs <savings>:</savings>		
Date Costs < S	avings> Will Occur:		

Fiscal Impact:

During FY 2014-15 Council approved the acquisition of a 10-Yard dump truck for street maintenance (\$134,200) funded by Gas Tax Funds. FY 2015-16 provides for an Aerial Lift Truck (\$80,000), 3/4 ton pickup (\$20,000), Thermoplastic Trailer (\$39,000), tanks for pavement grinder (\$15,000) and traffic director message board (\$25,000).

PROJECT COSTS	Prior Years	17-18	18-19	19-20	20-21	21-22	22-23	TOTAL
External Services								
Internal Services								
Construction/Acquistion								
Rolling Equipment Rolling Equipment	214,200 20,000							214,200 20,000
Rolling Equipment Rolice Equipment	39,000 15,000							39,000 15,000
Other Project Costs	,							,
1. Other Mach, Furn, & Equip	25,000							25,000
TOTAL COST	313,200							313,200

PROJECT FUNDING	Prior Years	17-18	18-19	19-20	20-21	21-22	22-23	TOTAL
1. Gas Tax 33.50 2. Measure G Fund	134,200 179,000							134,200 179,000
TOTAL FUNDING	313,200							313,200

Project: Bicycle Lane Installations

Department: Street Maintenance Division

Project Number: 9607

Project Description and Location:

Bikeway Plan adopted by Council in March 2002 calls for the installation of Bike Lane Routes at various locations. Improvements and facilities shall conform with said Bikeway Plan and the priorities set therein.

Estimated Annual Operating Budget Cost/Savings	Fiscal Impact:
Personnel Equipment/Supplies Maintenance Oth	
Estimated Annual Costs <savings>: Date Costs <savings> Will Occur:</savings></savings>	

PROJECT COSTS	Prior Years	17-18	18-19	19-20	20-21	21-22	22-23	TOTAL
External Services								
Internal Services	10.000	40.000	10.000	40.000	40.000	10.000	40.000	100.000
1. Regular Pay	40,000	10,000	10,000	10,000	10,000	10,000	10,000	100,000
Construction/Acquistion								
1. Improvements	420,000	100,000	100,000	100,000	100,000	100,000	100,000	1,020,000
Other Project Costs								
TOTAL COST	460,000	110,000	110,000	110,000	110,000	110,000	110,000	1,120,000

PROJECT FUNDING	Prior Years	17-18	18-19	19-20	20-21	21-22	22-23	TOTAL
 Const Asst-State or Federal Grant Gas Tax Fund Measure G Fund Measure X Transportation Safety Inv Motor Vehicle Fuel Tax - 7360 	200,000 200,000 60,000	60,000 50,000	50,000 60,000	50,000 60,000	50,000 60,000	•	50,000 60,000	200,000 450,000 60,000 360,000 50,000
TOTAL FUNDING	460,000	110,000	110,000	110,000	110,000	110,000	110,000	1,120,000

Project: Airport Blvd Widening

Department: Street Maintenance Division

Project Number: 9631

Project Description and Location:

Widen Airport Boulevard (north side) from Elk's Lodge to reclamation ditch near De La Torre. Improvements, include paving, grading new ditch, signs & striping. (No sidewalks, curbs, gutters, etc. are included).

Estimated Annual Operating Budget Cost/Saving	;	Fiscal Impact: Funding from Gas Tax Fund.
Personnel Equipment/Supplies Maintenand	ce Other	
Estimated Annual Costs < Savings>: Date Costs < Savings> Will Occur:		

PROJECT COSTS	Prior Years	17-18	18-19	19-20	20-21	21-22	22-23	TOTAL
External Services 1. Engineering Services			20,000					20,000
Internal Services 1. Regular Pay			10,000					10,000
Construction/Acquistion 1. Improvements			500,000					500,000
Other Project Costs 1. Contingencies			50,000					50,000
TOTAL COST			580,000					580,000

PROJECT FUNDING	Prior Years	17-18	18-19	19-20	20-21	21-22	22-23	TOTAL
1. Gas Tax Fund			580,000					580,000
TOTAL FUNDING			580,000					580,000

Project: Sidewalk & Drainage Repairs

Department: Street Maintenance Division

Project Number: 9720

Project Description and Location:

This project provides for the repair of damaged curbs, gutters, sidewalks, and driveway approaches throughout the City damaged by City trees within the street right-of-way. The work will be performed by in-house City personnel (Four Street Maintenance Workers).

Estimated Annual Operating Budget Cost/Savings	Fiscal Impact: The allocation of \$75,000 in supplies and material is for the nurchase of concrete
Personnel Equipment/Supplies Maintenance Other	The allocation of \$75,000 in supplies and material is for the purchase of concrete, sand, and other pertinent supplies relating to the repair sidewalks, etc. The allocation of \$75,000 in other project costs provides for sidewalk repairs to be
Estimated Annual Costs < Savings >:	performed by Rancho Cielo.
Date Costs <savings> Will Occur:</savings>	

PROJECT COSTS	Prior Years	17-18	18-19	19-20	20-21	21-22	22-23	TOTAL
External Services								
Internal Services								
Regular Pay Other Payroll Costs	2,000,000 236,200	275,000	275,000	275,000	275,000	275,000	275,000	3,650,000 236,200
Construction/Acquistion								
1. Improvements 2. Improvements	685,300 955,400	75,000 1,650,000	75,000 2,000,000	75,000 2,000,000	75,000 2,000,000	75,000 2,000,000	75,000 2,000,000	1,135,300 12,605,400
Other Project Costs								
Rancho Cielo Administrative Overhead	406,000 80,400	75,000	75,000	75,000	75,000	75,000	75,000	856,000 80,400
TOTAL COST	4,363,300	2,075,000	2,425,000	2,425,000	2,425,000	2,425,000	2,425,000	18,563,300

PROJECT FUNDING	Prior Years	17-18	18-19	19-20	20-21	21-22	22-23	TOTAL
1. Gas Tax Fund 2. General Fund C/O FY 2012-13 3. Measure V Fund C/O FY 2012-13 4. Measure G Fund 5. Measure X Transportation Safety Inv 6. Motor Vehicle Fuel Tax - 7360	3,112,900 20,000 30,400 1,200,000	2,000,000 75,000	425,000 2,000,000	425,000 2,000,000	425,000 2,000,000	425,000 2,000,000	425,000 2,000,000	5,237,900 20,000 30,400 1,200,000 12,000,000 75,000
TOTAL FUNDING	4,363,300	2,075,000	2,425,000	2,425,000	2,425,000	2,425,000	2,425,000	18,563,300

Project: E Romie Lane Widening

Department: Street Maintenance Division

Project Number: 9723

Project Description and Location:

Widen Romie Lane from Pajaro to Alameda Avenue in accordance with the Traffic Fee Ordinance(TFO #64) and Romie Lane Official Plan Line.

Estimated Annual Operating Budget Cost/Savings	Fiscal Impact:
Personnel Equipment/Supplies Maintenance	ther
Estimated Annual Costs <savings>: Date Costs <savings> Will Occur:</savings></savings>	

PROJECT COSTS	Prior Years	17-18	18-19	19-20	20-21	21-22	22-23	TOTAL
External Services 1. Engineering Services	50,000							50,000
Internal Services								
Construction/Acquistion 1. Land 2. Improvements	200,000 372,500							200,000 372,500
Other Project Costs 1. Contingencies 2. Administrative Overhead	95,000 100,000							95,000 100,000
TOTAL COST	817,500							817,500

PROJECT FUNDING	Prior Years	17-18	18-19	19-20	20-21	21-22	22-23	TOTAL
Traffic Impact Fee Fund Dev Fees Fund-Arterial TFO	627,500 190,000							627,500 190,000
TOTAL FUNDING	817,500							817,500

Project: Street Median Landscaping

Department: Street Maintenance Division

Project Number: 9775

Project Description and Location:

Repairs and landscaping to existing medians. Repairs and initial installation of landscaping will include water conserving plants and irrigation systems.

Estimated Annual Operating Budget Cost/Savings			Fiscal Impact:
Personnel Equipment/Supplies	Maintenance	Other	
Estimated Annual Costs < Savings >: Date Costs < Savings > Will Occur:			

PROJECT COSTS	Prior Years	17-18	18-19	19-20	20-21	21-22	22-23	TOTAL
External Services 1. Professional Services	20,000	20,000	20,000					60,000
Internal Services 1. Regular Pay	10,000	10,000	10,000					30,000
Construction/Acquistion 1. Improvements	70,000	70,000	70,000					210,000
Other Project Costs								
TOTAL COST	100,000	100,000	100,000					300,000

PROJECT FUNDING	Prior Years	17-18	18-19	19-20	20-21	21-22	22-23	TOTAL
 Gas Tax Fund Measure X Transportation Safety Inv 	100,000	100,000	100,000					200,000 100,000
TOTAL FUNDING	100,000	100,000	100,000					300,000

Project: Martella St/Preston St Assessment Dist

Department: Street Maintenance Division

Project Number: 9867

Project Description and Location:

The City has an ongoing program to resurface/reconstruct City streets. The resurfacing of streets prolongs the life of the streets by decreasing deterioration; however, Martella and Preston Streets in this case are beyond resurfacing. Therefore, a complete reconstruction of these streets is warranted. Includes striping, upgrades to signing, ADA pedestrian ramps, catch basin upgrades and strom drain improvements.

Estimated Annual Operating Budge	et Cost/Savings		Fiscal I	mpact:				
Personnel Equipment/Supplies	Maintenance	Other						
Estimated Annual Costs < Savings>: Date Costs < Savings> Will Occur:								
DDO IFOT OCCUPA	D: W	47.40	10.10	10.00	00.01	04.00	00.00	TOTAL

Prior Years	17-18	18-19	19-20	20-21	21-22	22-23	TOTAL
		45.000					45,000
		45,000					45,000
		800,000					800,000
		45,000 60,000					45,000 60,000
		950 000					950,000
	Prior Years	Prior Years 17-18	45,000 800,000 45,000	45,000 800,000 45,000 60,000	45,000 800,000 45,000 60,000	45,000 800,000 45,000 60,000	45,000 800,000 45,000 60,000

PROJECT FUNDING	Prior Years	17-18	18-19	19-20	20-21	21-22	22-23	TOTAL
Gas Tax Fund Assessment District Fund			237,500 712,500					237,500 712,500
TOTAL FUNDING			950,000					950,000

Project: Davis Rd Widen (Mkt to Blanco)

Department: Street Maintenance Division

Project Number: 9878

Project Description and Location:

Project provides for the widening of Davis Road from Market to Blanco from two lanes to four lanes and a bike lane. A 60 foot wide right of way strip would be needed to construct two new south bound lanes and a bike lane.

Estimated Annual Operating Budget Cost/Savings		Fiscal Impact:
Personnel Equipment/Supplies Maintenance	Other	As this project is located in the County's jurisdiction, regional funding will be used. Prior year funds, \$250,000, is available and is for the City's share of improvements per Boronda Crossing Agreement.
Estimated Annual Costs < Savings > :		
Date Costs <savings> Will Occur:</savings>		

PROJECT COSTS	Prior Years	17-18	18-19	19-20	20-21	21-22	22-23	TOTAL
External Services 1. Engineering Services			850,000					850,000
Internal Services 1. Regular Pay			100,000	200,000				300,000
Construction/Acquistion 1. Land 2. Improvements	250,000		700,000	3,500,000				700,000 3,750,000
Other Project Costs 1. Contingencies			100,000	300,000				400,000
TOTAL COST	250,000		1,750,000	4,000,000				6,000,000

PROJECT FUNDING	Prior Years	17-18	18-19	19-20	20-21	21-22	22-23	TOTAL
Const. Asst. Regional Funding Gas Tax Fund	250,000		1,750,000	4,000,000				5,750,000 250,000
TOTAL FUNDING	250,000		1,750,000	4,000,000				6,000,000

Project: Del Mar Drive Improvements

Department: Street Maintenance Division

Project Number: 9933

Project Description and Location:

This project provides for street improvements for Del Mar Drive (between Padre Drive and end). The work includes: new storm drain catch basins; ADA compliant pedestrian access ramps; street reconstruction, curb, and gutter improvements.

Estimated Annual Operating Budget Cost/Savings	Fiscal Impact:
Personnel Equipment/Supplies Maintenance	ther
Estimated Annual Costs <savings>: Date Costs <savings> Will Occur:</savings></savings>	

PROJECT COSTS	Prior Years	17-18	18-19	19-20	20-21	21-22	22-23	TOTAL
External Services								
Internal Services								
Regular Pay-Design Regular Pay-Inspection Computer Aided Design		8,700 9,600 5,800						8,700 9,600 5,800
Construction/Acquistion 1. Improvements		96,200						96,200
Other Project Costs 1. Contingencies		9,600						9,600
TOTAL COST		129,900						129,900

PROJECT FUNDING	Prior Years	17-18	18-19	19-20	20-21	21-22	22-23	TOTAL
1. Gas Tax Fund		129,900						129,900
TOTAL FUNDING		129,900						129,900

Project: Circle Drive

Department: Street Maintenance Division

Project Number: 9976


Project Description and Location:

Project provides for street pavement repair and overlay as required on Circle Drive between North Sanborn Road and Saint Edwards Avenue. Work to include: ADA pedestrian access ramps, catch basin upgrades, raises MH to finish grade, striping, signing upgrades, sidewalk repair, curb and gutter repair.

Estimated Annual Operating Budget Cost/Savings	Fiscal Impact:
Personnel Equipment/Supplies Maintenance Oth	
Estimated Annual Costs < Savings>: Date Costs < Savings> Will Occur:	

PROJECT COSTS	Prior Years	17-18	18-19	19-20	20-21	21-22	22-23	TOTAL
External Services								
Internal Services								
Regular Pay Contract Inspection Computer Aided Design		50,000 30,000 10,000						50,000 30,000 10,000
Construction/Acquistion 1. Improvements		800,000						800,000
·								·
Other Project Costs 1. Contingencies		110,000						110,000
1. Contingencies		110,000						110,000
TOTAL COST		1,000,000						1,000,000

Prior Years	17-18	18-19	19-20	20-21	21-22	22-23	TOTAL
	1,000,000						1,000,000
	1 000 000						1,000,000
	Prior Years		1,000,000	1,000,000	1,000,000	1,000,000	1,000,000



Traffic Signals

Fund / CIP - Project Name	PrevYrs.	17-18	18-19	19-20	20-21	21-22	22-23	Total Years
9280 - T/S Buckhorn and Sanborn		150,000	200,000					350,000
9281 - T/S Boronda and Falcon	700,000							700,000
9358 - T/S Williams Rd & Garner Av	48,500							48,500
9654 - Traffic Signal Installation	920,000	380,000	380,000	380,000	380,000	380,000	380,000	3,200,000
9951 - T/S Main St. & John St.			690,700					690,700
9952 - T/S Abbott St. & John St.			456,000					456,000
9953 - T/S Front St. & John St.			450,000					450,000
9954 - T/S Front St. & Alisal St.			265,000					265,000
9955 - T/S US 101 SB Ramp at Market			435,200					435,200
9956 - T/S US 101 NB Ramp at Kern St.			432,400					432,400
9957 - T/S US 101 SB Ramp at John St.				444,600				444,600
9958 - T/S US 101 NB Ramp@John & Wood				442,400				442,400
Grand Total	1,668,500	530,000	3,309,300	1,267,000	380,000	380,000	380,000	7,914,800

Project: T/S Buckhorn and Sanborn

Department: Traffic Signals Division

Project Number: 9280

Project Description and Location:

This project provides for the installation of a Traffic Signal at the North Sanborn-Buckhorn Intersection.

Estimated Annual Operating Budget Cost/Savings	Fiscal Impact:
Personnel Equipment/Supplies Maintenance Other	
Estimated Annual Costs <savings>: Date Costs <savings> Will Occur:</savings></savings>	

PROJECT COSTS	Prior Years	17-18	18-19	19-20	20-21	21-22	22-23	TOTAL
External Services								
Internal Services								
Construction/Acquistion								
1. Improvements		100,000	200,000					300,000
Other Project Costs								
1. Contingencies		50,000						50,000
TOTAL COST		150,000	200,000					350,000

PROJECT FUNDING	Prior Years	17-18	18-19	19-20	20-21	21-22	22-23	TOTAL
1. Const Asst Fund-Developers 2. Gas Tax Fund - 2103		150,000	100,000 100,000					100,000 250,000
TOTAL FUNDING		150,000	200,000					350,000

Project: T/S Boronda and Falcon

Department: Traffic Signals Division

Project Number: 9281

Project Description and Location:

This project provides for a traffic study and the installation of a Traffic Signal or roundabout at the Boronda-Falcon Intersection. (Mitigation for Development)

Estimated Annual Operating Budget Cost/Savings	Fiscal Impact:
Personnel Equipment/Supplies Maintenance Other	
Estimated Annual Costs <savings>: Date Costs <savings> Will Occur:</savings></savings>	

PROJECT COSTS	Prior Years	17-18	18-19	19-20	20-21	21-22	22-23	TOTAL
External Services								
Internal Services								
Regular Pay Computer Aided Design	40,000 20,000							40,000 20,000
Construction/Acquistion 1. Improvements	600,000							600,000
Other Project Costs 1. Contingencies	40,000							40,000
TOTAL COST	700,000							700,000

PROJECT FUNDING	Prior Years	17-18	18-19	19-20	20-21	21-22	22-23	TOTAL
1. Const Asst Fund-Developers	700,000							700,000
TOTAL FUNDING	700.000							700.000
TOTAL FUNDING	700,000							700,000

Project: T/S Williams Rd & Garner Av

Department: Traffic Signals Division

Project Number: 9358

Project Description and Location:

Project provides for a traffic intersection control evaluation (ICE) and later construct a traffic signal at Williams Road and Garner Avenue if warranted.

Estimated Annual Operating Budget Cost/Savings	Fiscal Impact: The developer of Monte Bella has contributed \$48,500 toward this project.
Personnel Equipment/Supplies Maintenance	r
Estimated Annual Costs < Savings>: Date Costs < Savings> Will Occur:	

PROJECT COSTS	Prior Years	17-18	18-19	19-20	20-21	21-22	22-23	TOTAL
External Services								
Internal Services								
Regular Pay Computer Aided Design	18,500 10,000							18,500 10,000
Construction/Acquistion								
Other Project Costs								
Contingencies Administrative Overhead	15,500 4,500							15,500 4,500
2. Administrative Systilled	4,000							4,000
TOTAL COST	48,500							48,500

PROJECT FUNDING	Prior Years	17-18	18-19	19-20	20-21	21-22	22-23	TOTAL
1. Const Asst Fund-Developer	48,500							48,500
TOTAL FUNDING	48,500							48,500

Project: Traffic Signal Installation

Department: Traffic Signals Division

Project Number: 9654

Project Description and Location:

In the past, Engineering & Transportaion Department installed traffic signals, including Opticom controls, and upgrading existing traffic signal components, at intersections when warranted. Prioritized intersection locations will be identified each year and brought before the City Council for consideration, prior to project design. Laurel Dr. & St. Edwards traffic signal is schedule for design in FY 16-17.

Completion Schedule:Start Date 01 JUL 2000Completion Date 30 JUN 2022

Estimated Annual Operating Budg	et Cost/Savings	
Personnel Equipment/Supplies	X Maintenance	Other
Estimated Annual Costs < Savings >: Date Costs < Savings > Will Occur:	2,200	

Fiscal Impact:

Once the signals are installed, the City will be responsible to maintain the facilities. Currently it cost the City approximately \$1,500 per year per intersection to maintain a traffic signal system. This includes regular maintenance and electric power. A Fire Opticom system is included in each traffic signal installation.

PROJECT COSTS	Prior Years	17-18	18-19	19-20	20-21	21-22	22-23	TOTAL
External Services 1. Engineering Services	235,000	100,000	50,000	50,000	50,000	50,000	50,000	585,000
Internal Services 1. Regular Pay	30,000	30,000	15,000	15,000	15,000	15,000	15,000	135,000
Construction/Acquistion 1. Improvements 2. Equipment	535,000 65,000	130,000 50,000	255,000 25,000	255,000 25,000	255,000 25,000	255,000 25,000	255,000 25,000	1,940,000 240,000
Other Project Costs 1. Contingencies	55,000	70,000	35,000	35,000	35,000	35,000	35,000	300,000
TOTAL COST	920,000	380,000	380,000	380,000	380,000	380,000	380,000	3,200,000

PROJECT FUNDING	Prior Years	17-18	18-19	19-20	20-21	21-22	22-23	TOTAL
1. Gas Tax Fund 2. Gas Tax - Motor Veh 3. Measure G Fund	785,000 100,000 35,000	380,000	380,000	380,000	380,000	380,000	380,000	2,685,000 480,000 35,000
TOTAL FUNDING	920,000	380,000	380,000	380,000	380,000	380,000	380,000	3,200,000

Personnel

Project: T/S Main St. & John St.

Department: Traffic Signals Division

Maintenance

Other

Project Number: 9951

Estimated Annual Operating Budget Cost/Savings

Equipment/Supplies

Project Description and Location:

Tynan Village mitigation measures from traffic analysis.

Fiscal Impact:

Mitigation #8-Main Street/John Street Intersection #1-the modification of the lane configuration at this intersection to change the NB approach to three through and a free right turn lane, two EB right turn lanes and one EB through lane, changes to the SB approach to one left & through lane, the removal of parking on the west side of Main Street south of the intersection and the adjustment of the signal phasing to provide a custom overlap phase are required.
Start Date

Completion Date Completion Schedule: 01 JUL 2018 30 JUN 2019

Estimated Annual Costs < Savings >: Date Costs < Savings > Will Occur:								
PROJECT COSTS	Prior Years	17-18	18-19	19-20	20-21	21-22	22-23	TOTAL
External Services								
Internal Services								
Construction/Acquistion 1. Improvements 2. Land			669,000 21,700					669,000 21,700
Other Project Costs								
TOTAL COST			690,700					690,700
PROJECT FUNDING		1= 10	10.10	10.00		21.22		
PROJECT FOINDING	Prior Years	17-18	18-19	19-20	20-21	21-22	22-23	TOTAL
 Const Asst Fund-Developers Const Asst Fund-State 			21,700 669,000					21,700 669,000
TOTAL FUNDING			690,700					690,700

Project: T/S Abbott St. & John St.

Department: Traffic Signals Division

Project Number: 9952

Estimated Annual Operating Budget Cost/Savings

Project Description and Location:

Tynan Village mitigation measures from traffic analysis.

Fiscal Impact:

Mitigation #11-Abbott Street/John Street Intersection #6-the modification of the lane configuration at this intersection to provide two WB left turn lanes, two through lanes and one right turn lane, provide two EB left turn lanes, two through lanes and one right turn lane lane, provide two NB left turn lanes, three through lanes and one right turn lane (free right turn), and EB Right Turn Overlap(RTO) signal modification would be required.

Personnel Equipment/Supplie	s Maintenance	Other						
Estimated Annual Costs <savings>: Date Costs <savings> Will Occur:</savings></savings>								
PROJECT COSTS	Prior Years	17-18	18-19	19-20	20-21	21-22	22-23	TOTAL
External Services								
Internal Services								
Construction/Acquistion 1. Improvements 2. Land			416,300 39,700					416,300 39,700
Other Project Costs								
TOTAL COST			456,000					456,000
PROJECT FUNDING	Prior Years	17-18	18-19	19-20	20-21	21-22	22-23	TOTAL
Const Asst Fund-Developers Const Asst Fund-State			39,700 416,300					39,700 416,300
TOTAL FUNDING			456,000					456,000

Project: T/S Front St. & John St.

Department: Traffic Signals Division

Project Number: 9953

Project Description and Location:

Front Street/John Street Intersection #5-This intersection is in close proximity to the Abbott Street/John Street intersection and it should be signalized; it will have to be linked and synchronized. As an alternative to signalization, the conversion of this intersection to a right-in, right out intersection could be futher investigated. That could have re-routing implications that could affect the Abbott Street/John Street intersection.

Estimated Annual Operating Budget Cost/Savings				Fiscal Impact: Tynan Village mitigation measures from traffic analysis.						
Personnel Equipment/Supplies	Maintenance	Other	I I yman vii							
Estimated Annual Costs <savings>: Date Costs <savings> Will Occur:</savings></savings>										
PROJECT COSTS	Prior Years	17-18	18-19	19-20	20-21	21-22	22-23	TOTAL		

PROJECT COSTS	Prior Years	17-18	18-19	19-20	20-21	21-22	22-23	TOTAL
External Services								
Internal Services								
1. Regular Pay			50,000					50,000
Construction/Acquistion								
1. Improvements			400,000					400,000
Other Project Costs								
TOTAL COOT								
TOTAL COST			450,000					450,000

PROJECT FUNDING	Prior Years	17-18	18-19	19-20	20-21	21-22	22-23	TOTAL
Const Asst Fund-Developers Const Asst Fund-State			15,530 434,470					15,530 434,470
TOTAL FUNDING			450,000					450,000

Project: T/S Front St. & Alisal St.

Department: Traffic Signals Division

Project Number: 9954

Project Description and Location:

Mitigation #9-Front Street/Alisal Street Interesection #3-Adding a second SB left turn lane, adding a right turn lane on the WB approach to have one left, two through and one right turn lane and implementing a RTO phase for SB and WB approaches are required.

Estimated Annual Operating Budget Cost/Savings	Fiscal Impact: Tynan Village mitigation measures from traffic analysis.
Personnel Equipment/Supplies Maintenance Othe	Tyrian Village mitigation measures from traine analysis.
Estimated Annual Costs < Savings>: Date Costs < Savings> Will Occur:	

PROJECT COSTS	Prior Years	17-18	18-19	19-20	20-21	21-22	22-23	TOTAL
External Services								
Internal Services								
1. Regular Pay			10,000					10,000
Construction/Acquistion								
1. Improvements			255,000					255,000
Other Project Costs								
TOTAL COST			265,000					265,000

PROJECT FUNDING	Prior Years	17-18	18-19	19-20	20-21	21-22	22-23	TOTAL
Const Asst Fund-Developers Const Asst Fund-State			8,000 257,000					8,000 257,000
TOTAL FUNDING			265,000					265,000

Project: T/S US 101 SB Ramp at Market

Department: Traffic Signals Division

Project Number: 9955

Project Description and Location:

Mitigation #4-Highway 101 SB Off Ramp/Market Street Intersection #7-signalization of this intersection would be required. Caltrans/MUTCD peak hour signal warrants are met at this intersection.

Estimated Annual Operating Budget Cost/Savings	Fiscal Impact: Tynan Village mitigation measures from traffic analysis.
Personnel Equipment/Supplies Maintenance 0	
Estimated Annual Costs <savings>: Date Costs <savings> Will Occur:</savings></savings>	

PROJECT COSTS	Prior Years	17-18	18-19	19-20	20-21	21-22	22-23	TOTAL
External Services 1. Engineering Services			40,000					40,000
Internal Services 1. Regular Pay 2. Computer Aided Design			30,000 5,000					30,000 5,000
Construction/Acquistion 1. Improvements			310,200					310,200
Other Project Costs 1. Contingencies 2. Administrative Overhead			40,000 10,000					40,000 10,000
TOTAL COST			435,200					435,200

PROJECT FUNDING	Prior Years	17-18	18-19	19-20	20-21	21-22	22-23	TOTAL
Const Asst Fund-Developers Gas Tax Fund			10,200 425,000					10,200 425,000
TOTAL FUNDING			435,200					435,200

Project: T/S US 101 NB Ramp at Kern St.

Department: Traffic Signals Division

Project Number: 9956

Project Description and Location:

Mitigation#5-Highway 101 NB Off Ramp/Kern/Mobray Intersection#8-signalization of this intersection is required. Caltrans/MUTCD peak hour signal warrants are met at this intersection, but the traffic volumes on the worst approach (WB-Mobray Way) are significantly low.

Estimated Annual Operating Budget Cost/Savings	Fiscal Impact: Tynan Village mitigation measures from traffic analysis.
Personnel Equipment/Supplies Maintenance Other	Tyrian Village mitigation measures from traine analysis.
Estimated Annual Costs < Savings > : Date Costs < Savings > Will Occur:	

PROJECT COSTS	Prior Years	17-18	18-19	19-20	20-21	21-22	22-23	TOTAL
External Services 1. Engineering Services			40,000					40,000
Internal Services 1. Regular Pay 2. Computer Aided Design			30,000 5,000					30,000 5,000
Construction/Acquistion 1. Improvements			307,400					307,400
Other Project Costs 1. Contingencies 2. Administrative Overhead			40,000 10,000					40,000 10,000
TOTAL COST			432,400					432,400

PROJECT FUNDING	Prior Years	17-18	18-19	19-20	20-21	21-22	22-23	TOTAL
Const Asst Fund-Developers Gas Tax Fund			10,100 422,300					10,100 422,300
TOTAL FUNDING			432,400					432,400

Project: T/S US 101 SB Ramp at John St.

Department: Traffic Signals Division

Project Number: 9957

Project Description and Location:

Mitigation#6-Highway 101 SB Ramp/John Street Intersection#9-the signilization of this intersection is required. Caltrans/MUTCD peak hour signal warrants are met at this intersection.

Estimated Annual Operating Budget Cost/Savings		Fiscal Impact: Tynan Village mitigation measures from traffic analysis.
Personnel Equipment/Supplies Maintenance	Other	Tyrian Village mitigation measures from traine analysis.
Estimated Annual Costs < Savings>: Date Costs < Savings> Will Occur:		

PROJECT COSTS	Prior Years	17-18	18-19	19-20	20-21	21-22	22-23	TOTAL
External Services 1. Engineering Services				40,000				40,000
Internal Services 1. Regular Pay 2. Computer Aided Design				30,000 5,000				30,000 5,000
Construction/Acquistion 1. Land 2. Improvements				19,600 300,000				19,600 300,000
Other Project Costs 1. Contingencies 2. Administrative Overhead				40,000 10,000				40,000 10,000
TOTAL COST				444,600				444,600

PROJECT FUNDING	Prior Years	17-18	18-19	19-20	20-21	21-22	22-23	TOTAL
Const Asst Fund-Developers Gas Tax Fund				19,600 425,000				19,600 425,000
TOTAL FUNDING				444,600				444,600

Project: T/S US 101 NB Ramp@John & Wood

Department: Traffic Signals Division

Project Number: 9958

Project Description and Location:

Mitigation#12-Highway 101 NB Ramps/S.Wood/John Street Intersection#10- the signilization of this intersection is required. Caltrans/MUTCD peak hour signal warrants are met at this intersection.

Estimated Annual Operating Budget Cost/Savings	Fiscal Impact: Tynan Village mitigation measures from traffic analysis.
Personnel Equipment/Supplies Maintenance Ot	
Estimated Annual Costs < Savings>: Date Costs < Savings> Will Occur:	

PROJECT COSTS	Prior Years	17-18	18-19	19-20	20-21	21-22	22-23	TOTAL
External Services 1. Engineering Services				40,000				40,000
Internal Services 1. Regular Pay 2. Computer Aided Design				30,000 5,000				30,000 5,000
Construction/Acquistion 1. Improvements				317,400				317,400
Other Project Costs 1. Contingencies 2. Administrative Overhead				40,000 10,000				40,000 10,000
TOTAL COST				442,400				442,400

PROJECT FUNDING	Prior Years	17-18	18-19	19-20	20-21	21-22	22-23	TOTAL
Const Asst Fund-Developers Gas Tax Fund				17,400 425,000				17,400 425,000
TOTAL FUNDING				442,400				442,400

